- Running title: HIV, Health-Related Quality of Life, Older People, Uganda
- 2 Title: The Benefits of Care: Treated HIV Infection and Health-Related Quality of Life
- 3 Among Older-Aged People in Uganda

5 Authors:

6

- 7 Lien T. Quach^{a,b,c}; Christine S. Ritchie^{b,d}; Alexander C. Tsai^{e,f,g}; Zahra Reynolds^a; Robert
- 8 Paulh; Janet Seeleyi; Yao Tonga; Susanne Hoeppner a,e; Samson Okellog,k; Noeline
- 9 Nakasujja¹; Brianne Olivieri-Mui^m; Deanna Saylorⁿ; Meredith Greene^o; Stephen Asiimwe
- 10 p,q,r; Mark J. Siedner a,e,g
- 11 Affiliations:

- ^a Medical Practice Evaluation Center, Massachusetts General Hospital, MA, USA.
- b Centre for Aging and Serious Illness, Massachusetts General Hospital, MA, USA.
- ^c Department of Gerontology, University of Massachusetts Boston, MA, USA.
- d Division of Palliative Care and Geriatric Medicine, Massachusetts General Hospital, MA, USA.
- ^e Department of Medicine, Harvard Medical School, Harvard University, MA, USA.
- ^f Department of Psychiatry, Massachusetts General Hospital, MA, USA.
- 19 ^g Faculty of Medicine, Mbarara University of Science and Technology in Mbarara, Uganda.
- ^h **Missouri Institute of Mental Health** University of Missouri St Louis, MO, USA.
- ¹ Department of Global Health and Development, London School of Hygiene and Tropical
- 22 Medicine, London, UK.
- ^k Department of Epidemiology, University of North Carolina, NC, USA.
- ¹Department of Psychiatry, the College of Health Sciences, Makerere University, Uganda.
- ^m Department of Health Sciences, Northeastern University, MA, USA.

- ¹ Department of Neurology, Johns Hopkins University School of Medicine, Baltimore, USA.
- ^o Department of Medicine, University of California, San Francisco, USA.
- ⁹ Global Health Collaborative, Mbarara University of Science and Technology, Mbarara,
- 4 Uganda.
- ⁵ Kabwohe Clinical Research Center (KCRC), Kabwohe, Uganda.
- ⁶ Center for Global Health, Massachusetts General Hospital, MA, USA.

- **8 Corresponding Author:**
- 9 Lien Quach, PhD, MD
- 10 Research Scientist/Gerontologist
- 11 Massachusetts General Hospital Medical Practice Evaluation Center &
- 12 The Center for Aging Research and Serious Illness
- 13 100 Cambridge St, Boston, MA
- 14 Email: lquach@mgh.harvard.edu
- 15 Phone: (617) 726-4686
- 16 Fax: (617) 724-1637

17

1 2	AUTHOR'S NOTE
3 4 5	Acknowledgments:
6	We would like to thank the research participants in Uganda and the study team from Mbarara
7	and Kabwohe in Uganda, and the Medical Practice Evaluation Center in the US for making this
8	work possible.
9 10 11	Funding:
12	This work was supported by the US National Institutes of Health (R01HL141053,
13	R01AG059504, K43TW010715, K24HL166024, and R01MH113494). The findings and
14	conclusions in this report are those of the authors and do not necessarily represent the official
15	views of the US National Institutes of Health.
16	
17	Declaration of Conflicting Interests
18	ACT reports receiving a financial honorarium from Elsevier, Inc. for his work as Co-Editor in
19	Chief of the Elsevier-owned journal SSM-Mental Health. The other Authors declare no conflicts
20	of interest.
21	
22	Data availability statement. The data that support the findings of this study are available from
23	the corresponding author, LQ, upon reasonable request.
24	

2	Objectives: To explore how HIV care affects health-related quality of life (HRQoL) among
3	older people in Uganda.
4	Methods: We enrolled older-aged (≥49 years) people with HIV receiving HIV care and
5	treatment, along with age- and sex-similar people without HIV. We measured health-related
6	quality of life using the EQ-5D-3L scale.
7	Results: People with HIV (n=298) and people without HIV (n=302) were similar in median age
8	(58.4 vs. 58.5 years), gender, and number of co-morbidities. People with HIV had higher self-
9	reported health status (b=7.0; 95% Confidence Interval [CI], 4.2-9.7), higher EQ-5D utility index
10	(b=0.05; 95% CI, 0.02-0.07), and were more likely to report no problems with self-care (adjusted
11	odds Ratio [AOR], 2.0; 95% CI, 1.2-3.3) or pain/discomfort (AOR=1.8, 95% CI, 1.3-2.8).
12	Relationships between HIV serostatus and health-related quality of life differed by gender, but
13	not age.
14	Conclusions: Older people with HIV receiving care and treatment reported higher health-
15	related quality of life than people without HIV in Uganda. Access to primary care through HIV
16	programs and/or social network mobilization may explain this difference, but further research is
17	needed to elucidate the mechanisms.
18 19 20 21	
22 23	

Abstract

Introduction

3 4 5

6

7

8

9

10

11

12

13

14

15

16

17

18

19

20

21

22

23

24

25

1 2

> There are over 37 million people with HIV (PWH) as of 2020 (WHO, 2020), with 70% of them residing in sub-Saharan Africa (UNAIDS, 2016; WHO, 2020). Due to successful antiretroviral therapy (ART) distribution programs, the life expectancy of PWH has increased significantly in the region, and there has been a sizeable increase in the population of PWH over 50 years of age (Palella et al., 1998) Bhatia et al., 2012; Siedner, 2019). Data, mostly from the global north, indicate that PWH are more prone to aging-related co-morbidities at younger ages compared to people without HIV (PWOH) (Bhatia et al., 2012; (Gabuzda et al., 2020). Consequently, HIV infection has historically been associated with reductions in health-related quality of life (HRQoL) (Hays et al., 2000; Miners et al., 2014). Although many of these HRQoL metrics substantially improve after ART initiation, HRQoL among treated PWH remains reduced compared to HIV-negative populations of similar age (Briongos-Figuero et al., 2011). Less is known about the extent to which HIV infection and access to treatment influence HRQoL among older-age adults in Sub-Saharan Africa (SSA). Importantly, the epidemiology of comorbidity and the massive investments in HIV care programs may differentially affect HRQoL. For example, in some resource-limited settings, the scale-up of ART is accompanied by additional interventions such as peer support, vocational training, job referrals, clean water, food security, micro-finance training, and access to general health care (Small et al., 2019). So, whereas HIV has historically been associated with lower HRQoL, many of these HIV-related interventions can be expected to counteract or even ameliorate differences that have been historically observed among PWH in the global north.

- 1 Understanding the relationship between HIV infection and HRQoL will be valuable for
- 2 designing the next generation of healthcare programs in the region. To do so, we analyzed
- 3 data from a cohort of older adults in Uganda to understand the association between treated
- 4 HIV infection and HRQoL. We aimed to estimate the association between treated HIV and
- 5 HRQoL among older people in Uganda. We hypothesized that PWH on ART have a similar
- 6 HRQoL to PWOH due to benefits they receive through their access to clinical care. As a
- 7 secondary aim, we investigated how demographic factors, such as gender and age, modify the
- 8 relationship between HIV treatment and HRQoL in Uganda.

10 Methods

9

11

12 Study population and data collection

- Data were collected from 10/2020-10/2021 as part of the Quality of Life and Ageing with HIV in
- 14 Rural Uganda Study, a cohort study designed to identify determinants of well-being and
- interventions to improve quality of life for older PWH in Uganda. Eligible people with HIV
- 16 (PWH) were selected from a prior longitudinal cohort study (Siedner et al., 2021) and were
- 17 recruited directly from HIV clinics at the Mbarara Regional Referral Hospital and
- 18 Kabwohe Clinical Research Centre. We included HIV positive adults aged 49 years or
- older who had been taking ART for a minimum of 3 years. After each round of
- 20 recruitment, we used population census data to select age- and sex-similar people without
- 21 HIV from an ongoing population cohort (Takada et al., 2019) within the clinic catchment
- area (the participants of which were recruited from their homes). Although the study was
- initially planned to be conducted in person, during the first year of the COVID-19 epidemic
- 24 we transitioned to remote, phone-based interviews. Six hundred participants were enrolled:

- 298 PWH from the parent study (Siedner et al., 2021) and 302 confirmed HIV-negative
- 2 participants from the population cohort. Of those approached for participation in this
- 3 study, 100% agreed to participate. All research assistants received training in the ethical
- 4 conduct of human subjects research. As with study interviews, informed consent
- 5 **procedures were conducted by phone** (Reenen et al., 2018).

- 7 Measures
- 8 The study questionnaire included questions on sociodemographics, self-reported history of
- 9 comorbidities including diabetes, high blood pressure, **heart attack** or heart failure, kidney
- 10 problems, stroke, cancer, COPD, asthma, pneumonia, high cholesterol, and tuberculosis, and
- 11 HRQoL. HIV serostatus was the independent variable measured based on verbal confirmation
- and the test results from the prior study data.

- 14 The primary outcomes of interest were HRQoL defined in three ways: 1) The European
- 15 Quality of Life Vertical Visual Analog Scale (EQ-VAS), wherein respondents rated their
- overall health on the day of the interview on a scale of a 0–100 (with 0 indicating worst
- health and 100 indicating best health) (Feng et al., 2014); Karimi & Brazier, 2016). The EQ-
- 18 5D-3L survey EuroQol Office, 2019) rated participant health status across five dimensions:
- mobility, self-care, usual activities, pain/discomfort, and anxiety/depression. Each dimension has
- 20 three levels: no problems, some problems, and extreme problems. The scale has been used
- 21 extensively to assess HRQoL including in sub-Saharan Africa and among populations of PWH
- 22 (Herdman et al., 2011). 2) The EQ-5D Index (health utility) was a continuous variable derived
- 23 from the EQ-5D-3L sub-scale ratings across five dimensions (mobility, self-care, usual activities,

- pain/discomfort, and anxiety/depression) using time-tradeoff valuations from a prior study in
- 2 Zimbabwe (Jelsma et al., 2003). The EQ-5D index scores are utilities derived from the
- 3 respondents' profile across 5 dimensions. The EQ-5D index ranges from 0 to 1 (with 0
- 4 denoting death and 1 denoting complete health). Negative values of the EQ-5D index
- 5 **indicate quality of life is worse than death.** 3) The EQ-5D-3L Sub-Scale (including Mobility,
- 6 Self-care, Usual Activities, Pain/Discomfort, Anxiety/Depression) with a report of some
- 7 problems or extreme problems in each of the five sub-scale domains was used to create binary
- 8 variables for each domain (no problem was coded as 1 vs. some or extreme problems were coded
- 9 as 0).

- 11 Statistical Analyses
- We first conducted descriptive analyses of the sample by HIV serostatus using chi-square for the
- categorical variables and analysis of variance for the continuous variables. To estimate the
- association between HIV serostatus and HRQoL, we fit linear regression models (for the VAS
- scale and health valuation or utility score) and logistic regression models (for the five sub-scales
- of EQ-5D), both with and without the other covariates (age, sex, education, marital status,
- alcohol consumption, and the number of comorbidities). For the sub-scale analyses of the EQ-
- 18 5D, each domain was dichotomized as no problems versus some or significant problems, because
- of the small sample size in the significant problems sub-groups across most of the sub-scales.
- 20 Specifically, fewer than 5 participants in the HIV serostatus sub-groups reported having extreme
- 21 problems for mobility, usual care, usual activities, and anxiety/depression. Finally, after finding
- 22 differences in HRQoL by HIV serostatus, we conducted a post-hoc analysis to assess for effect
- 23 modification by gender or age (a continuous or binary variable with the cutoff point as 58 years

- old as the median of the distribution) on the association between HIV and HRQoL. All analyses
- were conducted with SAS version 9.4 (SAS, 2013).

- 4 Ethical Considerations
- 5 The study was approved by the ethics committees at Mbarara University of Science and
- 6 Technology and Mass General Brigham. We also obtained clearance to conduct the study from
- 7 the Uganda National Council of Science and Technology. All participants gave verbal consent.
- 8 Written consent was waived by the review committees due to the COVID-19 epidemic and the
- 9 infeasibility of obtaining written consent during remote data collection.

10

11 Results

12 13

- 14 Six hundred participants were enrolled, selected from the 298 PWH, and 302 confirmed
- 15 **HIV-negative participants.** PWH and PWOH were similar in terms of age, sex, and educational
- attainment (Table 1). However, PWH were less likely to be married or cohabitating (54% vs.
- 17 80%, p<0.001). The total number of comorbidities between PWH and PWOH was similar (mean
- 18 0.5 vs. 0.5, p=0.71); although PWH had a lower prevalence of high blood pressure (16.8% vs.
- 19 25.8%, p=0.01), a lower prevalence of high cholesterol (4.4% vs. 8.9%, p=0.03 respectively),
- and a higher prevalence of prior TB compared to the PWOH group (10.4% vs. 0.3%, p<.0001).
- 21 [Table 1 here]

- 23 Compared with PWOH, PWH had a higher unadjusted mean HRQoL as measured by the VAS-
- Self Reported Health Status [mean score (SD): 74 (16) vs. 67 (17), p<0.0001; Figure 1a] and by
- 25 EQ 5D Index (utility score) [mean score (SD): 0.82(0.15) vs. 0.78(0.17), p<0.001; Figure 1c].

- 1 These differences persisted in multivariable models adjusted for potential confounders (Table 2).
- 2 In addition, we also added a supplementary table (Supplementary Tables 2a and 2b) with
- 3 the ranges of both the EQ-VAS and the EQ-5D utility index for a normative US population
- 4 compared to our study population overall and by age group Sullivan & Ghushchyan, 2006).
- 5 PWH were more likely to report not experiencing problems with the self-care and pain and
- 6 discomfort dimensions of the sub-scale of EQ-5D compared to PWOH (OR=1.96, 95% CI=1.15-
- 7 3.32; OR=1.83, 95% CI=1.3-2.57 respectively) after adjustment for confounders (Table 2).

8 [Table 2 here]

9

- Despite a lack of difference in the number of comorbidities between men and women
- 11 (Supplementary Table 1), we found that the relationship between HIV serostatus and HRQoL
- differed by gender (Table 2, Figures 1b and 1d). Among women, PWH had higher utility scores
- and higher EQ-VAS compared to PWOH. Among men, PWH reported better overall EQ-VAS,
- but similar utility scores compared to PWOH (Table 2). In models including interaction terms,
- the difference by HIV serostatus and gender was significant for utility scores, but not for overall
- 16 HRQoL (Supplementary Table 3). For the EQ-5D sub-scales, HIV status was associated with
- better self-care among women but not men. HIV status was associated with not having problems
- with pain/discomfort or having problems with anxiety/depression domains among men but not
- women after adjusting for the covariates (Table 2, Figure 2). We found no effect modification in
- 20 the relationship between HIV and HRQoL by age (Supplementary Table 3).

21 [Figures 1a, 1b, 1c, 1d here]

22

Discussion

1

In this cross-sectional study of older-age people in rural Uganda, we found that PWH reported 2 better HRQoL than age- and sex-similar PWOH recruited from a population-based sample. This 3 difference was observed in multiple domains, including overall self-reported health, the EQ-5D 4 Utility Index, and the sub-scale dimensions of self-care and pain. While further data are needed 5 to understand the mechanisms underlying these differences, we hypothesize that this finding may 6 7 be due to improved access to services and resources provided through HIV treatment programs such as those available through the U.S. President's Emergency Plan for AIDS Relief (PEPFAR) 8 (Hutchins, 2022). 9 10 The results of our study contrast with data from the global north, which have generally shown 11 12 that older PWH report lower HRQoL than PWOH (Hays et al., 2000; Bing et al., 2000; Miners et 13 al., 2014; Langebeek et al., 2017; Millar et al., 2017). For instance, a cross-sectional survey in the United Kingdom comparing PWH vs. a random sample of private households in the general 14 population found lower HRQoL utility scores among PWH, as well as for all five sub-scale 15 domains of the EQ-5D (Miners et al., 2014). Similarly, in a national probability sample in the 16 United States (Bing et al., 2000) and a cohort study from an outpatient clinic in the Netherlands 17 18 (Langebeek et al., 2017), PWH reported lower HRQoL in physical and mental health than 19 PWOH. The mean values of HRQoL, measured by both the EQ-VAS and the EQ-5D 20 Utility Index, are slightly lower among the participants in our study compared with US population norms(Janssen & Szende, 2014). For example, we found the mean EQ-VAS 21 score was 75.3 among 55-64 year old PWH and 68.5 among PWOH in our cohort. In 22 contrast, the mean EQ-VAS was 76.9 in an age-similar segment of the US population 23

- 1 (Janssen & Szende, 2014) (**Supplemental Table 2a and 2b**). The authors hypothesized that the
- 2 observed differences by HIV serostatus were attributable to higher employment rates, higher
- 3 educational attainment, and a lower number of comorbidities among HIV uninfected individuals.
- 4 Compared to the participants in our study, the participants in those studies had similar
- 5 demographic profiles. However, in the Netherlands study the study population was slightly
- 6 younger and was predominantly male.

- 8 In contrast to this earlier body of work, data like ours from sub-Saharan Africa are emerging and
- 9 suggest that PWH in sub-Saharan Africa have higher HRQoL than PWOH (Thomas et al., 2017;
- Martin et al., 2014; Nyirenda et al., 2012). A large population-based study of a younger study
- population (18-44 years of age) in Zambia found that the expansion of ART distribution
- programs reduced the difference in HRQoL between people with and without HIV (Thomas et
- al., 2017). Another study conducted in central Uganda also reported that PWH on ART had a
- higher QoL in terms of physical, psychological, and environmental domains than PWOH as
- measured by the World Health Organization Quality of Life. However, they did not see a
- difference in QoL in terms of the social domain (Martin et al., 2014). Similarly, a study in South
- Africa among people ranging from 30-94 years also found that PWH on ART had better
- 18 functional ability, QoL, and overall health status compared with PWOH (Nyirenda et al., 2012).

- 20 The causes of improved HRQoL among PWH in the region are not well understood. Secondary
- benefits of the HIV care programs might be partially responsible. The PEPFAR program or other
- 22 HIV implementation programs is often accompanied by additional interventions such as peer
- support, vocational training, clean water, and access to general health care. We hypothesize that

- the unique access to primary care supported by such programs and the resiliency and social
- 2 support networks that are likely needed for ongoing chronic care maintenance in such settings –
- 3 may also be a key contributing factor. This hypothesis is supported by data suggesting improved
- 4 primary health care delivery for PWH in the region, as evidenced by similar or improved
- 5 cardiometabolic disease indicators in many settings, which was observed in our study, with a
- 6 lower proportion of high blood pressure and high cholesterol (Gaziano et al., 2017; Manne-
- 7 Goehler et al., 2017; Niwaha et al., 2021).

11

12

13

14

15

16

17

18

19

20

21

22

9 Our study found that the association between HIV status and HRQoL was modified by gender.

Specifically, the increased HRQoL seen among PWH in terms of health utility, was more evident

in women than men. A similar trend was seen with overall self-reported health, although this was

not statistically significant. The unequal benefit of HIV care programs on well-being in the

region is well known, with men being less likely to access HIV care and remain in care than with

women, resulting in a widening mortality gap between the sexes (Marshall & Cahill, 2021; Bor

et al., 2015; Tsai & Siedner, 2015; Nardell et al., 2022). These differences have resulted in

different life expectancy gains by gender among PWH in the region (Nsanzimana et al.,

2015; Johnson et al., 2013; Mills et al., 2011). Men with HIV infection were also more likely to

report having problems with anxiety and depression compared to men without HIV

infection. Notably, we did not find similar differences in anxiety among women. Our data

did not enable us to identify the reasons for this difference, so this finding suggests a need

for more research to better understand sex differences in mental health among people with

HIV. Given the complex interactions between stigma and norms of masculinity, men with

23 HIV may be more reluctant to seek social support for their mental health problems

- 1 (Makusha et al., 2020; Fleming et al., 2016; Quinn et al., 2019), making this a particularly
- 2 difficult public health problem to address. In contrast to the sex differences in anxiety, we
- 3 did not find an interaction between HIV and age on HRQOL: both relatively older and
- 4 younger PWH in our cohort had higher HR-QOL than age-similar PWOH.

- 6 The findings of the study should be interpreted with limitations in mind. First, we analyzed
- 7 cross-sectional data from the first year of a longitudinal study, so it is not possible to draw causal
- 8 inferences about relationships between HIV status and HRQoL. Second, our outcomes of interest
- 9 were measured by self-report. In order for the usual biases (e.g., recall bias, social desirability
- bias) to affect our findings, they would need to be differentiated by HIV serostatus. Third, our
- findings are also limited to PWH on ART, so they are not representative of those out of care.
- Given the study design, our study findings are generally applicable to people living with
- 13 HIV on treatment in Uganda, and comparable HIV-uninfected, population-based controls.
- 14 A particular strength of our study was the recruitment of age- and sex-similar people
- without HIV from the community (rather than from health centers).

16

17

Conclusions

- 18 Older PWH on ART in rural Uganda reported higher overall HRQoL and improved self-care and
- 19 pain or discomfort than PWOH. We also found that this association appears to be driven
- 20 primarily by women with HIV. Men with HIV seems to have lower HRQoL in the
- 21 anxiety/depression EQ-5D subdomain. Further work is needed to understand the mechanisms of
- 22 enhanced HRQoL among PWH and to consider approaches to improve overall wellbeing and

- 1 healthcare delivery optimization for both female and male in similar rural, resource-limited
- 2 settings.

Table 1: Study Population Characteristics by People without HIV (PWOH) vs. People with HIV
 (PWH)

	Total	PWOH	PWH	<i>P</i> -value
	Cohort (n=600)	(n=302)	(n=298)	
Demographics characteristics	(11-000)	(n=302)	(11-270)	
Mean age (mean, SD)	58.4(6.6)	58.5 (6.9)	58.4 (6.4)	0.86
Female (n, %)	295 (49.2)	148 (49.0)	147 (49.3)	0.94
Living with spouse/partner (n, %)	405 (67.5)	242 (80.1)	163 (54.7)	<.0001
Educational Attainment (n, %)				
Primary or less (No school, or P1-P7)	443 (73.8)	226 (74.8)	217 (72.8)	0.93
Secondary (S1-S6)	95 (15.8)	47 (15.6)	48 (16.1)	
Post-secondary	62 (10.3)	29 (9.6)	33 (11.1)	
Lifestyle characteristics				
Alcohol consumption (n, %)	143 (23.8)	82 (27.2)	61 (20.5)	0.05
Self-reported medical history (n, %)				
Diabetes	36 (6.0)	17 (5.6)	19 (6.4)	0.7
High Blood Pressure	128 (21.3)	78 (25.8)	50 (16.8)	0.01
Heart attack or heart failure	9 (1.5)	4 (1.3)	5 (1.7)	0.72
Kidney problems	7 (1.2)	2 (0.7)	5 (1.7)	0.25
Stroke	3 (0.5)	0 (0.0)	3 (1)	0.08
Cancer	2 (0.3)	0 (0.0)	2 (0.7)	0.15
COPD	2 (0.3)	2 (0.7)	0 (0.0)	0.16
Asthma	5 (0.8)	1 (0.3)	4 (1.3)	0.17
Pneumonia	31 (5.2)	13 (4.3)	18 (6.1)	0.33
High cholesterol	40 (6.7)	27 (8.9)	13 (4.4)	0.03
Tuberculosis	32 (5.3)	1 (0.3)	31 (10.4)	<.0001
Mean total comorbidities (0-11)	0.5 (0.8)	0.5 (0.8)	0.5 (0.8)	0.71

Notes: PWH: People with HIV
 PWOH: People without HIV
 P1-P7: Primary school from grade 1-7
 S1-S6: Secondary school from grade 1-6
 SD: Standard Deviation
 COPD: Chronic obstructive pulmonary disease

1 Table 2: Association between HIV Status and Health-Related Quality (HRQoL) by Gender

-	Overa	ll sample	 	Men			Women		
	b	959	6 CI	b	95	% CI	b	95	% CI
Overall self-reported health									
EQ-VAS (100-point									
visual analogue	6.98^{Ω}	4.22	9.73	5.03 ^Ω	1.49	8.58	9.23 ^Ω	4.89	13.57
scale)									
EQ-5D-3L Health									
<u>Valuation</u>									
EQ 5D Index	0.05^{Ω}	0.02	0.07	0.02	-0.02	0.05	0.10 ^Ω	0.06	0.14
EQ-5D-3L Sub-									
<u>Scale</u>									
	aOR	95%	6 CI	aOR	95%	6 CI	aOR	959	% CI
Mobility	1.26	0.88	1.79	0.85	0.49	1.48	1.83^{Ω}	1.07	3.13
Self-care	1.96^{Ω}	1.15	3.32	0.86	0.34	2.19	3.84^{Ω}	1.8	8.16
Usual Activities	1.29	0.91	1.83	1.92^{Ω}	1.13	3.28	1.03	0.6	1.77
Pain/Discomfort	1.83^{Ω}	1.3	2.57	2.05^{Ω}	1.26	3.34	1.74	0.99	3.07
Anxiety/Depression	0.8	0.58	1.11	0.57^{Ω}	0.35	0.93	1.6	0.94	2.7

3 <u>Notes:</u>

2

5

6

7

4 b: linear regression coefficient adjusted for age, education, marital status, alcohol consumption and the

number co-morbidities

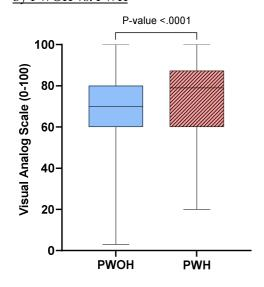
aOR: Odds ratios from logistic regressions adjusted for age, education, marital status, alcohol

consumption and the number co-morbidities

8 $^{\Omega}$ *P-value:* < 0.05

Figure 1: Self-Reported Health Status (EQ-VAS) and EQ-5D Utility Score between people without HIV (PWOH) vs. with people with HIV (PWH)

Figure 1a: Self-Reported Health Status by PWOH vs. PWH



<u>Figure 1b: Self-Reported Health Status by Gender and</u> PWOH vs. PWH

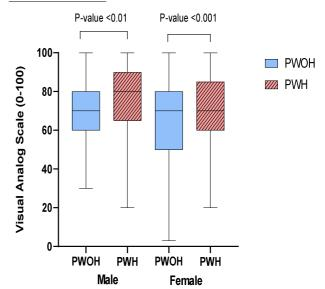
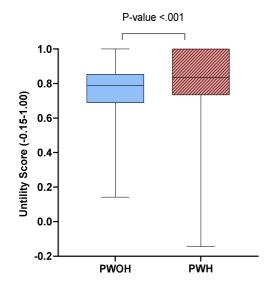
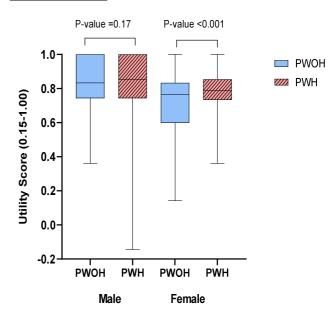


Figure 1c: EQ-5D Index Score by PWOH vs. PWH

Figure 1d: EQ-5D Index Score by Gender and PWOH vs. PWH



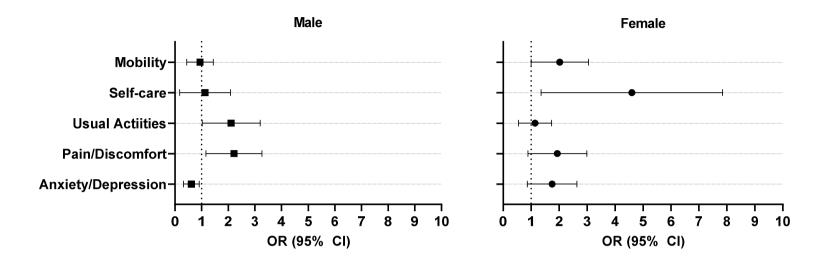


Notes: PWH: People with HIV

PWOH: People without HIV

P-values: represent results of studentized T-test comparing each QoL scale between PWOH vs. PWH Higher scores = better QoL

Figure 2: Association between HIV Status and Health-Related Quality of Life Sub-Scales, Stratified by Gender



Notes: OR: Odds Ratio from logistic regressions with a response of having no problems in each domain as the outcome of interest (i.e. an OR > 1 suggests a greater of odds of not having problems with that sub-scale for PWH vs. PWOH

CI: Confidence Interval

Supplementary Table 1: Study Population Characteristics by Gender

	Overall	Men	Women	<i>P</i> -value
	(N=600)	(N=305)	(N=295)	
Overall mean age, years (SD)	58.4 (6.6)	59.1 (7.2)	57.8 (5.9)	0.01
Living with spouse/partner, N (%)	405 (67.5)	275 (90.2)	130 (44.1)	<.0001
Educational attainment, N (%)				
Primary or less (No school or P1-P7)	355 (69.3)	197 (64.6)	246 (83.4)	<.0001
Secondary (S1-S6)	95 (18.6)	54 (17.7)	41 (13.9)	
Post-secondary	62 (12.1)	54 (17.7)	8 (2.7)	
Lifestyle characteristics				
Alcohol consumption, N (%)	143 (23.8)	116 (38.0)	27 (9.2)	<.0001
Self-reported medical history, N (%)				
Diabetes (self-reported medical	26 (6 0)			
history)	36 (6.0)	16 (5.2)	20 (6.8)	0.43
High blood pressure	128 (21.3)	56 (18.4)	72 (24.4)	0.07
Heart attack or heart failure	9 (1.5)	3 (1.0)	6 (2.0)	0.29
Kidney problems	7 (1.2)	4 (1.3)	3 (1)	0.74
Stroke	3 (0.5)	0 (0.0)	3 (1.0)	0.08
Cancer	2 (0.3)	2 (0.7)	0 (0)	0.16
COPD	2 (0.3)	1 (0.3)	1 (0.3)	0.98
Asthma	5 (0.8)	2 (0.7)	3 (1)	0.63
Pneumonia	31 (5.2)	11 (3.6)	20 (6.8)	0.08
High cholesterol	40 (6.7)	22 (7.2)	18 (6.1)	0.59
Tuberculosis	32 (5.3)	21 (6.9)	11 (3.7)	0.09

Number of comorbidities (0-11) 0.5 (0.8) 0.5 (0.7) 0.5 (0.9) 0.21

Notes: PWH: People with HIV

PWOH: People without HIV

P1-P7: Primary school from grade 1-7

S1-S6: Secondary school from grade 1-6

SD: Standard deviation

COPD: Chronic obstructive pulmonary disease

1 Supplementary table 2a: Mean EQ-VAS stratified by HIV serostatus and by age group,

2 compared with the US population

	Mean, US	N	Mean	Mean,	Mean,
	population (Janssen			HIV-	HIV+
	& Szende, 2014)				
Overall	80.00	598	71.18	67.99	74.41
45–54	79.20	183	72.73	70.48	75.1
55-64	76.90	321	71.94	68.48	75.34
65–74	75.10	77	65.88	62.08	69.79
75+	68.50	17	64.12	58.89	70.00

4 Supplementary table 2b: Mean EQ-Index stratified by HIV serostatus and by age group,

5 compared with the US population

	Mean, US population	N	Mean	Mean,	Mean,
	(Janssen & Szende,			HIV-	HIV+
	2014)				
Overall	0.87	599	0.8	0.78	0.82
45–54	0.86	183	0.82	0.81	0.83
55-64	0.83	322	0.81	0.78	0.83
65–74	0.82	77	0.75	0.72	0.78
75+	0.76	17	0.79	0.76	0.84

3

Supplementary Table 3: Interaction Model between HIV and Gender or Age (0<58 vs. 58 or

Older) and HRQoL (VAS or EQ-5D-3L Health Valuation)

Variable	Overall Self-Reported Health		EQ	EQ-5D-3L Index Index				
	b	95%	CI	b	95%	CI		
Interaction Model b	Interaction Model between HIV and Gender							
HIV	5.43	1.73	9.13	0.02	-0.01	0.06		
Female	-5.63	-9.73	-1.54	-0.09	-0.13	-0.06		
Female*HIV	3.32	-1.98	8.63	0.06	0.02	0.11		
Interaction Model b	etween HI\	/ and Age	· -					
HIV	7.86	4.10	11.63	0.06	0.02	0.09		
Age 58 or older	-1.60	-5.37	2.18	-0.04	-0.07	0.00		
Age 58 or older*HIV	-0.44	-5.78	4.90	0.01	-0.04	0.06		

<u>Notes:</u> b: Linear regression coefficient adjusted for age, education, marital status, alcohol consumption and the number co-morbidities

1 Supplementary Table 4: Interaction Logistic Models between HIV and Gender on EQ-5D Sub-

2 Scale

3

4

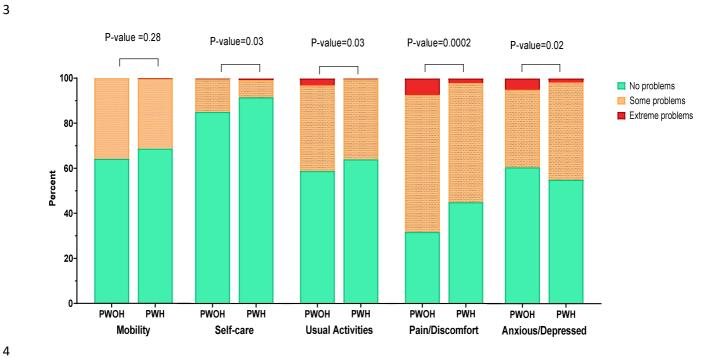
	<u>Mobility</u>	Self-care	<u>Usual Activities</u>	Pain/Discomfort	Anxiety/Depression
Variable	aOR (95%CI)	aOR (95%CI)	aOR (95%CI)	aOR (95%CI)	aOR (95%CI)
Logistic models	with interaction	between HIV and	Gender on EQ-5D	Sub-Scale	
HIV	0.91 (0.53, 1.56)	0.9 (0.37, 2.19)	2.05 (1.21, 3.46)	2.2 (1.37, 3.55)	0.61 (0.38, 0.99)
Female	0.3 (0.17, 0.53)	0.23 (0.1, 0.54)	0.82 (0.48, 1.42)	0.7 (0.41, 1.22)	0.6 (0.36, 1.02)
Female*HIV	1.83 (0.88, 3.81)	4.18 (1.34, 13.02)	0.46 (0.22, 0.95)	0.7 (0.35, 1.42)	2.28 (1.16, 4.49)
Logistic models	with interaction be	etween HIV and Ag	ge on EQ-5D Sub-	<u>Scale</u>	
HIV	1.25 (0.73, 2.12)	1.78 (0.77, 4.14)	1.25 (0.74, 2.11)	2.06 (1.27, 3.34)	0.92 (0.57, 1.48)
Age (<58 vs. 58 or older)	0.53 (0.32, 0.88)	0.45 (0.22, 0.89)	0.36 (0.22, 0.6)	0.71 (0.43, 1.18)	1.05 (0.65, 1.69)
Age * HIV	1.05 (0.51, 2.14)	1.45 (0.49, 4.27)	1.26 (0.62, 2.54)	0.85 (0.42, 1.7)	0.97 (0.5, 1.89)

<u>Notes:</u> aOR: Odds ratios from logistic regressions adjusted for age, education, marital status, alcohol

⁶ consumption and the number co-morbidities

1 Supplementary Figure 1: Frequency counts of no, some, or extreme problems in the sub

domains of the EQ-5D-3L by HIV Serostatus



Notes: PWH: People with HIV
PWOH: People without HIV
P-values from Chi-square tests

References

- Bhatia, R., Ryscavage, P., & Taiwo, B. (2012). Accelerated aging and human immunodeficiency virus infection: Emerging challenges of growing older in the era of successful antiretroviral therapy. *Journal of Neurovirology*, *18*(4), 247–255. https://doi.org/10.1007/s13365-011-0073-y
- Bing, E. G., Hays, R. D., Jacobson, L. P., Chen, B., Gange, S. J., Kass, N. E., Chmiel, J. S., & Zucconi, S. L. (2000). Health-related quality of life among people with HIV disease:
 Results from the Multicenter AIDS Cohort Study. *Quality of Life Research: An International Journal of Quality of Life Aspects of Treatment, Care and Rehabilitation*, 9(1), 55–63. https://doi.org/10.1023/a:1008919227665
- Bor, J., Rosen, S., Chimbindi, N., Haber, N., Herbst, K., Mutevedzi, T., Tanser, F., Pillay, D., & Bärnighausen, T. (2015). Mass HIV Treatment and Sex Disparities in Life Expectancy:

 Demographic Surveillance in Rural South Africa. *PLoS Medicine*, *12*(11), e1001905;

 discussion e1001905. https://doi.org/10.1371/journal.pmed.1001905
- Briongos-Figuero, L. S., Bachiller-Luque, P., Palacios-Martín, T., de Luis-Román, D. A., & Eiros-Bouza, J. M. (2011). [Factors associated with antiretroviral treatment and their influence on health related quality of life in HIV infected patients]. *Enfermedades Infecciosas Y Microbiologia Clinica*, 29(1), 9–13. https://doi.org/10.1016/j.eimc.2010.06.006
- Burlew, R., Puckett, A., Bailey, R., Caffrey, M., & Brantley, S. (2014). Assessing the relevance, efficiency, and sustainability of HIV/AIDS in-service training in Nigeria. *Human Resources for Health*, *12*(1), 20. https://doi.org/10.1186/1478-4491-12-20
- Chang, L. W., Nakigozi, G., Billioux, V. G., Gray, R. H., Serwadda, D., Quinn, T. C., Wawer, M. J., Bollinger, R. C., & Reynolds, S. J. (2015). Effectiveness of Peer Support on Care

- Engagement and Preventive Care Intervention Utilization Among Pre-antiretroviral Therapy, HIV-Infected Adults in Rakai, Uganda: A Randomized Trial. *AIDS and Behavior*, *19*(10), 1742–1751. https://doi.org/10.1007/s10461-015-1159-y
- Cornell, M., Johnson, L. F., Wood, R., Tanser, F., Fox, M. P., Prozesky, H., Schomaker, M., Egger, M., Davies, M.-A., Boulle, A., & International Epidemiology Databases to Evaluate AIDS-Southern Africa collaboration. (2017). Twelve-year mortality in adults initiating antiretroviral therapy in South Africa. *Journal of the International AIDS Society*, 20(1), 21902. https://doi.org/10.7448/IAS.20.1.21902
- EuroQol Office. (2019). *EQ-5D-3L* | *Interviewer Administered version*. https://euroqol.org/eq-5d-instruments/eq-5d-3l-available-modes-of-administration/interview-administered-version/
- Feng, Y., Parkin, D., & Devlin, N. J. (2014). Assessing the performance of the EQ-VAS in the NHS PROMs programme. *Quality of Life Research*, *23*, 977–989. https://doi.org/10.1007/s11136-013-0537-z
- Fleming, P. J., Colvin, C., Peacock, D., & Dworkin, S. L. (2016). What role can gender-transformative programming for men play in increasing men's HIV testing and engagement in HIV care and treatment in South Africa? *Culture, Health & Sexuality*, 18(11), 1251–1264. https://doi.org/10.1080/13691058.2016.1183045
- Gabuzda, D., Jamieson, B. D., Collman, R. G., Lederman, M. M., Burdo, T. H., Deeks, S. G.,
 Dittmer, D. P., Fox, H. S., Funderburg, N. T., Pahwa, S. G., Pandrea, I., Wilson, C. C., &
 Hunt, P. W. (2020). Pathogenesis of Aging and Age-related Comorbidities in People with

- HIV: Highlights from the HIV ACTION Workshop. *Pathogens & Immunity*, *5*(1), 143–174. https://doi.org/10.20411/pai.v5i1.365
- Gavina. (n.d.). *The U.S. President's Emergency Plan for AIDS Relief (PEPFAR)*. U.S. Embassy in Uganda. Retrieved July 12, 2022, from https://ug.usembassy.gov/embassy/health-programs/u-s-presidents-emergency-plan-aids-relief-pepfar-2/
- Gaziano, T. A., Abrahams-Gessel, S., Gomez-Olive, F. X., Wade, A., Crowther, N. J., Alam, S., Manne-Goehler, J., Kabudula, C. W., Wagner, R., Rohr, J., Montana, L., Kahn, K., Bärnighausen, T. W., Berkman, L. F., & Tollman, S. (2017). Cardiometabolic risk in a population of older adults with multiple co-morbidities in rural south africa: The HAALSI (Health and Aging in Africa: longitudinal studies of INDEPTH communities) study. *BMC Public Health*, *17*(1), 206. https://doi.org/10.1186/s12889-017-4117-y
- Gross, A. M., Jaeger, P. A., Kreisberg, J. F., Licon, K., Jepsen, K. L., Khosroheidari, M., Morsey, B. M., Swindells, S., Shen, H., Ng, C. T., Flagg, K., Chen, D., Zhang, K., Fox, H. S., & Ideker, T. (2016). Methylome-wide analysis of chronic HIV infection reveals five-year increase in biological age and epigenetic targeting of HLA. *Molecular Cell*, 62(2), 157–168. https://doi.org/10.1016/j.molcel.2016.03.019
- Hays, R. D., Cunningham, W. E., Sherbourne, C. D., Wilson, I. B., Wu, A. W., Cleary, P. D.,
 McCaffrey, D. F., Fleishman, J. A., Crystal, S., Collins, R., Eggan, F., Shapiro, M. F., &
 Bozzette, S. A. (2000). Health-related quality of life in patients with human
 immunodeficiency virus infection in the United States: Results from the HIV Cost and
 Services Utilization Study. *The American Journal of Medicine*, 108(9), 714–722.
 https://doi.org/10.1016/s0002-9343(00)00387-9

- Herdman, M., Gudex, C., Lloyd, A., Janssen, M., Kind, P., Parkin, D., Bonsel, G., & Badia, X.
 (2011). Development and preliminary testing of the new five-level version of EQ-5D
 (EQ-5D-5L). Quality of Life Research: An International Journal of Quality of Life
 Aspects of Treatment, Care and Rehabilitation, 20(10), 1727–1736.
 https://doi.org/10.1007/s11136-011-9903-x
- Hunt, P. W. (2020). Pathogenesis of Aging and Age-related Comorbidities in People with HIV: Highlights from the HIV ACTION Workshop. *Pathogens & Immunity*, *5*(1), 143–174. https://doi.org/10.20411/pai.v5i1.365
- Hutchins, T. (2022, November). The United States President's Emergency Plan for AIDS

 Relief—United States Department of State %. *United States Department of State*.

 https://www.state.gov/pepfar/
- Interviewer Administered (IA) EQ-5D. (n.d.). Retrieved June 23, 2022, from https://euroqol.org/eq-5d-instruments/eq-5d-3l-available-modes-of administration/interview-administered-version/
- Janssen, B., & Szende, A. (2014). Population Norms for the EQ-5D. In A. Szende, B. Janssen, & J. Cabases (Eds.), Self-Reported Population Health: An International Perspective based on EQ-5D. Springer. http://www.ncbi.nlm.nih.gov/books/NBK500364/
- Jelsma, J., Hansen, K., De Weerdt, W., De Cock, P., & Kind, P. (2003). How do Zimbabweans value health states? *Population Health Metrics*, *1*(1), 11. https://doi.org/10.1186/1478-7954-1-11
- Jiang, R., Janssen, M. F. B., & Pickard, A. S. (2021). US population norms for the EQ-5D-5L and comparison of norms from face-to-face and online samples. *Quality of Life Research*, 30(3), 803–816. https://doi.org/10.1007/s11136-020-02650-y

- Johnson, L. F., Mossong, J., Dorrington, R. E., Schomaker, M., Hoffmann, C. J., Keiser, O., Fox, M. P., Wood, R., Prozesky, H., Giddy, J., Garone, D. B., Cornell, M., Egger, M., Boulle, A., & Collaboration, for the I. E. D. to E. A. S. A. (IeDEA-S. (2013). Life Expectancies of South African Adults Starting Antiretroviral Treatment: Collaborative Analysis of Cohort Studies. *PLOS Medicine*, 10(4), e1001418.
 https://doi.org/10.1371/journal.pmed.1001418
- Karimi, M., & Brazier, J. (2016). Health, Health-Related Quality of Life, and Quality of Life: What is the Difference? *PharmacoEconomics*, *34*(7), 645–649. https://doi.org/10.1007/s40273-016-0389-9
- Kasirye, R., & Nakijoba, B. (2020). Vocational skills training; A complimentary strategy in addressing structural factors associated with hiv risk among agyw in rural districts in uganda. 5.
- Langebeek, N., Kooij, K. W., Wit, F. W., Stolte, I. G., Sprangers, M. A. G., Reiss, P., Nieuwkerk, P. T., & AGEhIV Cohort Study Group. (2017). Impact of comorbidity and ageing on health-related quality of life in HIV-positive and HIV-negative individuals.

 AIDS (London, England), 31(10), 1471–1481.

 https://doi.org/10.1097/QAD.0000000000001511
- Makusha, T., van Rooyen, H., & Cornell, M. (2020). Reframing the approach to heterosexual men in the HIV epidemic in sub-Saharan Africa. *Journal of the International AIDS Society*, 23 Suppl 2, e25510. https://doi.org/10.1002/jia2.25510
- Manne-Goehler, J., Montana, L., Gómez-Olivé, F. X., Rohr, J., Harling, G., Wagner, R. G., Wade, A., Kabudula, C. W., Geldsetzer, P., Kahn, K., Tollman, S., Berkman, L. F., Bärnighausen, T. W., & Gaziano, T. A. (2017). The ART Advantage: Health Care

- Utilization for Diabetes and Hypertension in Rural South Africa. *Journal of Acquired Immune Deficiency Syndromes* (1999), 75(5), 561–567. https://doi.org/10.1097/QAI.000000000001445
- Mark, D., Hrapcak, S., Ameyan, W., Lovich, R., Ronan, A., Schmitz, K., & Hatane, L. (2019).
 Peer Support for Adolescents and Young People Living with HIV in sub-Saharan Africa:
 Emerging Insights and a Methodological Agenda. *Current HIV/AIDS Reports*, 16(6),
 467–474. https://doi.org/10.1007/s11904-019-00470-5
- Marshall, A., & Cahill, S. (2021). Barriers and opportunities for the mental health of LGBT older adults and older people living with HIV: A systematic literature review. *Aging & Mental Health*, *0*(0), 1–10. https://doi.org/10.1080/13607863.2021.2003300
- Martin, F., Russell, S., & Seeley, J. (2014). Higher quality of life and lower depression for people on ART in Uganda as compared to a community control group. *PloS One*, *9*(8), e105154. https://doi.org/10.1371/journal.pone.0105154
- Mills, E. J., Bakanda, C., Birungi, J., Chan, K., Ford, N., Cooper, C. L., Nachega, J. B., Dybul,
 M., & Hogg, R. S. (2011). Life expectancy of persons receiving combination
 antiretroviral therapy in low-income countries: A cohort analysis from Uganda. *Annals of Internal Medicine*, 155(4), 209–216. https://doi.org/10.7326/0003-4819-155-4-201108160-00358
- Millar, B. M., Starks, T. J., Gurung, S., & Parsons, J. T. (2017). The Impact of Comorbidities,
 Depression, and Substance Use Problems on Quality of Life Among Older Adults Living
 With HIV. AIDS and Behavior, 21(6), 1684–1690. https://doi.org/10.1007/s10461-016-1613-5

- Miners, A., Sherr, L., Lampe, F. C., & ASTRA (Antiretrovirals, Sexual Transmission and Attitudes) Study. (2014). Health-related quality-of-life of people with HIV in the era of combination antiretroviral treatment: A cross-sectional comparison with the general population. *The Lancet. HIV*, 1(1), e32-40. https://doi.org/10.1016/S2352-3018(14)70018-9
- Nardell, M. F., Adeoti, O., Peters, C., Kakuhikire, B., Govathson-Mandimika, C., Long, L., Pascoe, S., Tsai, A. C., & Katz, I. T. (2022). Men missing from the HIV care continuum in sub-Saharan Africa: A meta-analysis and meta-synthesis. *Journal of the International AIDS Society*, 25(3), e25889. https://doi.org/10.1002/jia2.25889
- Niwaha, A. J., Wosu, A. C., Kayongo, A., Batte, C., Siddharthan, T., Kalyesubula, R., Kirenga,
 B., & Checkley, W. (2021a). Association between Blood Pressure and HIV Status in
 Rural Uganda: Results of Cross-Sectional Analysis. *Global Heart*, 16(1), 12.
 https://doi.org/10.5334/gh.858
- Nsanzimana, S., Remera, E., Kanters, S., Chan, K., Forrest, J. I., Ford, N., Condo, J., Binagwaho, A., & Mills, E. J. (2015). Life expectancy among HIV-positive patients in Rwanda: A retrospective observational cohort study. *The Lancet Global Health*, *3*(3), e169-177. https://doi.org/10.1016/S2214-109X(14)70364-X
- Nyirenda, M., Chatterji, S., Falkingham, J., Mutevedzi, P., Hosegood, V., Evandrou, M., Kowal, P., & Newell, M.-L. (2012). An investigation of factors associated with the health and well-being of HIV-infected or HIV-affected older people in rural South Africa. *BMC Public Health*, 12, 259. https://doi.org/10.1186/1471-2458-12-259
- Palella, F. J., Delaney, K. M., Moorman, A. C., Loveless, M. O., Fuhrer, J., Satten, G. A., Aschman, D. J., & Holmberg, S. D. (1998). Declining morbidity and mortality among

- patients with advanced human immunodeficiency virus infection. HIV Outpatient Study Investigators. *The New England Journal of Medicine*, *338*(13), 853–860.

 https://doi.org/10.1056/NEJM199803263381301 Bhatia, R., Ryscavage, P., & Taiwo, B. (2012). Accelerated aging and human immunodeficiency virus infection: Emerging challenges of growing older in the era of successful antiretroviral therapy. *Journal of Neurovirology*, *18*(4), 247–255. https://doi.org/10.1007/s13365-011-0073-y
- Bing, E. G., Hays, R. D., Jacobson, L. P., Chen, B., Gange, S. J., Kass, N. E., Chmiel, J. S., & Zucconi, S. L. (2000). Health-related quality of life among people with HIV disease:
 Results from the Multicenter AIDS Cohort Study. *Quality of Life Research: An International Journal of Quality of Life Aspects of Treatment, Care and Rehabilitation*, 9(1), 55–63. https://doi.org/10.1023/a:1008919227665
- Briongos-Figuero, L. S., Bachiller-Luque, P., Palacios-Martín, T., de Luis-Román, D. A., & Eiros-Bouza, J. M. (2011). [Factors associated with antiretroviral treatment and their influence on health related quality of life in HIV infected patients]. *Enfermedades Infecciosas Y Microbiologia Clinica*, 29(1), 9–13. https://doi.org/10.1016/j.eimc.2010.06.006
- Chang, L. W., Nakigozi, G., Billioux, V. G., Gray, R. H., Serwadda, D., Quinn, T. C., Wawer, M. J., Bollinger, R. C., & Reynolds, S. J. (2015). Effectiveness of Peer Support on Care Engagement and Preventive Care Intervention Utilization Among Pre-antiretroviral Therapy, HIV-Infected Adults in Rakai, Uganda: A Randomized Trial. AIDS and Behavior, 19(10), 1742–1751. https://doi.org/10.1007/s10461-015-1159-y
- Cornell, M., Johnson, L. F., Wood, R., Tanser, F., Fox, M. P., Prozesky, H., Schomaker, M., Egger, M., Davies, M.-A., Boulle, A., & International Epidemiology Databases to

- Evaluate AIDS-Southern Africa collaboration. (2017). Twelve-year mortality in adults initiating antiretroviral therapy in South Africa. *Journal of the International AIDS Society*, 20(1), 21902. https://doi.org/10.7448/IAS.20.1.21902
- EuroQol Office. (2019). *EQ-5D-3L* | *Interviewer Administered version*. https://euroqol.org/eq-5d-instruments/eq-5d-3l-available-modes-of-administration/interview-administered-version/
- Feng, Y., Parkin, D., & Devlin, N. J. (2014). Assessing the performance of the EQ-VAS in the NHS PROMs programme. *Quality of Life Research*, 23, 977–989. https://doi.org/10.1007/s11136-013-0537-z
- Fleming, P. J., Colvin, C., Peacock, D., & Dworkin, S. L. (2016). What role can gender-transformative programming for men play in increasing men's HIV testing and engagement in HIV care and treatment in South Africa? *Culture, Health & Sexuality*, 18(11), 1251–1264. https://doi.org/10.1080/13691058.2016.1183045
- Gabuzda, D., Jamieson, B. D., Collman, R. G., Lederman, M. M., Burdo, T. H., Deeks, S. G., Dittmer, D. P., Fox, H. S., Funderburg, N. T., Pahwa, S. G., Pandrea, I., Wilson, C. C., & Hunt, P. W. (2020). Pathogenesis of Aging and Age-related Comorbidities in People with HIV: Highlights from the HIV ACTION Workshop. *Pathogens & Immunity*, *5*(1), 143–174. https://doi.org/10.20411/pai.v5i1.365
- Gaziano, T. A., Abrahams-Gessel, S., Gomez-Olive, F. X., Wade, A., Crowther, N. J., Alam, S., Manne-Goehler, J., Kabudula, C. W., Wagner, R., Rohr, J., Montana, L., Kahn, K., Bärnighausen, T. W., Berkman, L. F., & Tollman, S. (2017). Cardiometabolic risk in a population of older adults with multiple co-morbidities in rural south africa: The

- HAALSI (Health and Aging in Africa: longitudinal studies of INDEPTH communities) study. *BMC Public Health*, *17*(1), 206. https://doi.org/10.1186/s12889-017-4117-y
- Hays, R. D., Cunningham, W. E., Sherbourne, C. D., Wilson, I. B., Wu, A. W., Cleary, P. D.,
 McCaffrey, D. F., Fleishman, J. A., Crystal, S., Collins, R., Eggan, F., Shapiro, M. F., &
 Bozzette, S. A. (2000). Health-related quality of life in patients with human
 immunodeficiency virus infection in the United States: Results from the HIV Cost and
 Services Utilization Study. *The American Journal of Medicine*, 108(9), 714–722.
 https://doi.org/10.1016/s0002-9343(00)00387-9
- Herdman, M., Gudex, C., Lloyd, A., Janssen, M., Kind, P., Parkin, D., Bonsel, G., & Badia, X.
 (2011). Development and preliminary testing of the new five-level version of EQ-5D
 (EQ-5D-5L). Quality of Life Research: An International Journal of Quality of Life
 Aspects of Treatment, Care and Rehabilitation, 20(10), 1727–1736.
 https://doi.org/10.1007/s11136-011-9903-x
- Hutchins, T. (2022, November). The United States President's Emergency Plan for AIDS

 Relief—United States Department of State %. *United States Department of State*.

 https://www.state.gov/pepfar/
- Janssen, B., & Szende, A. (2014). Population Norms for the EQ-5D. In A. Szende, B. Janssen, & J. Cabases (Eds.), Self-Reported Population Health: An International Perspective based on EQ-5D. Springer. http://www.ncbi.nlm.nih.gov/books/NBK500364/
- Jelsma, J., Hansen, K., De Weerdt, W., De Cock, P., & Kind, P. (2003). How do Zimbabweans value health states? *Population Health Metrics*, *1*(1), 11. https://doi.org/10.1186/1478-7954-1-11

- Jiang, R., Janssen, M. F. B., & Pickard, A. S. (2021). US population norms for the EQ-5D-5L and comparison of norms from face-to-face and online samples. *Quality of Life Research*, 30(3), 803–816. https://doi.org/10.1007/s11136-020-02650-y
- Karimi, M., & Brazier, J. (2016). Health, Health-Related Quality of Life, and Quality of Life: What is the Difference? *PharmacoEconomics*, *34*(7), 645–649. https://doi.org/10.1007/s40273-016-0389-9
- Kasirye, R., & Nakijoba, B. (2020). Vocational skills training; A complimentary strategy in addressing structural factors associated with hiv risk among agyw in rural districts in uganda. 5.
- Langebeek, N., Kooij, K. W., Wit, F. W., Stolte, I. G., Sprangers, M. A. G., Reiss, P., Nieuwkerk, P. T., & AGEhIV Cohort Study Group. (2017). Impact of comorbidity and ageing on health-related quality of life in HIV-positive and HIV-negative individuals.

 AIDS (London, England), 31(10), 1471–1481.

 https://doi.org/10.1097/QAD.000000000001511
- Makusha, T., van Rooyen, H., & Cornell, M. (2020). Reframing the approach to heterosexual men in the HIV epidemic in sub-Saharan Africa. *Journal of the International AIDS Society*, 23 Suppl 2, e25510. https://doi.org/10.1002/jia2.25510
- Marshall, A., & Cahill, S. (2021). Barriers and opportunities for the mental health of LGBT older adults and older people living with HIV: A systematic literature review. *Aging & Mental Health*, *0*(0), 1–10. https://doi.org/10.1080/13607863.2021.2003300
- Martin, F., Russell, S., & Seeley, J. (2014). Higher quality of life and lower depression for people on ART in Uganda as compared to a community control group. *PloS One*, *9*(8), e105154. https://doi.org/10.1371/journal.pone.0105154

- Millar, B. M., Starks, T. J., Gurung, S., & Parsons, J. T. (2017). The Impact of Comorbidities,
 Depression, and Substance Use Problems on Quality of Life Among Older Adults Living
 With HIV. AIDS and Behavior, 21(6), 1684–1690. https://doi.org/10.1007/s10461-016-1613-5
- Miners, A., Sherr, L., Lampe, F. C., & ASTRA (Antiretrovirals, Sexual Transmission and Attitudes) Study. (2014). Health-related quality-of-life of people with HIV in the era of combination antiretroviral treatment: A cross-sectional comparison with the general population. *The Lancet. HIV*, 1(1), e32-40. https://doi.org/10.1016/S2352-3018(14)70018-9
- Nsanzimana, S., Remera, E., Kanters, S., Chan, K., Forrest, J. I., Ford, N., Condo, J., Binagwaho, A., & Mills, E. J. (2015). Life expectancy among HIV-positive patients in Rwanda: A retrospective observational cohort study. *The Lancet. Global Health*, *3*(3), e169-177. https://doi.org/10.1016/S2214-109X(14)70364-X
- Nyirenda, M., Chatterji, S., Falkingham, J., Mutevedzi, P., Hosegood, V., Evandrou, M., Kowal, P., & Newell, M.-L. (2012). An investigation of factors associated with the health and well-being of HIV-infected or HIV-affected older people in rural South Africa. *BMC Public Health*, 12, 259. https://doi.org/10.1186/1471-2458-12-259
- Palella, F. J., Delaney, K. M., Moorman, A. C., Loveless, M. O., Fuhrer, J., Satten, G. A., Aschman, D. J., & Holmberg, S. D. (1998). Declining morbidity and mortality among patients with advanced human immunodeficiency virus infection. HIV Outpatient Study Investigators. *The New England Journal of Medicine*, 338(13), 853–860. https://doi.org/10.1056/NEJM199803263381301

- PEPFAR. (2015). The U.S. President's Emergency Plan for AIDS Relief (PEPFAR). U.S. Embassy in Uganda. https://ug.usembassy.gov/embassy/health-programs/u-s-presidents-emergency-plan-aids-relief-pepfar-2/
- Quinn, C., Kadengye, D. T., Johnson, C. C., Baggaley, R., & Dalal, S. (2019). Who are the missing men? Characterising men who never tested for HIV from population-based surveys in six sub-Saharan African countries. *Journal of the International AIDS Society*, 22(10), e25398. https://doi.org/10.1002/jia2.25398
- Reenen, M., Mandy van Reenen, Mark Oppe, Kristina Secnik Boye, Mike Herdman, Matthew, & Kennedy-Martin, Tessa Kennedy-Martin, Bernhard Slaap. (2018). *EQ-5D-3L User Guide*. https://euroqol.org/eq-5d-instruments/eq-5d-5l-available-modes-of-administration/telephone-interview/
- SAS: Analytics, Artificial Intelligence and Data Management. (2013, July). https://www.sas.com/en_us/home.html
- Siedner, M. J. (2019). Aging, Health, and Quality of Life for Older People Living With HIV in Sub-Saharan Africa: A Review and Proposed Conceptual Framework. *Journal of Aging and Health*, *31*(1), 109–138. https://doi.org/10.1177/0898264317724549
- Siedner, M. J., Bibangambah, P., Kim, J.-H., Lankowski, A., Chang, J. L., Yang, I. T., Kwon, D.
 S., North, C. M., Triant, V. A., Longenecker, C., Ghoshhajra, B., Peck, R. N., Sentongo,
 R. N., Gilbert, R., Kakuhikire, B., Boum, Y., Haberer, J. E., Martin, J. N., Tracy, R., ...
 Okello, S. (2021). Treated HIV Infection and Progression of Carotid Atherosclerosis in
 Rural Uganda: A Prospective Observational Cohort Study. *Journal of the American Heart Association*, 10(12), e019994. https://doi.org/10.1161/JAHA.120.019994

- Small, J., Aldwin, C., Kowal, P., & Chatterji, S. (2019). Aging and HIV-Related Caregiving in Sub-Saharan Africa: A Social Ecological Approach. *The Gerontologist*, *59*(3), e223–e240. https://doi.org/10.1093/geront/gnx159
- Sullivan, P. W., & Ghushchyan, V. (2006). Preference-Based EQ-5D index scores for chronic conditions in the United States. *Medical Decision Making: An International Journal of the Society for Medical Decision Making*, 26(4), 410–420.
 https://doi.org/10.1177/0272989X06290495
- Takada, S., Nyakato, V., Nishi, A., O'Malley, A. J., Kakuhikire, B., Perkins, J. M., Bangsberg,
 D. R., Christakis, N. A., & Tsai, A. C. (2019). The social network context of HIV stigma:
 Population-based, sociocentric network study in rural Uganda. *Social Science & Medicine* (1982), 233, 229–236. https://doi.org/10.1016/j.socscimed.2019.05.012
- Thomas, R., Burger, R., Harper, A., Kanema, S., Mwenge, L., Vanqa, N., Bell-Mandla, N., Smith, P. C., Floyd, S., Bock, P., Ayles, H., Beyers, N., Donnell, D., Fidler, S., Hayes, R., Hauck, K., & HPTN 071 (PopART) Study Team. (2017a). Differences in health-related quality of life between HIV-positive and HIV-negative people in Zambia and South Africa: A cross-sectional baseline survey of the HPTN 071 (PopART) trial. *The Lancet. Global Health*, *5*(11), e1133–e1141. https://doi.org/10.1016/S2214-109X(17)30367-4
- Thomas, R., Burger, R., Harper, A., Kanema, S., Mwenge, L., Vanqa, N., Bell-Mandla, N., Smith, P. C., Floyd, S., Bock, P., Ayles, H., Beyers, N., Donnell, D., Fidler, S., Hayes, R., Hauck, K., & HPTN 071 (PopART) Study Team. (2017b). Differences in health-related quality of life between HIV-positive and HIV-negative people in Zambia and South Africa: A cross-sectional baseline survey of the HPTN 071 (PopART) trial. *The*

- Lancet. Global Health, 5(11), e1133–e1141. https://doi.org/10.1016/S2214-109X(17)30367-4
- Tsai, A. C., & Siedner, M. J. (2015). The Missing Men: HIV Treatment Scale-Up and Life Expectancy in Sub-Saharan Africa. *PLoS Medicine*, *12*(11), e1001906. https://doi.org/10.1371/journal.pmed.1001906
- UNAIDS. (2016). Global AIDS update 2016. UNAIDS.
 - https://www.unaids.org/sites/default/files/media_asset/global-AIDS-update-2016_en.pdf
- Van Tam, V., Larsson, M., Pharris, A., Diedrichs, B., Nguyen, H., Nguyen, C. T., Ho, P.,
 Marrone, G., & Thorson, A. (2012). Peer support and improved quality of life among
 persons living with HIV on antiretroviral treatment: A randomized controlled trial from
 north-eastern Vietnam. *Health and Quality of Life Outcomes*, 10(1), 53.
 https://doi.org/10.1186/1477-7525-10-53
- WHO. (2020). HIV/AIDS. WHO. https://www.who.int/health-topics/hiv-aids#tab=tab_1