

Sustainable Surveillance of Neglected Tropical Diseases for the Post-Elimination Era

Hollie-Ann Hatherell,¹ Hope Simpson,¹ Rebecca F. Baggaley,² T. Déirdre Hollingsworth,³ and Rachel L. Pullan¹

¹Department of Disease Control, London School of Hygiene and Tropical Medicine, London, United Kingdom; ²Department of Respiratory Sciences, University of Leicester, Leicester, United Kingdom; and ³Big Data Institute, University of Oxford, Oxford, United Kingdom

The World Health Organization's (WHO's) 2030 road map for neglected tropical diseases (NTDs) emphasizes the importance of strengthened, institutionalized "post-elimination" surveillance. The required shift from disease-siloed, campaign-based programming to routine, integrated surveillance and response activities presents epidemiological, logistical, and financial challenges, yet practical guidance on implementation is lacking. Nationally representative survey programs, such as demographic and health surveys (DHS), may offer a platform for the integration of NTD surveillance within national health systems and health information systems. Here, we describe characteristics of DHS and other surveys conducted within the WHO Africa region in terms of frequency, target populations, and sample types and discuss applicability for post-validation and post-elimination surveillance. Maximizing utility depends not only on the availability of improved diagnostics but also on better understanding of the spatial and temporal dynamics of transmission at low prevalence. To this end, we outline priorities for obtaining additional data to better characterize optimal post-elimination surveillance platforms.

Keywords. neglected tropical diseases; Africa; post-elimination; surveillance; survey.

Ensuring effective post-intervention and elimination surveillance is a challenge that faces all neglected tropical diseases (NTDs) programs [1, 2]. As successful preventive chemotherapy (PC) and intensified disease management (IDM) interventions drive down infection prevalence and/or disease incidence, remaining affected individuals become more unevenly distributed across space and populations. Outlier areas and population groups become more prominent for transmission and potentially harder to find, and larger samples over broader areas are required to confirm trends [2]. Consequently, determining the optimal design of stand-alone and integrated surveillance approaches both during program implementation and prior to verification of elimination has been an urgent priority [3]. Once programs reach elimination targets, however, there is little consensus or guidance on how best to maintain effective surveillance [4]. This operational gap risks leaving countries vulnerable to undetected recrudescence, which could lead to resurgence of infections and undo years of progress in NTD control.

Due to the pressing need to provide clear guidance to programs that are reaching elimination targets, we now need greater focus on post-elimination surveillance: how can we identify recrudescence in a timely way and at a reasonable cost? What scale of sampling, at what frequency, and among which

Clinical Infectious Diseases® 2021;72(S3):S210–6

sentinel populations are required? Here, we discuss these issues and outline key requirements for post-elimination surveillance platforms and their relevance across the range of NTDs currently flagged by the World Health Organization (WHO) for elimination, either in terms of transmission or as a public health problem, by 2030. This review is restricted to the WHO Africa region because this is the region with the highest burden of NTDs and represents a case study that illustrates the questions that need to be answered for all countries with active NTD programs approaching or anticipating elimination.

What Does Elimination Mean in the Context of NTDs?

Individual targets for NTD eradication and elimination as a public health problem have been hugely influential in driving progress; committing governments, donors, and health workers to focus on these neglected diseases; and facilitating unprecedented levels of support from pharmaceutical companies. As part of its road map for reducing the burden of NTDs, the WHO has identified eradication or elimination targets for 13 diseases, although for most this does not mean reducing prevalence or incidence to zero [1]. Only 2 diseases (yaws and dracunculiasis) are targeted for eradication, and an additional 3 (human African trypanosomiasis gambiense, leprosy, and onchocerciasis) for interruption of transmission. The remaining 8 are targeted for elimination as a public health problem, the definition of which varies substantially between diseases, from achieving zero or very low case fatality (rabies and visceral leishmaniasis) to reducing prevalence of moderate and heavy infection (soil transmitted helminthiasis [STH] and schistosomiasis). For additional details of these goals, see Supplementary Table 1.

Correspondence: Rachel L. Pullan, Department of Disease Control, London School of Hygiene and Tropical Medicine, Keppel Street, London WC1E 7HT, United Kingdom (rachel.pullan@ lshtm.ac.uk).

[©] The Author(s) 2021. Published by Oxford University Press for the Infectious Diseases Society of America. This is an Open Access article distributed under the terms of the Creative Commons Attribution License (http://creativecommons.org/licenses/by/4.0/), which permits unrestricted reuse, distribution, and reproduction in any medium, provided the original work is properly cited. DOI: 10.1093/cid/ciab211

In most instances, NTD programs, be they for PC or IDM diseases, have not been integrated within routine activities performed by primary care structures but instead run as parallel interventions, often with the support of a range of partners and stakeholders. To ensure sustainability and contribute to health system strengthening, there are now increasing calls to replace these vertical structures with routine, integrated surveillance of NTDs in endemic countries [5–7]. Opportunities for integration and mainstreaming and the ongoing relative importance of passive and active surveillance systems, will depend not only on stated elimination goals but also on key disease characteristics, particularly the pathogen life cycle and transmission route, the proportion of infections that result in severe disease, the relevance of asymptomatic cases for transmission, the availability of diagnostic tools for asymptomatic infections, and the public health response that would be triggered by the detection of an infectious case.

Broadly, for NTDs controlled through individual case detection and management (IDM NTDs, including leprosy and rabies), incredibly low population prevalence post-elimination make stand-alone surveys unworkable. Instead, post-validation surveillance will remain dependent on reports triggered by symptomatic case presentation, with the public health response centered on treatment of the individual case along with other investigations, such as contact tracing, source identification, and/or community sensitization [1, 8-10]. This becomes increasingly challenging as countries achieve elimination targets, as has been demonstrated for leprosy and yaws, both of which have had long-standing elimination and eradication goals. In many instances, these diseases are no longer seen as a public health priority, resource allocations have been reduced and expertise lost, cases have become increasingly clustered among marginalized populations with low accessibility, and progress has stagnated [1, 2].

A recent history of renewed investment and strengthened public-private partnerships [3], combined with calls for enhanced integration [4], have regalvanized IDM programs globally. Task-shifting of case identification and management closer to affected communities, coupled with training of and motivation for healthcare workers, strengthened reporting, better diagnostics and treatments, and innovative active case finding strategies, are all likely to play pivotal roles if elimination goals are to be successfully achieved. Crucially, however, once reached, these efforts (and the investments required to achieve them) will need to be broadly sustained to prevent reemergence.

For PC-NTDs, opportunities for post-elimination surveillance may vary depending on the disease in question. For STH and schistosomiasis, achievement of elimination as a public health problem does not mean the end of PC interventions; as a result, resources and infrastructure for stand-alone surveillance (eg, through school-based surveys) will potentially be safeguarded for the post-elimination era. In contrast, PC interventions for lymphatic filariasis, onchocerciasis, and trachoma stop after verification of elimination; as a result, surveillance to detect resurgence is more likely to require systems external to existing NTD programs. For these diseases, transmission is driven by cases of asymptomatic and subclinical infections [5, 6]; consequently, in post-elimination settings, an active surveillance system to identify these infections would be required. The detection of an infectious case would trigger a public health response that might include mass treatment of the community or wider area in which the case was identified [4], but specific management of the individual infected would not be necessary. The primary health system may detect some additional infections [7], but its main role would be in providing management and rehabilitation services to patients affected by the sequelae of past infections and in monitoring the numbers of these patients (which are also indicators for the verification of elimination of diseases such as lymphatic filariasis and trachoma [11]).

Toward Practical Integrated Surveillance

In many NTD-endemic countries, passive surveillance systems already face issues of underresourcing, low representativeness due to uneven levels of access and availability of health services, and low sensitivity of clinical diagnosis, which will worsen as clinical expertise is lost due to reduced disease incidence. To ensure effective post-elimination surveillance of NTDs, it will be essential that the NTD community remains focused on strengthening the primary healthcare system and improving access to care. However, large-scale, active surveillance of PC-NTDs.

Nationally representative survey programs such as demographic and health surveys (DHS) may offer an appropriate platform for active surveillance, and already play an important role in epidemiological monitoring of infectious diseases including malaria and human immunodeficiency virus (HIV) [12]. These programs are typically conducted by in-country institutions with external technical and financial assistance and are characterized by enhanced data infrastructure and wellorganized testing capabilities. To assess the feasibility and utility of leveraging nationally representative survey programs for NTD post-elimination surveillance, we reviewed key characteristics of the major population-based survey programs in Africa.

Surveys were identified using information from the Global Health Data Exchange [13]. We considered all representative health-monitoring survey programs currently taking blood samples ("blood surveys"), chosen because these already have an infrastructure available for the collection and analysis of biomarkers, and all DHS regardless of sample collection (as the largest institution conducting nationally-representative surveys), with an assumption that biomarker collection may be an additional module that could be integrated into future surveys.

We identified 185 blood surveys conducted between 1997 and 2019 (surveys ongoing at the time of analysis were excluded) in the WHO African region. These included DHS, AIDS, and malaria indicator surveys (AIS and MIS) and special surveys (all conducted through the DHS program by USAID [14]); multiple indicator cluster surveys (MICS, conducted by UNICEF [15]); population-based HIV impact assessments (conducted by ICAP [16]); and STEPwise chronic disease risk factor surveillance surveys (conducted by WHO [17]). The included surveys represented 45 out of 47 countries in the WHO African region. There were no surveys recorded for Guinea-Bissau or South Sudan.

For the second dataset, we included 227 DHS conducted between 1986 and 2020. Survey types included AIS, DHS, MIS, MICS, and special surveys and included 42 countries in the WHO African region. There were no surveys recorded for Algeria, Guinea-Bissau, Mauritius, Seychelles, or South Sudan.

Survey Design and Frequency

Impact assessment surveys for monitoring the status of PC-NTD control programs prior to achieving elimination are usually designed as community- or school-based cluster surveys representative at the level of the implementation unit (typically an administrative or health district) or an evaluation unit representing a group of implementation units with similar transmission characteristics [18–20]. Rather than measure prevalence to a given level of precision, they are usually intended to classify units as above or below a target prevalence threshold. For diseases including onchocerciasis and schistosomiasis, purposive sampling is recommended in areas of expected high transmission [8], which is intended to increase the likelihood of identifying foci of infection, but at the cost of survey representativeness.

In contrast, DHS-style surveys are generally designed to be representative at the national level, the residence level (urbanrural), and the regional level (departments, states), with enumeration areas selected systematically within strata with probability proportional to size. The indicators they measure require smaller sample sizes for representativeness at these levels than do surveys for NTDs [9], suggesting that data collected through this platform may be too sparse to detect foci of recrudescence of public health importance. However, they may be able to provide a platform for surveillance if certain adaptations to increase precision can be integrated.

Adaptations to conventional survey design might include additional adaptive or snowball sampling and spatial oversampling in areas predicted to be at higher risk of transmission using geostatistical models [10]. Adaptive sampling may include testing of household or community members of identified cases [21], which is appropriate for NTD surveillance since many of these diseases show strong spatial clustering. Model-based geostatistical (MBG) analysis frameworks allow for incorporation of spatial correlation and environmental covariates and can lead to significant predictive gains. Notably, MBG approaches are increasingly applied to improve inference from malaria data collected through MIS platforms [22, 23]. Additional data on the extent of spatial heterogeneity observed at different spatial scales in very low transmission settings for NTDs are essential if we are to fully evaluate this utility further.

A second consideration is the periodicity of sampling. Although the optimal survey frequency for post-elimination NTD surveillance (balancing timely detection of recrudescence with surveys costs) remains to be determined and is an important research priority, recommended post-MDA surveillance for STH currently uses 3-year surveys and that for LF involves 2- to 3-year surveys in the immediate post-validation era. We therefore assumed that programs that conducted at least 3 surveys in the past 10 years would provide the minimum frequency required to detect recrudescence of NTDs at a level of public health importance and examined the frequency of DHS against this threshold.

Figure 1 provides a summary of DHS conducted by country, with the number of surveys performed in each country in the previous 10 years provided as a measure of survey frequency. Twenty-five countries undertook 3 or more DHS in the past 10 years, and 14 had only 1 or no surveys over this time. The mapped data in Figure 1 illustrate the large area of central Africa in which countries currently under mass drug administration (MDA) or partly under post-MDA surveillance for lymphatic filariasis, used as an illustrative example, have survey rounds of insufficient frequency for adequate post-elimination surveillance. This demonstrates that there cannot be sole reliance on DHS for effective surveillance without a substantial increase in survey frequency in all countries at risk of recrudescence. However, additional research, including multiyear cross-sectional studies in post-elimination settings, and mathematical modeling will be required to determine the minimum frequency of post-elimination surveillance to detect recrudescence at levels of public health importance for different NTDs in the longer term.

Age Ranges and Sentinel Populations

Appropriate target populations for post-elimination NTD surveillance depend mainly on the age groups or populations most at risk, although these may vary across different transmission settings [24]. An additional consideration is that detection of antibodies for an infection in any age group born since verification of elimination indicates post-elimination transmission and would be a key criterion for public health action.

For schistosomiasis and STH, target product profiles (TPPs) of diagnostics for post-elimination surveillance have recommended targeting children aged 6–14 years [25], while those for trachoma surveillance recommended focusing on children aged 1–5 years, although evidence from modeling studies has suggested a target population of children aged 1–9 years, which is in line with guidelines for monitoring of programmatic implementation [26]. For lymphatic filariasis, post-elimination

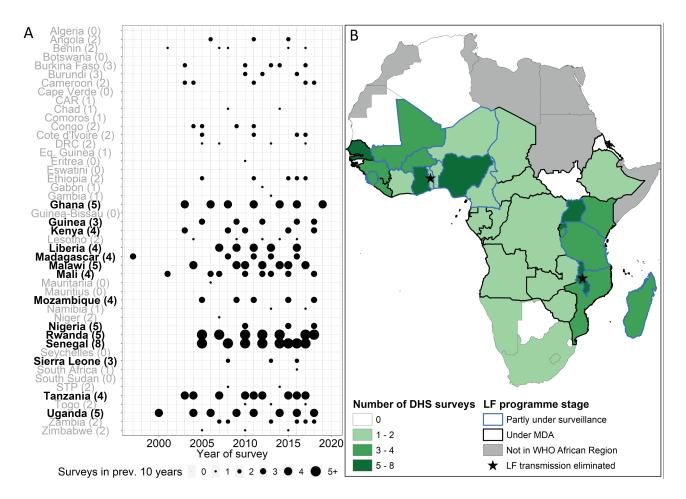


Figure 1. Frequency of DHS by country in the WHO Africa region. Dots indicate years in which a DHS was conducted. The size of each dot reflects the number of years out of the previous 10 in which a DHS took place. The number of surveys conducted in 2008–2018 is shown in brackets. Countries with more than 3 surveys in 2008–2018 (ie, surveys at least roughly every 3 years) are highlighted in bold. African countries are colored according to the number of DHS surveys conducted in 2008–2018. Survey frequency is compared with status of LF control in each country, as defined by surveillance and MDA status using data from the Expanded Special Project for Elimination of Neglected Tropical Diseases. Abbreviations: CAR, Central African Republic; DHS, demographic and health survey; DRC, Democratic Republic of Congo; LF, lymphatic filariasis; MDA, mass drug administration; STP, Sao Tome and Principe; WHO, World Health Organization.

surveys have generally targeted wider age ranges, although children aged <2 years have rarely been sampled in the past, and sometimes activities have been focused on children [4]. Mathematical modeling of onchocerciasis transmission indicates that the most appropriate target age group depends on age-specific exposure patterns in different contexts: surveillance of children aged 0–9 years is recommended in areas where exposure increases rapidly from birth, while surveillance of children aged 5–14 years is recommended where exposure increases at a slower rate [24].

Figure 2 shows the representation of males and females by age in surveys that collect blood samples conducted in the WHO African region, illustrating the underrepresentation of school-age children in all nationally representative surveys in the region. This is because they principally test for HIV, malaria and anemia, for which school-age children are not a sentinel population. When testing for HIV, DHS and AIS surveys generally sample women of reproductive age (15–49 years) and males

aged 15–59 years. For anemia, women of reproductive age and children aged 6–59 months are sampled, while for malaria only children aged 6–59 months are included. For STH and schistosomiasis, the highest burden of infection is among school-age children; as a result, survey coverage of this age group would have to be expanded if surveys such as the DHS were to become viable platforms for post-elimination surveillance. Sentinel populations for post-elimination surveillance of other NTDs must be confirmed to ensure that survey sample collection includes appropriate age groups.

Biomarkers

At present, surveillance for NTDs is dependent on a disparate range of biomarkers, most not well suited for postelimination surveillance. For example, in areas endemic for *Wuchereria bancrofti* filariasis, WHO recommends the Alere Filariasis Test Strip (FTS), which measures circulating filarial antigen in human blood. However, the FTS is cross-reactive

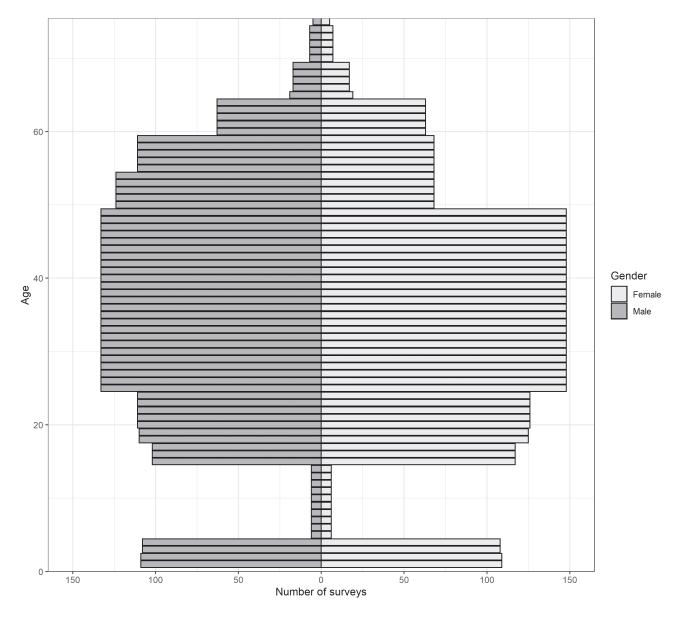


Figure 2. Representation of males and females by age in surveys that collected blood samples conducted in the African region.

with Loa loa antigens [27], which limits its utility for postelimination surveillance in (previously) coendemic settings. STH and schistosomiasis are routinely detected using microscopy-based diagnostic tools that count the number of parasite eggs excreted in urine or stool. However, the low sensitivity of these methods when infection intensities are very low means they are considered inadequate for elimination surveillance [28].

Diagnostics, however, are likely to keep improving as programs progress, and TPPs that specify the minimum and ideal characteristics for diagnostics for post-elimination surveillance are already published for schistosomiasis [29], STH, and trachoma and are in development for lymphatic filariasis [25, 29]. According to published TPPs, acceptable postelimination surveillance diagnostics for schistosomiasis, STH, and trachoma would be based on detection of antibodies in finger-stick blood samples that could be used with minimal or no infrastructure [25].

Considering a scenario where future diagnostics measure blood or sera-based biomarkers for all NTDs included within the surveillance platform, it should be noted that dried blood spots (DBS) were collected by 101 surveys (55.0%) and whole blood by just 18 (10.8%) of identified blood surveys (Figure 3). The relatively high coverage of DBS is encouraging, as this would facilitate the application of seroepidemiological methods that have been previously applied to NTDs including trachoma, lymphatic filariasis, schistosomiasis, and onchocerciasis in research settings [26, 30–33]. The development and validation of multiplex serological assays further increase the operational feasibility of serological techniques in surveillance by enabling

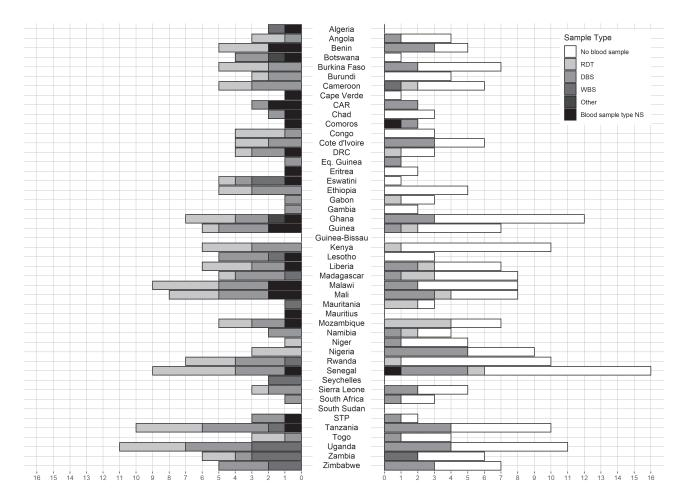


Figure 3. Number of large-scale surveys ever conducted by country for the WHO Africa region. Left side shows the number of all surveys that collected blood samples by sample type. Right side shows all demographic and health surveys ever conducted, whether they collected blood samples and sample type, where relevant. Where multiple samples were taken, surveys using WBS were categorized as WBS, those using a mixture of DBS and RDT were categorized as DBS, and those using RDT and other types of tests were categorized as RDT. Abbreviations: CAR, Central African Republic; DBS, dry blood spot; DRC, Democratic Republic of Congo; NS, not stated; RDT, rapid diagnostic test; STP, Sao Tome and Principe; WBS, whole blood sample.

measurement of a broad range of responses with high repeatability from limited blood samples [34].

WAYS FORWARD AND CONCLUSIONS

Crucially, ongoing post-elimination NTD surveillance must be at a low cost to maintain government and donor commitment to diseases that will no longer be regarded as public health issues. NTD surveillance integrated within existing systems will maintain low costs of monitoring and strengthen current infrastructure, using existing passive or active surveillance systems, or a combination of the 2. Lessons can be learned from other disease areas. Countries that have successfully eliminated malaria, for example, have typically relied on a combination of both passive and active case detection, with staff dedicated to surveillance and integrated response mechanisms [11], coupled with integration within DHS platforms.

Inclusion in DHS or future alternative representative surveys will require adjustments to both the DHS and the NTD

programs. In order to better understand these adjustments and provide a clearer characterization of optimal post-elimination surveillance, we offer some considerations for future work. First, an increase in the number of epidemiological studies at fine spatial scale conducted within countries that previously had NTDs as a public health problem and in areas very close to elimination thresholds is needed. These studies would provide greater insight into the extent and importance of spatial heterogeneity at low prevalence settings. Second, increasing the number of samples collected from individuals outside the usual age groups (eg, during impact assessment surveys) would help to ensure that age infection profiles are better defined and that appropriate sentinel populations identified. Third, to test mathematical transmission models of recrudescence and to understand the population-level seroreversion rate needed for serological surveillance approaches, longitudinal or repeat cross-sectional studies conducted several years apart are needed.

Existing large-scale survey platforms offer enormous potential for integrated surveillance, and so it is perhaps

unsurprising that they are already overloaded with questions. Given the increasing potential of integrated serosurveillance, it is likely that in time blood spots will likewise become overloaded with requests. To provide sufficient justification for inclusion of NTDs, it will be essential that we improve our operational research evidence base, including target product profiles for new diagnostics, to take full advantage of these possibilities.

Supplementary Data

Supplementary materials are available at *Clinical Infectious Diseases* online. Consisting of data provided by the authors to benefit the reader, the posted materials are not copyedited and are the sole responsibility of the authors, so questions or comments should be addressed to the corresponding author.

Notes

Acknowledgments. We thank Graham Medley for helpful discussions.

Supplement sponsorship. This article appears as part of the supplement "Sustainable control of neglected tropical diseases – surveillance and diagnostics", sponsored by the NTD Modelling Consortium.

Financial support. This work was supported by the Bill and Melinda Gates Foundation through the Neglected Tropical Disease Modelling Consortium (grant OPP1184344).

Potential conflicts of interest. All authors: No reported conflicts of interest. All authors have submitted the ICMJE Form for Disclosure of Potential Conflicts of Interest. Conflicts that the editors consider relevant to the content of the manuscript have been disclosed.

References

- World Health Organization. Ending the neglect to attain the Sustainable Development Goals: a road map for neglected tropical diseases 2021–2030. Geneva, Switzerland: World Health Organization; 2020. Licence: CC BY-NC-SA 3.0 IGO. Available at: https://www.who.int/neglected_diseases/Ending-theneglect-to-attain-the-SDGs--NTD-Roadmap.pdf. Accessed 1 December 2020.
- Bockarie MJ, Kelly-Hope LA, Rebollo M, Molyneux DH. Preventive chemotherapy as a strategy for elimination of neglected tropical parasitic diseases: endgame challenges. Philos Trans R Soc Lond B Biol Sci 2013; 368:20120144.
- Toor J, Coffeng LE, Hamley JID, et al. When, who, and how to sample: designing practical surveillance for 7 neglected tropical diseases as we approach elimination. J Infect Dis 2020; 221:499–502.
- Riches N, Badia-Rius X, Mzilahowa T, Kelly-Hope LA. A systematic review of alternative surveillance approaches for lymphatic filariasis in low prevalence settings: implications for post-validation settings. PLoS Negl Trop Dis 2020; 14:e0008289.
- World Health Organization. The WHO information system to control and eliminate NTDs. Available at: https://www.who.int/neglected_diseases/disease_management/wiscentds/en/. Accessed 1 December 2020.
- Ortu G, Williams O. Neglected tropical diseases: exploring long term practical approaches to achieve sustainable disease elimination and beyond. Infect Dis Poverty 2017; 6:147.
- Mitjà O, Marks M, Bertran L, et al. Integrated control and management of neglected tropical skin diseases. PLoS Negl Trop Dis 2017; 11:e0005136.
- World Health Organization. Guidelines for the diagnosis, treatment and prevention of leprosy. ISBN: 978 92 9022 638 3. Available at: https://apps.who.int/ iris/bitstream/handle/10665/274127/9789290226383-eng.pdf?ua=1. Accessed 1 December 2020. 2018.
- World Health Organization. WHO SEARO/Department of Control of Neglected Tropical Diseases. Global Leprosy Strategy 2016–2020: accelerating towards a leprosy-free world. Available at: https://www.who.int/lep/resources/9789290225096/en/. Accessed 1 December 2020.
- World Health Organization. WHO Department of Control of Neglected Tropical Diseases. WHO expert consultation on rabies: WHO TRS N°1012 third report. Available at: https://www.who.int/rabies/resources/who_trs_1012/en/. Accessed 1 December 2020. 2018.

- Lourenco C, Tatem AJ, Atkinson PM, et al. Strengthening surveillance systems for malaria elimination: a global landscaping of system performance, 2015–2017. Malar J 2019; 18:315.
- Short Fabic M, Choi Y, Bird S. A systematic review of demographic and health surveys: data availability and utilization for research. Bull World Health Organ 2012; 90:604–12.
- Global Health Data Exchange. Available at: http://ghdx.healthdata.org/. Accessed 22 November 2020.
- USAID. The Demographic and Health Surveys (DHS) Program. Available at: https://dhsprogram.com/methodology/survey-search.cfm?pgtype=main&SrvyT p=country. Accessed 20 November 2020.
- UNICEF. Multiple indicator cluster surveys (MICS). Available at: http://mics. unicef.org/surveys. Accessed 20 November 2020.
- ICAP. Population-based HIV Impact Assessments (PHIA) Project. Available at: https://phia.icap.columbia.edu/resources/. Accessed 20 November 2020.
- World Health Organization. WHO STEPS surveillance manual: the WHO STEPwise approach to chronic disease risk factor surveillance/noncommunicable diseases and mental health, World Health Organization. ISBN 92 4 159383 0. Available at: https:// apps.who.int/iris/handle/10665/43376. Accessed 1 December 2020. 2005.
- Stresman G, Sepúlveda N, Fornace K, et al. Association between the proportion of *Plasmodium falciparum* and *Plasmodium vivax* infections detected by passive surveillance and the magnitude of the asymptomatic reservoir in the community: a pooled analysis of paired health facility and community data. Lancet Infect Dis 2020; 20:953–63.
- German RR, Lee LM, Horan JM, et al. Updated guidelines for evaluating public health surveillance systems: recommendations from the Guidelines Working Group. MMWR Recomm Rep 2001; 50:1–35; quiz CE1-7.
- 20. World Health Organization. WHO District Level Management NTD Training Course Learner's Guide Module 10: Monitoring and Evaluation Session 10.3: Evaluating the Impact of District NTD Programme. 2015. Available at: https:// www.who.int/neglected_diseases/training/Session_10.3_learners_guide. pdf?ua=1. Accessed 1 December 2020.
- Alvar J, Alves F, Bucheton B, et al. Implications of asymptomatic infection for the natural history of selected parasitic tropical diseases. Semin Immunopathol 2020; 42:231–46.
- 22. Ssempiira J, Nambuusi B, Kissa J, et al. Geostatistical modelling of malaria indicator survey data to assess the effects of interventions on the geographical distribution of malaria prevalence in children less than 5 years in Uganda. PLoS One 2017; 12:e0174948.
- Aheto JMK, Yankson R, Chipeta MG. Geostatistical analysis and mapping: social and environmental determinants of under-five child mortality, evidence from the 2014 Ghana demographic and health survey. BMC Public Health 2020; 20:1428.
- Group NTDMCO. The World Health Organization 2030 goals for onchocerciasis: insights and perspectives from mathematical modelling: NTD Modelling Consortium Onchocerciasis Group. Gates Open Res 2019; 3:1545.
- PATH. Diagnostics for Neglected Tropical Diseases: defining the best tools through target product profiles. Available at: https://www.path.org/resources/ diagnostics-ntd/. Accessed 30 November 2020. 2015.
- Pinsent A, Solomon AW, Bailey RL, et al. The utility of serology for elimination surveillance of trachoma. Nat Commun 2018; 9:5444.
- Beng AA, Esum ME, Deribe K, et al. Mapping lymphatic filariasis in Loa loa endemic health districts naïve for ivermectin mass administration and situated in the forested zone of Cameroon. BMC Infect Dis 2020; 20:284.
- Hawkins KR, Cantera JL, Storey HL, Leader BT, de Los Santos T. Diagnostic tests to support late-stage control programs for schistosomiasis and soil-transmitted helminthiases. PLoS Negl Trop Dis 2016; 10:e0004985.
- PATH. Target product profile: schistosomiasis surveillance diagnostic. Available at: https://path.azureedge.net/media/documents/2015.01.15_BMGF_SCH_ postMDA_Ab.pdf. Accessed 1 December 2020.
- Mladonicky JM, King JD, Liang JL, et al. Assessing transmission of lymphatic filariasis using parasitologic, serologic, and entomologic tools after mass drug administration in American Samoa. Am J Trop Med Hyg 2009; 80:769–73.
- Martin DL, Bid R, Sandi F, et al. Serology for trachoma surveillance after cessation of mass drug administration. PLoS Negl Trop Dis 2015; 9:e0003555.
- 32. Arnold BF, van der Laan MJ, Hubbard AE, et al. Measuring changes in transmission of neglected tropical diseases, malaria, and enteric pathogens from quantitative antibody levels. PLoS Negl Trop Dis 2017; 11:e0005616.
- Arnold BF, Martin DL, Juma J, et al. Enteropathogen antibody dynamics and force of infection among children in low-resource settings. Elife 2019; 8:e45594.
- Lammie PJ, Moss DM, Brook Goodhew E, et al. Development of a new platform for neglected tropical disease surveillance. Int J Parasitol 2012; 42:797–800.