# IMPACT OF PRE-EXPOSURE TIME BIAS IN SELF-CONTROLLED CASE SERIES WHEN THE EVENT CONDITIONS THE EXPOSURE: HIP FEMUR FRACTURE AND USE OF BENZODIAZEPINES AS A CASE STUDY.

Running Title: Pre-exposure time bias in self-controlled case series

**Authors**: Gema Requena<sup>1</sup>, Ian J Douglas<sup>2</sup>, Consuelo Huerta<sup>3</sup>, and Francisco de Abajo<sup>1,4</sup>.

#### Affiliation:

- 1. Department of Biomedical Sciences (Pharmacology), School of Medicine, University of Alcalá (IRYCIS), Madrid, Spain (\*)
- 2. London School of Hygiene and Tropical Medicine (LSHTM), London, UK
- 3. Division of Pharmacoepidemiology and Pharmacovigilance, Spanish Agency of Medicines and Medical Devices, Madrid, Spain
- 4. Clinical Pharmacology Unit, University Hospital Príncipe de Asturias, Madrid, Spain

(\*) G Requena was a researcher from the University of Alcalá (Madrid, Spain) when this study was performed, now is an employee of GSK (London, UK).

## **Author for correspondence:**

Francisco de Abajo Facultad de Medicina y Ciencias de la Salud Universidad de Alcalá Ctra. Madrid-Barcelona, km 33.2 28871 Alcalá de Henares Madrid, Spain E-mail: francisco.abajo@uah.es

**Key words**: Self-controlled case series; benzodiazepines; hip fractures; methods; pre-exposure time; bias.

# **Key points:**

- 1- The self-controlled case series (SCCS) design is increasingly used in pharmacoepidemiology, but it is important to check its assumptions in order to avoid biased estimates.
- 2- In the SCCS a large bias can be introduced when the assumption that the event does not alter the probability of subsequent exposure is not met.
- 3- When the event may condition the exposure it is necessary to compute the relative risk excluding a pre-exposure time from the reference category.
- 4- Hip fractures and use of benzodiazepines have a temporally limited bidirectional causal relationship and we used this case study to assess the magnitude of bias introduced in a SCCS and explore ways to correct it.
- 5- Implications of this finding are critical, because it reveals dependence between the exposure and the event which provokes an important bias towards the null when this is not taken into account.

Word count: 2,759

This research has not been presented before, it was part of a Doctoral Thesis (see funding information).

# **ABSTRACT (249/250)**

**Background:** In self-controlled case series (SCCS) the event should not condition the probability of subsequent exposure. If this assumption is not met, an important bias could take place. The association of hip/femur fracture (HFF) and use of benzodiazepines (BDZ) has a bidirectional causal relationship and can serve as case study to investigate the impact of this methodological issue.

<u>Objectives:</u> To assess the magnitude of bias introduced in a SCCS when HFF conditions the posterior exposure to BDZ and explore ways to correct it.

<u>Methods:</u> 4,450 cases of HFF who had at least one BZD prescription were selected from the primary care health record database BIFAP. Exposure to BZD was divided into non-use, current, recent and past use. Conditional Poisson regression was used to estimate incidence rate ratios (IRR) of HFF among current vs. non-use/past, adjusted for age. To investigate possible event-exposure dependence, a pre-exposure time of different lengths (15, 30 and 60 days) was excluded from the reference category to evaluate the IRR.

**Results:** IRR of HHF for current use was 0.79 (0.72-0.86); removing 30 days IRR was 1.43 (1.31-1.57). Removing 15 days, IRR was 1.29 (1.18-1.41) and removing 60 days, IRR was 1.56 (1.42-1.72). A pre-exposure period up to 182 days was necessary to remove such effect giving an IRR of 1.64 (1.48-1.81).

<u>Conclusions</u>: HFF remarkably conditioned the use of BDZs resulting in seriously biased IRRs when this association was studied through a SCCS design. The use of pre-exposure periods of different lengths helped to correct this error.

#### 1. INTRODUCTION

The self-controlled case series (SCCS) method was developed initially to investigate the effect of vaccination and acute potential adverse events<sup>1</sup>, but it has been applied later on in other areas of pharmacoepidemiology<sup>2</sup>, to investigate transient exposures with acute and non-acute outcomes, employing only individuals who experienced the outcome of interest.

The SCCS design follows the cohort design approach, where events occur randomly during the observation period, and the follow up of each patient is divided according to exposure status. A key difference from a traditional cohort is that all patients in an SCCS have both the exposure and the outcome of interest. The rate of outcomes during exposed time is compared against the rate in unexposed time to determine if there is an association with the exposure. The method is derived from a Poisson model by conditioning on the individual total number of events and exposure history. It is self-matched and hence all time invariant confounders are implicitly controlled for<sup>3</sup>. As a consequence of this conditioning, the effects of fixed covariates cancel out, so that the method has a particular advantage compared with cohort and case-control studies<sup>4</sup> and it is being used increasingly in pharmacoepidemiology <sup>5-11</sup>. Potential confounders that change over time and are measurable can also be controlled for.

Among the assumptions required by this method, one is that the occurrence of an event must not alter the probability of subsequent exposure. To ensure this assumption, a "pre-exposure" time risk window can be created to examine whether the exposure depends or not on the occurrence of the outcome. As the selection of that risk window may impact the estimates, it is important to assess different period lengths to observe the effect<sup>12</sup>.

This assumption and the one that the event does not influence the length of observation period, have been explored recently by Whitaker et al.<sup>13</sup> to investigate the robustness of results obtained using SCCS when these two assumptions are not met.

In a previous study within the IMI-PROTECT project comparing case-only designs<sup>10</sup>, we observed this preexposure time bias and the aim of the present study is to measure and characterise the impact of this bias and show how to correct it. We explored the risk in the reference category to avoid the under/over estimation of the relative risk if the assumption above is not met. As a case study we used the wellestablished association of benzodiazepines and related drugs (BZD) with hip/femur fractures (HFF), as it is normally a transient exposure and with this design some confounding such as frailty could be addressed.

## 2. METHODS

#### 2.1 Data source

The study was performed in the Spanish BIFAP database. It is an electronic healthcare records database from primary care, operated by the Spanish Medicine Agency (AEMPS), with fully anonymised clinical information. BIFAP contains demographic and administrative data; medical information including diagnosis, test results and referrals; prescriptions; deaths; and other data on smoking, weight, height and alcohol abuse. For this study, data up to 2009 was used, with information from about 4 million patients. Systematic quality controls are in place to reach an up-to-standard level valid for research and several validation studies<sup>14-17</sup> have been performed with this database (http://www.bifap.org/summary.php).

## 2.2 Study population

The study period was considered from the 1<sup>st</sup> January 2001 until 31<sup>st</sup> December 2009. We included all patients who had a recorded diagnosis of HFF ("cases") and had at least one prescription of BZD during the study period. In many studies the index date coincides with the start date, but in this study design, the event will occur randomly during the study period, and not at the start date, that is why we named them differently. The start date was the date patients met the following criteria: 1) At least one year of enrolment with the general practitioner (GP); 2) age ≥18 years old; and 3) 12 months free of hip/femur fracture (HFF) and 6 months free of exposure to BZD before the start date. And the index date was the date on which the HFF occurred. The outcome was searched in the BIFAP database using the International Classification of Primary Care: ICPC-2, code L75 and then validated through manual review.

# 2.3 Exposure definition

To ascertain the exposure of interest the Anatomical Therapeutic Chemical (ATC) classification system was used (http://www.whocc.no/atc\_ddd\_index/). All drugs pertaining to ATC codes N05BA (Anxiolytics - Benzodiazepine derivatives), N05CD (Hypnotics and sedatives - Benzodiazepine derivatives), N05CF (Hypnotics and sedatives - Benzodiazepine related drugs) and N05CM02 (Other hypnotics and sedatives - Clomethiazole) were included as exposure of interest.

Duration of each prescription was estimated based on the prescribed amount and daily dose. The expected duration of use was calculated following the methods described by Gardarsdottir et al <sup>18</sup>. When a gap of more than 30 days occurred between the theoretical end date of a prescription and the date of the subsequent prescription, exposure was deemed to be discontinuous and a new treatment episode was considered.

The person-time of each patient was divided according to their exposure into periods of current, recent, past and non-use. Thus, current use was the period from the start of a BZD prescription until 30 days after the estimated end date of the supply and it was further divided into five risk time windows: 1-30, 31-60, 61-182, 183-365 and >365 days; recent use was the period up to 60 days after current use; past use was the period after recent use until the patient became again a current user or the end of follow-up; non-use was the period between the start date and the first BZD prescription within the study period (supplementary Figure 1s). Combined non-use and past use were considered the reference category. Among current users, the exposure was stratified by the type of BZD: anxiolytics, hypnotics or both.

## 2.4 Potential confounders

Age was considered as the only potential confounder, assuming it accounts for most unmeasured time varying effects, if any.

## 2.5 Analysis

A conditional Poisson regression analysis was used to estimate the relative risk in terms of incidence rate ratios (IRRs) with corresponding 95%Cl <sup>19</sup>. Small age bands were created to allow adequate adjustment. A first age band was created for 18-29 years of age, and then 5-year age bands for patients up to 59 years of age, and finally one-year age bands for patients from 60 to 95 years, after which the final age band summarised age for the oldest age group (>95 years). The observation period of each participant was divided into risk windows according to their exposure to BZD and was further divided to control for age.

Initially, IRRs were calculated by comparing the rate of HFF experienced during exposure periods with the rate of events during periods of past/non-use. For this analysis, only the first event (HFF) that occurred within the study period was considered, to meet the SCCS method assumption that events are independent.

Then, to investigate the possible event-exposure dependence, a "pre-exposure" period of 30 days (normal length of a BZD prescription) was created before each beginning treatment episode, to remove this time from the reference category and correct for the potential effect that this dependence might cause (Supplementary - Figure 1s). The IRRs were estimated in the same way as before, excluding this pre-exposure time from the reference category.

Besides, to examine whether the length of that "pre-exposure" time risk window affected the risk of developing an HFF, the analysis was repeated with two different lengths. One shorter than previously with a length of 15 days, and one longer with a length of 60 days.

Additionally, we estimated the extension of the risk in the reference category (past/non-use), dividing the time before the exposure in periods of 7 days until the pre-exposure IRR was  $\leq$  1. We then removed this time from the reference category and repeated the analysis. All analyses were performed using STATA v11 $^{\circ}$ .

## 3. **RESULTS**

The final study population was made up of 4,450 patients who had a recorded diagnosis of HFF and at least one prescription of BZD within the observation period. Patients had a median duration of the observation period of 1,956 days (5.4 years).

Age ranged from 18-106 years old, with a mean (± SD) age of 74.5 (13.6) years old and a mean (± SD) age at first exposure of 76.4 (13.6) years old. About 77% were women. From all cases, 35% had an HFF during the exposure to BZD, with a median duration of exposure to BZD of 360 days. Distribution by sex and age in 10-years band categories, co-morbidities and co-medications at baseline are shown in **Table 1**. Osteoporosis; previous fractures; malignant neoplasms; ischemic heart disease; cerebrovascular disease; chronic obstructive pulmonary disease and anaemia, were the most frequent co-morbidities for this study population.

Regarding co-medication collected at baseline, the most used drugs were antihypertensives (21.6%); diuretics (12.8%); and proton pump inhibitors (11.8%), followed by glucose-lowering drugs; antidepressants; non-steroidal anti-inflammatory drugs; statins; and bronchodilators, in a proportion between 5-10%.

#### 3.1. Risk of HFF associated with BZD use

Crude and adjusted by age IRRs of HFF comparing exposed/unexposed periods were estimated in the absence of a pre-exposure window. A reduced risk of HFF was observed in the adjusted analysis over all time windows of current use [0.79 (0.72, 0.86)]. Similarly, a reduced risk was observed for use of anxiolytics or hypnotics when stratified by type of BZD [1.02 (0.81, 1.30)] (**Table 2**). When we examined whether the exposure was dependent on the event, excluding a time window of 30 days from the reference category, a remarkable pre-exposure risk was found (IRR adjusted by age= 6.47 (95%CI: 5.91-7.09), giving an increased risk of HFF associated with BZD of 1.43 (1.31, 1.57). In addition, changes in the length of the pre-exposure time risk window had a relevant impact on the risk of having an HFF associated to current use of BZD, reaching an adjusted IRR of 1.56 (1.42, 1.72) when the pre-exposure time considered was 60 days (**Table 3**).

# 3.2. Estimating the extension of the pre-exposure time.

We divided the pre-exposure time in periods of 7 days until no increased risk was found. Then, we removed this time from the reference category and repeated the analysis. The time before the exposure was studied up to 210 days. A decreasing curve was observed, with lower 'pre-exposure' risks as long as the pre-exposure 7-day interval moved away of the starting of current use (**Figure 1**).

Beyond the 26th interval (IRR= 0.9; 95%CI: 0.46-1.72) no increased 'pre-exposure' risk was observed. Hence the whole period between that interval and the exposure (182 days) was removed from the reference category.

## 3.3. Risk of HFF associated with BZD after adjusting for the pre-exposure time

In the adjusted analysis, the risk associated with current use was 1.64 (95%CI: 1.48-1.81). The current use of both, anxiolytics and hypnotics exhibited a higher risk of HFF (2.22; 95%CI: 1.75-2.82), as compared to the current use of either single subgroup (**Table 4**).

## 3.4. Assessment of BZD use before and after the HFF

Among 1,185 patients who had an HFF and use of BZD within  $\pm 2$  months around the HFF date, we observed that 36% patients started before and 64% started after the HFF, showing a peak around 10-20 days after the event (**Figure 2**).

# 4. DISCUSSION

In the present study we found that many patients who sustained an HFF were newly prescribed a BZD after such event. This dependence between the exposure and the outcome represents a violation of one of the key assumptions of the SCCS design. Consequently, we observed that the risk of the reference period was contaminated with a high pre-exposure risk, increasing the risk of the reference category and diluting the risks of all other exposure categories. When such pre-exposure time was removed from the reference period, we corrected for this bias and the risk associated with current use reversed from a protective association to the expected harmful increased risk.

The association of BZD use and HFF is an important public health problem which has been addressed multiple times with different designs. Most studies obtained an increased risk, but the magnitude of the effect varies considerably. In the PROTECT project<sup>20</sup> one of the objectives was to investigate this event-pair association (BZD-HFF) employing different designs and databases. As a result, we carried out a cohort study, and a nested case-control (NCC) study, in 3 different databases (BIFAP- Spain; CPRD-UK and Mondriaan-Netherlands) and compared our estimates with other published cohort and case-control studies. The pooled risk of 22 studies, including published cohort and case-control studies<sup>21 22</sup> and the results from our three cohort studies, was 1.33 (1.23–1.43) with  $I^2 = 84.2\%^{23}$ . This association was also explored in the Observational Medical Outcomes Partnership (OMOP) project <sup>24</sup>. Interestingly, in seven out of ten DBs the researchers found no risk of hip fracture associated with BZD use when a SCCS was employed, similar to our initial results. Such a lack of effect may be related to the strong dependence of event and exposure, as we have shown.

This phenomenon has also been described in other settings. Gibson et al <sup>19</sup>, in a study of motor vehicle crashes and use of medications, found the highest risk in the pre-exposure time category, including the date of the first prescription, and then progressively decreased in recent and past use. This marked association of all medications in the 28 days up to and including the date of the first prescription, is consistent with the issue of prescriptions as a consequence of involvement in a motor vehicle crash.

After exploring the length of the pre-exposure time window, we observed that the closer time window (7 or 15 days), the higher risks found (7 days >15 days >30 days >60 days), reflecting the high number of new users of BZD found after a hip/femur fracture. A similar situation with SCCS design and hip/femur fracture as an outcome was observed by Lai C et al <sup>25</sup> where they examined prescriptions of alpha blockers following hip/femur fractures.

Further exploring the risk before the exposure, it was found that apart from the intense risk just before the exposure, there was some 'pre-exposure' risk up to 182 days prior to the exposure. Once this period was removed, the results in the SCCS were similar to the ones found in a case crossover (CXO) design, performed as part of the same project (PROTECT) where we compared different designs across different databases thus, for the SCCS we observed an IRR=1.64 (95%CI: 1.48-1.81) and for the CXO, an OR=1.47 (95%CI: 1.29-1.67).

We have demonstrated the importance of exploring the assumptions in this study design and would recommend evaluating this potential bias whenever a SCCS is conducted. For this we would suggest estimating first the IRR of the event of interest associated with a particular exposure, and then repeat this calculation removing an estimate time window from the reference time (e.g. the standard length of the exposure prescription, in our case it was 30 days). If the IRRs before and after removing that time window are very different, this may indicate that the exposure is conditioned by the event and results may be biased. Histograms, plotting the number of outcomes centred around the day of exposure can also be informative (ref https://www.crcpress.com/Self-Controlled-Case-Series-Studies-A-Modelling-Guide-with-R/Farrington-Whitaker-Weldeselassie/p/book/9781498781596).

The main limitations of the study are as follows: 1) The exposure to BZD was based on prescription dates, rather than the precise use dates, which is common in databases used in pharmacoepidemiology; It is therefore possible that exposure periods are misclassified to some extent, with both exposed and unexposed periods affected to some degree. The effect of this misclassification, if non-differential with respect to the outcome, would bias results towards the null, and so it is possible that we have underestimated any real effect of treatment with BZD, 2) Results from this study might not be extrapolated to other settings and certainly not be generalised to other drug-event pairs.

#### 5. CONCLUSIONS

Case-only designs may offer better control for time invariant confounding factors than traditional designs and are a useful choice when intrinsic factors may represent relevant confounding, and when the effects of transient exposures are to be measured. However, care is needed to ensure the underlying assumptions of these designs are met. A specific assumption of SCCS design is that the event should not alter the probability of being exposure. When this is not met, the reference period could be spuriously associated with an increased/decreased 'pre-exposure' risk and, as a result, the risks of all other exposure categories would be under/overestimated. A thorough exploration of the appropriate pre-exposure period length is required to account for this.

# **Acknowledgements:**

The research leading to these results was conducted as part of a doctoral thesis performed at the University of Alcalá (Madrid, Spain) and the London School of Hygiene and Tropical Medicine (LSHTM), as part of the PROTECT consortium (Pharmacoepidemiological Research on Outcomes of Therapeutics by a European ConsorTium, www.imi-protect.eu), which was a public—private partnership coordinated by the European Medicines Agency. Authors would like to thank the Spanish Agency of Medicines and Medical Devices (AEMPS) for allowing the use of the database, and the excellent collaboration of the BIFAP team and general practitioners whose contribution in recording their professional practice with high-quality standards makes possible this research. The views expressed are those of the authors only and not of their respective institution or company.

#### **Funding sources:**

The PROTECT project received support from the Innovative Medicines Initiative Joint Undertaking (IMI JU) (www.imi.europa.eu) under grant agreement no. 115004, composed of financial contribution from the European Union's Seventh Framework Programme (FP7/2007-2013) and EFPIA (European Federation of Pharmaceutical Industries and Association) companies' in-kind contribution. As a special form of the IMI JU grant, University of Alcalá received a direct financial contribution from Astra-Zeneca.

## 6. **REFERENCES**

- 1. Farrington CP. Control without separate controls: evaluation of vaccine safety using case-only methods. *Vaccine* 2004;22(15-16):2064-70. doi: 10.1016/j.vaccine.2004.01.017
- 2. Hubbard R, Lewis S, West J, et al. Bupropion and the risk of sudden death: a self-controlled case-series analysis using The Health Improvement Network. *Thorax* 2005;60(10):848-50. doi: thx.2005.041798 [pii] 10.1136/thx.2005.041798
- 3. Farrington CPaW, H. J. Semiparametric analysis of case series data. *Journal of the Royal Statistical Society* 2006;55(5):553-94. doi: 10.1111/j.1467-9876.2006.00554.x
- 4. Hocine MN, Chavance M. [The case series method]. *Revue d'epidemiologie et de sante publique* 2010;58(6):435-40. doi: 10.1016/j.respe.2010.06.168
- 5. Petersen I, Douglas I, Whitaker H. Self controlled case series methods: an alternative to standard epidemiological study designs. *BMJ* 2016;354:i4515. doi: 10.1136/bmj.i4515
- Douglas IJ, Evans SJ, Hingorani AD, et al. Clopidogrel and interaction with proton pump inhibitors: comparison between cohort and within person study designs. BMJ 2012;345:e4388. doi: 10.1136/bmj.e4388
- 7. Douglas IJ, Evans SJ, Pocock S, et al. The risk of fractures associated with thiazolidinediones: a self-controlled case-series study. *PLoS Med* 2009;6(9):e1000154. doi: 10.1371/journal.pmed.1000154 [published Online First: 2009/09/30]
- 8. Brauer R, Smeeth L, Anaya-Izquierdo K, et al. Antipsychotic drugs and risks of myocardial infarction: a self-controlled case series study. *Eur Heart J* 2015;36(16):984-92. doi: 10.1093/eurheartj/ehu263 [published Online First: 2014/07/10]
- 9. Hallas J, Pottegard A. Use of self-controlled designs in pharmacoepidemiology. *J Intern Med* 2014;275(6):581-9. doi: 10.1111/joim.12186 [published Online First: 2014/03/19]
- 10. Requena G, Logie J, Martin E, et al. Do case-only designs yield consistent results across design and different databases? A case study of hip fractures and benzodiazepines. *Pharmacoepidemiol Drug Saf* 2016;25 Suppl 1:79-87. doi: 10.1002/pds.3822 [published Online First: 2015/06/27]
- 11. Hawken S, Wilson KR. The self-controlled case series method for evaluating safety of vaccines. *The Medical journal of Australia* 2012;197(10):578-9.
- 12. Zhou X, Douglas IJ, Shen R, et al. Signal Detection for Recently Approved Products: Adapting and Evaluating Self-Controlled Case Series Method Using a US Claims and UK Electronic Medical Records Database. *Drug Saf* 2018;41(5):523-36. doi: 10.1007/s40264-017-0626-y
- 13. Whitaker HJ, Ghebremichael-Weldeselassie Y, Douglas IJ, et al. Investigating the assumptions of the self-controlled case series method. *Statistics in medicine* 2018;37(4):643-58. doi: 10.1002/sim.7536 [published Online First: 2017/11/03]
- 14. Abbing-Karahagopian V, Huerta C, Souverein PC, et al. Antidepressant prescribing in five European countries: application of common definitions to assess the prevalence, clinical observations, and methodological implications. *Eur J Clin Pharmacol* 2014;70(7):849-57. doi: 10.1007/s00228-014-1676-z
- 15. de Groot MC, Schuerch M, de Vries F, et al. Antiepileptic drug use in seven electronic health record databases in Europe: A methodologic comparison. *Epilepsia* 2014;55(5):666-73. doi: 10.1111/epi.12557
- 16. Huerta C, Abbing-Karahagopian V, Requena G, et al. Exposure to benzodiazepines (anxiolytics, hypnotics and related drugs) in seven European electronic healthcare databases: a crossnational descriptive study from the PROTECT-EU Project. *Pharmacoepidemiol Drug Saf* 2016;25 Suppl 1:56-65. doi: 10.1002/pds.3825

- 17. Requena G, Abbing-Karahagopian V, Huerta C, et al. Incidence Rates and Trends of Hip/Femur Fractures in Five European Countries: Comparison Using E-Healthcare Records Databases. *Calcif Tissue Int* 2014;94(6):580-9. doi: 10.1007/s00223-014-9850-y
- 18. Gardarsdottir H, Souverein PC, Egberts TC, et al. Construction of drug treatment episodes from drugdispensing histories is influenced by the gap length. *J Clin Epidemiol* 2010;63(4):422-7. doi: 10.1016/j.jclinepi.2009.07.001 [published Online First: 2009/11/03]
- 19. Gibson JE, Hubbard RB, Smith CJ, et al. Use of self-controlled analytical techniques to assess the association between use of prescription medications and the risk of motor vehicle crashes. *Am J Epidemiol* 2009;169(6):761-8. doi: kwn364 [pii] 10.1093/aje/kwn364 [published Online First: 2009/02/03]
- 20. PROTECT-EU. Pharmacoepidemiological Research on Outcomes of Therapeutics by a European Consortium, 2009: IMI-PROTECT; [Available from: <a href="http://www.imi-protect.eu/">http://www.imi-protect.eu/</a> accessed June 2019.
- 21. Xing D, Ma XL, Ma JX, et al. Association between use of benzodiazepines and risk of fractures: a meta-analysis. *Osteoporos Int* 2014;25(1):105-20. doi: 10.1007/s00198-013-2446-y
- 22. Khong TP, de Vries F, Goldenberg JS, et al. Potential impact of benzodiazepine use on the rate of hip fractures in five large European countries and the United States. *Calcif Tissue Int* 2012;91(1):24-31. doi: 10.1007/s00223-012-9603-8 [published Online First: 2012/05/09]
- 23. Requena G, Huerta C, Gardarsdottir H, et al. Hip/femur fractures associated with the use of benzodiazepines (anxiolytics, hypnotics and related drugs): a methodological approach to assess consistencies across databases from the PROTECT-EU project. *Pharmacoepidemiol Drug Saf* 2016;25 Suppl 1:66-78. doi: 10.1002/pds.3816
- 24. Madigan D, Ryan PB, Schuemie M, et al. Evaluating the impact of database heterogeneity on observational study results. *Am J Epidemiol* 2013;178(4):645-51. doi: 10.1093/aje/kwt010
- 25. Lai CL, Kuo RN, Chen HM, et al. Risk of hip/femur fractures during the initiation period of alphaadrenoceptor blocker therapy among elderly males: a self-controlled case series study. *Br J Clin Pharmacol* 2015;80(5):1208-18. doi: 10.1111/bcp.12671

Table 1- Baseline characteristics of the study population.

Total SCCS population	N=4,450	%
Age (years)	11-4,430	,,,
18 - 29	57	1.28
30 - 39	100	2.25
40 - 49	134	3.01
50 - 59	254	5.71
60 - 69	540	12.13
70 - 79	1,531	34.4
80 - 89	1,563	35.12
90+	271	6.09
Sex	-	
Male	1,038	23.33
Female	3,412	76.67
Co-morbidities		
Osteoporosis	385	8.65
Paget's disease	12	0.27
Previous fractures	383	8.61
Fractures during BZD exposure	1,543	34.67
Rheumatoid arthritis	47	1.06
Anaemia	230	5.17
Epilepsies/ seizures	49	1.10
Syncope	133	2.99
IHD	341	7.66
CVA	317	7.12
Malignant neoplasms	372	8.36
IBD	13	0.29
COPD	248	5.57
Liver disease	60	1.35
Chronic renal failure	81	1.82
Mental disorders (no depression)	49	1.10
Dementia and/ or Alzheimer's disease	174	3.91
Co-medications		
Glucocorticoids	33	0.74
Bisphosphonates	92	2.07
Raloxifene	10	0.22
Strontium ranelate	0	0.00
Parathyroid hormone	1	0.02
Vitamin D + Ca supplements	179	4.02
Calcitonin	37	0.83
Antidepressants	316	7.10
Antipsychotics/ Lithium	132	2.97
Anti-Parkinson drugs	87	1.96
Anticonvulsants	105	2.36
Inhaled glucocorticoids	85	1.91
a.ca Biacocoi deolas	0.5	1.71

Bronchodilators	235	5.28
Anti-arrhythmics	52	1.17
Sedating antihistamines	24	0.54
Antihypertensive drugs	962	21.62
Diuretics	570	12.81
HRT	14	0.31
Thyroid hormones	62	1.39
Antithyroid drugs	9	0.20
DMARDs	27	0.61
Thiazolidinediones	2	0.04
Other glucose-lowering drugs	340	7.64
Antiemetics	41	0.92
Anticoagulants	156	3.51
Morphine/ opiates	156	3.51
NSAIDs	311	6.99
Statins	271	6.09
PPIs	526	11.82
Aromatase Inhibitors	11	0.25

Abbreviations: BZD: Benzodiazepines and related drugs; IHD: Ischemic Heart disease; CVA: Cerebrovascular accident; IBD: Inflammatory bowel disease; COPD: Chronic Obstructive Pulmonary Disease; HRT: Hormone-replacement therapy; DMARDs: Disease-modifying antirheumatic drugs; NSAIDs: Non-steroidal anti-inflammatory drugs; PPIs: Proton-pump inhibitors.

Table 2- Risk of hip-femur fracture associated with benzodiazepine use overall in different current use windows and according to the ATC subgroup when no pre-exposure period was considered.

SCCS			Model Crude			Model Adjusted by age		
Exposure	Cases	Ру	IRR	95%	CI	IRR	95%	CI
Past/Non use (ref)	2,615	5,169,764	1.00			1.00		
Recent use	292	476,812	1.14	1.00	1.29	0.97	0.85	1.10
Current 1-30d	213	409,985	0.92	0.80	1.07	0.79	0.68	0.92
Current 31-60d	201	362,943	0.99	0.85	1.15	0.85	0.73	0.99
Current 61-182d	314	614,880	0.93	0.82	1.06	0.75	0.66	0.86
<b>Current 183-365d</b>	246	437,601	1.11	0.95	1.29	0.83	0.71	0.96
Current >365d	569	1,120,123	1.28	1.12	1.47	0.73	0.63	0.84
Current use	1,543	2,945,532	1.02	0.94	1.11	0.79	0.72	0.86
Type of BZD by ATC subgroup								
Current use of anxiolytics	1,023	1,985,997	1.01	0.91	1.11	0.80	0.72	0.88
Current use of hypnotics	333	645,533	0.96	0.82	1.13	0.72	0.61	0.84
Current use of both	187	314,002	1.48	1.18	1.86	1.02	0.81	1.30

Table 3- Comparison of incidence rate ratios (IRRs) of hip/femur fracture associated with benzodiazepine current use adjusted by age with different lengths of the pre-exposure time: 15, 30, and 60 days.

sccs	Pre-expo	Pre-exposure time 30 days			Pre-exposure time 60 days			
Exposure	IRR <sub>15*</sub>	95% CI	IRR <sub>30</sub> 95% CI		IRR <sub>60</sub>	95% CI		
Past/non use	1.00		1.00			1.00		
Recent use	1.13	0.97 1.32	1.21	1.03	1.42	1.25	1.05	1.49
Pre-Exposure	8.32	7.54 9.17	6.47	5.91	7.09	5.06	4.64	5.52
Current use	1.29	1.18 1.41	1.43	1.31	1.57	1.56	1.42	1.72

Table 4- Risk of hip-femur fracture associated with the use of benzodiazepine and related drugs, when a pre-exposure period of 182 days was excluded.

SCCS Analysis without pre-exposure risk			Crude	Mode	l	Model Adjusted by age			
Exposure	Cases	Ру	IRR	(95%) CI		IRR	-	(95%) CI	
Past/Non use	1,315	4,109,390	1.00 (ref.)			1.00 (ref	F.)		
182-day pre- exposure	1,300	1,060,374	3.95	3.63	4.29	3.68	3.38	4.01	
Current 1-30d	213	409,985	1.86	1.60	2.17	1.60	1.37	1.87	
Current 31- 60d	201	362,943	2.00	1.71	2.34	1.71	1.46	2.00	
Current 61- 182d	314	614,880	1.92	1.67	2.21	1.56	1.36	1.80	
Current 183- 365d	246	437,601	2.31	1.98	2.70	1.75	1.49	2.06	
Current >365d	569	1,120,123	2.71	2.35	3.13	1.62	1.38	1.89	
Current use	1,543	2,945,532	2.10	1.91	2.31	1.64	1.48	1.81	
Type of BZD by ATC subgroup									
Current use of anxiolytics	1,023	1,985,997	2.06	1.85	2.30	1.65	1.47	1.85	
Current use of hypnotics	333	645,533	1.95	1.66	2.29	1.48	1.25	1.75	
Currrent use of both	187	314,002	3.12	2.49	3.91	2.22	1.75	2.82	

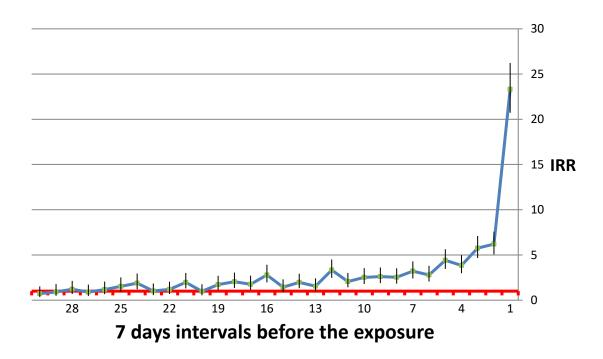


Figure 1- Risk before the exposure to benzodiazepine. The scale starts at exposure time (0) and then 30 intervals of 7 days before that day are presented. The red line indicates the value of Incidence Rate Ratio (IRR)=1.

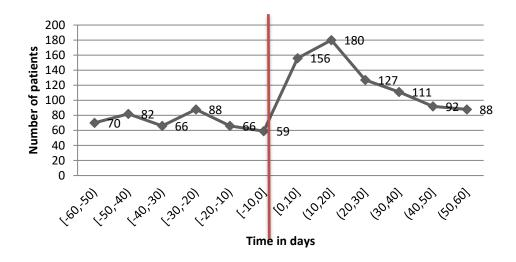


Figure 2 - People started a BZD treatment before and after the hip/femur fracture. The red line indicates the time of hip/femur fracture.

# **SUPPLEMENTARY MATERIAL**

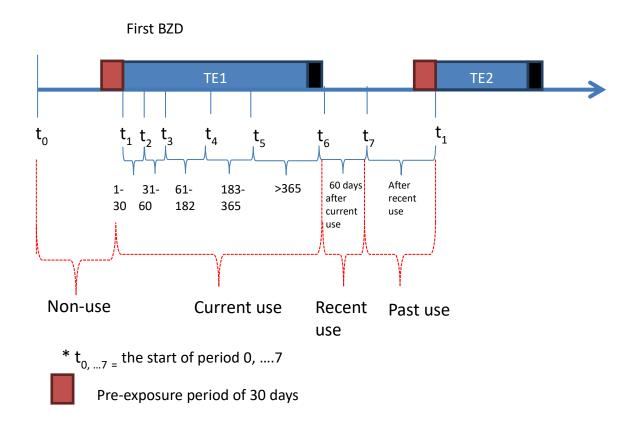


Figure 1s- Person-time divided into exposure status and accounting for a pre-exposure time window