FISEVIER

Contents lists available at ScienceDirect

Preventive Medicine

journal homepage: www.elsevier.com/locate/ypmed



Review Article

Lifestyle weight management programmes for children: A systematic review using Qualitative Comparative Analysis to identify critical pathways to effectiveness*



Helen E.D. Burchett^{a,*}, Katy Sutcliffe^b, G.J. Melendez-Torres^c, Rebecca Rees^b, James Thomas^b

- ^a Faculty of Public Health & Policy, London School of Hygiene & Tropical Medicine, London, UK
- ^b EPPI-Centre, UCL Institute of Education, University College London, London, UK
- ^c Division of Health Sciences, Warwick Medical School, University of Warwick

ARTICLE INFO

Keywords: Child Review Weight reduction programs

ABSTRACT

This study aimed to identify critical features of successful lifestyle weight management interventions for overweight children (0–11 years).

Eleven qualitative UK-based studies examining children's, parents' and providers' perspectives and experiences of programmes were synthesised to identify components felt to be critical. Studies for this views synthesis were identified from existing reviews and an update of one review's search, which was run in December 2015. The identified components were then explored in a synthesis of intervention evaluations (five 'most effective' and 15 'least effective') conducted in western Europe, North America, Australia or New Zealand. The intervention evaluations were identified from existing reviews and an update of one review's search, which was run in March 2016. This evaluation synthesis was carried out using Qualitative Comparative Analysis.

Three important mechanisms were present in all the most effective interventions but absent in all the least effective: 1/ showing families how to change: a) providing child physical activity sessions, b) delivering practical behaviour change strategy sessions, c) providing calorie intake advice; 2/ ensuring all the family are on board: a) delivering discussion/education sessions for both children and parents, b) delivering child-friendly sessions, c) aiming to change behaviours across the whole family; 3/ enabling social support for both parents and children by delivering both child group sessions and parent group sessions.

To conclude, programmes should ensure the whole family is on board the programme, that parents and children can receive social support and are not just told what to change, but shown how.

1. Introduction

Overweight and obese children face many immediate and long term health risks (Yanovski, 2015; World Health Organization, 2016). Lifestyle weight management programmes (WMPs) aim to improve nutrition and increase physical activity. There has been extensive research examining the impact of these programmes on children, including systematic reviews (Colquitt et al., 2016; Loveman et al., 2015; Morgan et al., 2013; Peirson et al., 2015; Seburg et al., 2015; Turley et al., 2013; Upton et al., 2014; Whitlock et al., 2010). These provide robust evidence that WMPs for children can be effective, at least immediately post-intervention, though results vary and study quality can be low (Colquitt et al., 2016; Loveman et al., 2015; Morgan et al., 2013).

The National Institute for Health and Care Excellence (NICE)

guidance on lifestyle weight management programmes for overweight or obese children and young people recommends a focus on diet and physical activity, reducing sedentary time and behaviour change strategies for the child and family (National Institute for Health and Clinical Excellence (NICE), 2013). However there lacks specific guidance on how to deliver these components. Interventions aiming to change diet and/or physical activity behaviours, such as WMPs, are social interventions characterised by complexity. They tend to have multiple, interacting, flexible components, and their effects can be moderated by many factors, including their context, how they are delivered and the characteristics of the people targeted and those involved in service delivery (Craig et al., 2008). Those that have been evaluated tend to vary in terms of content and the contexts of their delivery, however the reporting of interventions' content and their contexts has

^{*} G.J. Melendez-Torres is part-supported by the National Institute for Health Research (NIHR) Collaboration for Leadership in Applied Health Research and Care West Midlands. This paper presents independent research and the views expressed are those of the authors and not necessarily those of the NHS, the NIHR or the Department of Health.

^{*} Corresponding author at: Faculty of Public Health & Policy, London School of Hygiene & Tropical Medicine, 15–17 Tavistock Place, London, WC1H 9SH, UK. E-mail address: Helen.burchett@lshtm.ac.uk (H.E.D. Burchett).

Fig. 1. Review methods.

Overarching review question: 'What are the critical features of successful WMPs for children aged 0-11 years?'

Stage 1 - Views synthesis

Question: What do children, parents and providers feel are critical features of

WMPs?

Data: UK qualitative

research

Method: Thematic analysis

Stage 2 - Evaluation synthesis

Question: How do the most effective WMPs differ from the least effective WMPs? Data: Randomised controlled trials Method: Qualitative Comparative Analysis

(QCA)

generally been poor (Klesges et al., 2012; Golley et al., 2011a; Kader et al., 2015). As such, the existing sound but high-level guidance and review findings need to be complemented by more fine-grained evidence about the critical features of such interventions. This paper presents findings from a mixed method evidence synthesis using Qualitative Comparative Analysis (QCA), specifically designed to identify the critical features of successful lifestyle weight management interventions for early years and primary-school-aged children (0–11 years old).

2. Methods

In this mixed method evidence synthesis, a 'views synthesis' of UK-based qualitative research with children, parents and providers was used to identify programme components to explore in an 'evaluation synthesis' using Qualitative Comparative Analysis (QCA) (see Fig. 1). QCA enables the identification of configurations of features that are (or are not) present when an intervention has been successful (or not) in obtaining a desired outcome (Thomas et al., 2014). The evaluation synthesis QCA explored differences in the programme characteristics of those interventions found to be most and least effective, in terms of reductions in body mass index (BMI)z scores at 12 months (BMIz scores are measures of BMI scores adjusted for age and sex, according to a reference population (Must and Anderson, 2006)).

Since the child weight management literature has been reviewed extensively, we sought studies from existing reviews (Colquitt et al., 2016; Loveman et al., 2015; Morgan et al., 2013; Peirson et al., 2015; Turley et al., 2013; Rees et al., 2011; Gemmell, 2013; Lachal et al., 2013; Ells, 2016) as well as updating two reviews' searches (Loveman et al., 2015; Turley et al., 2013). Studies were screened for inclusion by pairs of researchers (KS, RR, HB) according to pre-defined criteria (see Table 1). For more details about the methods used to identify studies, see supplementary file 1.

Thematic analysis (Thomas and Harden, 2008) guided our inductive line-by-line coding (Strauss and Corbin, 1990) of views studies, which aimed to capture descriptive themes about WMP features. The descriptive themes were organised into higher-order analytical themes that 'went beyond' the original findings of the studies (Thomas and Harden, 2008). Three researchers conducted the views synthesis (KS, RR, HB). Data were extracted by at least two researchers for each of the studies, with all three researchers working together to identify and agree on the descriptive themes, and to confirm their conceptual coherence.

Included trials were ranked according to the mean difference in

BMIz between intervention and control arms at 12 months follow-up. We compared 'most effective' interventions; those achieving a difference of at least -0.25; and 'least effective' interventions - those with a mean difference of -0.05 or less. The cut off of -0.25 for 'most effective' interventions was selected, since this was the minimum reduction that has been found to be associated with improvements in health risk factors in adolescents; there remains a lack of evidence for younger children (Ford et al., 2010). For 'least effective' interventions, -0.05 was selected as this provided a clear distinction between moderately effective and least effective interventions. Similar to MSDO/MDSO (most similar, different outcome/most different, similar outcome) designs (De Meur and Gottcheiner, 2009) we excluded moderately effective interventions to enhance our ability to differentiate between success and failure; and thus detect the critical features of successful WMPs.

The views synthesis structured the QCA in three ways. First, to extract information about the features of the selected WMPs, we developed a coding framework based on the findings of the views synthesis, as well as other features of the intervention and evaluation. Second, we developed QCA models by considering the analytical themes derived from the views synthesis. Having identified three key mechanisms of change in the views synthesis we developed three models, each incorporating related features that form part of the broader mechanism. Third, we used the views synthesis to help interpret the QCA results. This mirrored our previous work on weight management programmes for adults (Melendez-Torres et al., in preparation).

Trial quality was assessed according to Cochrane guidance (Higgins et al., 2011) although one criterion, risk of bias due to selective reporting of outcomes, was excluded since this review focused on one outcome measure which had to be reported in order for a study to be included.

Data on WMP features were extracted from studies by two researchers (KS, HB), using a framework based on the findings of the views synthesis, as well as other descriptive features of the intervention and evaluation. These 'other' features included standard intervention and evaluation descriptors (e.g. frequency of sessions, eligibility criteria), as well as features that the researchers felt might be pertinent based on prior experience (e.g. calorie intake was included, since this was identified as important in a previous review of adult weight management programmes) (Sutcliffe et al., 2016). Based on the data extractions, a binary code was then applied to each feature. At both the data extraction and coding stage, the two researchers first worked independently and then compared their work to reach a consensus.

Table 1
Inclusion and exclusion criteria.

Criteria	Specification for views synthesis	Specification for trials synthesis
Inclusion		
1. Population	 Children (≤11 years) who had experience of a WMP for children; or 	$ullet$ Children (\leq 11 years) all of whom were classified as overweight or obese.
	 Parents or carers who had experience of a WMP for children aged ≤ 11 years; or 	
	 Service providers who had delivered a WMP for children aged ≤ 11 years. 	
2. Study type	 Qualitative study of views, perceptions or beliefs 	Randomised controlled trial
3. Intervention	 WMP for children aged ≤ 11 years. 	 Targeted at younger children (≤11 years) or their parents or carers; and
		 Contained multiple components (addressing diet, physical activity and strategies for behaviour change); and
		 Included a parental involvement component.
4. Comparison		Control group or minimal intervention
Outcome	Views about WMPs for children aged ≤ 11 years.	BMIz or BMI percentile; and
		 Followed-up for at least 12 months after baseline/randomisation.
6. Country	• UK	 Those with a high degree of applicability to a UK setting (Western Europe, North America, Australia and New Zealand)
7. Language	 English only 	English only
8. Publication date	• Published in or since 1990	Published in or since 1990
Exclusion		
9. Document type	 Conference abstracts or posters 	 Conference abstracts or posters
	 Reviews of reviews, though the reference lists were searched 	• Reviews of reviews, though the reference lists were searched for primary studies
	for primary studies	
10. Quality and data	• Study with a poor description of the methods (full report	
- •	screening only)	
	• Studies with little data on experience with WMP (full report screening only)	

Using the freely available 'Kirq' software (Reichert and Rubinson, 2011) we employed QCA to identify combinations of WMP features associated with most effective or least effective interventions. QCA enables the identification of configurations of intervention and contextual features that together form pathways to high effectiveness or, conversely, to low effectiveness (Thomas et al., 2014). The logic of QCA is based on configurational causation; that is, how do different intervention characteristics combine to form the conditions necessary for an outcome to occur? We followed the six QCA steps described by Thomas et al. (Thomas et al., 2014). For more details about our methods, see supplementary file 1.

3. Results

3.1. Description of studies

In total, 1098 references were screened for the views synthesis and 1617 references were screened for the trials synthesis (for details of the flow of studies included in the review, see Figs. 2a and 2b). Eleven studies, presented in 19 papers, were included in the views synthesis (Lewis et al., 2014; Lucas et al., 2014; Newson et al., 2013; Owen et al., 2009; Pittson, 2013; Robertson, 2009; Staniford et al., 2011; Stewart, 2008; Trigwell et al., 2011; Visram et al., 2013; Watson, 2012) and 30 intervention evaluations, reported in 24 trials, were identified for the evaluation synthesis (Resnicow et al., 2015; Janicke et al., 2008a; Broccoli et al., 2016; Backlund et al., 2011; Taylor et al., 2015; Kalavainen et al., 2011; Lochrie et al., 2013; Bocca et al., 2012; Bryant et al., 2011; Coppins et al., 2011; Estabrooks et al., 2009; Gerards et al., 2015; Golley et al., 2011b; Hughes et al., 2008; McCallum et al., 2006; Raynor et al., 2012; Stark et al., 2014; Stark et al., 2011; Taveras et al., 2015; Taveras et al., 2011; van Grieken et al., 2014; Wake et al., 2009; Wake et al., 2013; Weigel et al., 2008).

Eight views studies captured perspectives from children, ten captured parents' perspectives, and four captured providers' views (see Table 2). The WMPs discussed in the views studies varied in terms of duration, frequency, target population and content, with most

involving regular group sessions and physical activity provision; but some involving individual appointments and no activity (see supplementary file 2, Table S1, for more details about the included views studies).

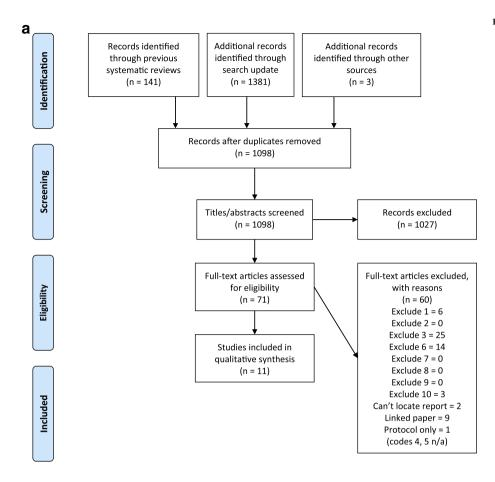
For the evaluation synthesis, a forest plot was produced to visually present the difference in BMIz change between the intervention group and the control group at 12 months follow up (Fig. 3); however only 19 interventions were presented since the information to calculate confidence intervals was unavailable for 11 (Table 3 contains the data for all 30). Five interventions met the criteria for classification as 'most effective' and 15 as 'least effective' (see Table 3). Five of the least effective interventions showed a greater reduction in BMIz at 12 months in the control group than in the intervention group, suggesting a possible harmful intervention effect. Interventions varied widely, for example, in terms of the target population, frequency, duration, delivery mode and content (see supplementary file 2, Table S2, for more details about the included intervention evaluations). Study quality varied, with studies meeting between zero and five of six criteria for low risk of bias; however there was no substantial difference in quality between the most and least effective interventions.

3.2. Views synthesis: what did those involved think about WMPs?

Analysis of children's, parents' and providers' views revealed three key WMP features that were felt to be necessary for successful weight management. These supported the development of the skills, confidence and resilience perceived by participants to be critical. The three features were:

- 1) Practical experiences, which were exemplified by showing participants *how* to change, rather than just telling them what to change.
- Family involvement, which was exemplified by creating a shared understanding and a healthy home environment; and
- 3) Social support, which was exemplified by creating a safe space in which to gain confidence and skills.

Fig. 2a. PRISMA Flow Diagram - views studies.



There did not appear to be differences in the viewpoints of children, parents and providers, although not all studies included all stakeholders nor covered all the themes. For example, children, parents and providers all appreciated a broader, more holistic approach rather than a focus just on weight loss (although only 4/8 child-focused studies covered this, and only 3 of the 4 provider studies). Table 4 below provides an overview of the three themes.

3.3. Evaluation synthesis: which combinations of characteristics created pathways to least/most effectiveness?

The QCA explored the association between the three features identified in the views synthesis through the development, testing and refinement of three models.

3.3.1. Model 1. Showing families how to change

This model intended to address *how* to deliver the three key elements of programme content in a lifestyle WMP: healthy eating, physical activity and behaviour change.

This model included three conditions: a) provision of physical activity sessions for children; b) delivery of three or more practical behaviour change strategy sessions; and c) advice on calorie intake. The first two conditions reflect key themes from the views synthesis around practical support and guidance. For some conditions, such as practical behaviour change strategies, it was clear that intensity was important. However there was insufficient evidence to specify exactly what the minimum intensity should be; only that when less than a certain number of sessions were included (in this case, two or fewer), this was insufficient. Hence for some conditions, such as practical behaviour change sessions, we have specified 'x or more' sessions. The final condition was the only condition in the models that emerged as part our assessment of the intervention descriptions for each study rather than

from the views synthesis. Whilst the importance of this component was not underscored by the views of children, parents and providers, evidence from our previous review on adult weight management had identified calorie goals as a critical feature of WMPs (Melendez et al., in press; Sutcliffe et al., in press).

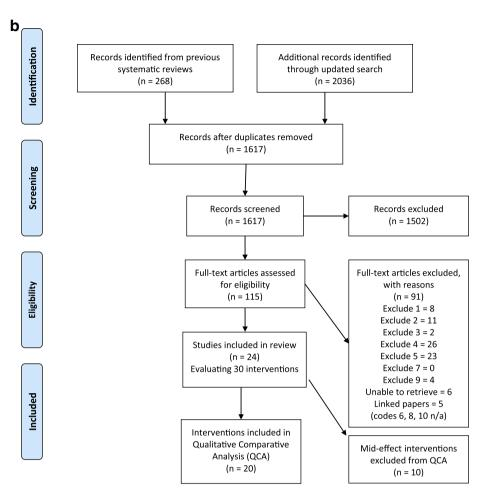
All three conditions were present in all five most effective interventions (see Table 5). That is to say, a critical pathway to effectiveness is to include all three of these components in a WMP. Conversely, inclusion of only one of these features, or disregarding all of them, formed a critical pathway to least effectiveness. Our analyses were completely consistent; that is, each pathway either included all most effective or all least effective trials.

Because QCA is a 'small-n' analysis method, observations are unlikely to include all possible combinations of conditions. These combinations are called 'logical remainders' - possible configurations for which we did not have any studies in our dataset. We hypothesise that all four logical remainders would lead to low effectiveness, since the presence of all three conditions appears to be necessary for higher effectiveness.

3.3.2. Model 2. Efforts to ensure all the family are on board

This model included three conditions: a) delivering child-friendly sessions, b) delivering three or more discussion/education sessions for both children and parents, and c) aiming to change behaviours across the whole family rather than just the participating child. The first condition reflects the need to engage the child in the WMP, for example by ensuring that materials and activities are accessible and appealing for children. Interventions were coded as child-friendly if they delivered child-only sessions, or mentioned using materials aimed at children or attempting to engage the child. The second condition addresses a need for a shared understanding of the programme by different family members. The third condition reflects the finding from the views

Fig. 2b. PRISMA Flow Diagram - intervention evalua-



synthesis that addressing the habits of the whole family and encouraging a healthy home environment are needed to support behaviour change in the child targeted by the programme.

As in the previous model, the presence of all three conditions in an intervention formed a critical pathway to effectiveness (see Table 5). In contrast, critical pathways to least effectiveness were characterised by the inclusion of only one, two or none of these three conditions. All pathways were completely consistent. We hypothesised that the one logical remainder would lead to low effectiveness, since other interventions with just one of the conditions in this model were least effective.

3.3.3. Model 3. Enable social support for both parents and children

This model built on a key theme from the views synthesis: that social support from similar others, for both parents and children, played a crucial role in successful weight management. Social support fostered motivation to attend WMPs and increased confidence and self-esteem, which in turn supported families' adoption of healthier behaviours. This model contained two conditions: a) group sessions specifically for children; and b) three or more group sessions specifically for parents. The presence of both these conditions formed a pathway to high effectiveness; the absence of either or both formed pathways to least effectiveness (see Table 5). The included interventions represented all four possible configurations; there were therefore no logical remainders. Analyses were completely consistent.

Table 6 presents a summary of the findings.

Once the QCA had been conducted and the combinations of conditions identified that were associated with the most and the least effective interventions, the ten mid-effect interventions (i.e. those achieving ≤ 0.25 change in BMIz compared to controls but greater than

- 0.05 change) were then assessed according to these criteria (Resnicow et al., 2015; Janicke et al., 2008a; Broccoli et al., 2016; Bäcklund et al., 2011; Golley et al., 2007; Taylor et al., 2015; Kalavainen et al., 2011; Lochrie et al., 2013) (two trials had two included intervention arms) (see supplementary file 2 for details of these intervention evaluations). This was to identify whether any interventions should, according to the QCA findings, be in either the most or the least effective set. This added a further layer of robustness to the findings by further testing the validity of our analysis, as well as potentially highlighting additional conditions that may be of relevance that had not previously been considered. We hypothesised that moderately effective interventions would likely be characterised by some but not all of the pathways to effectiveness for the above models.

As expected, we found that none were characterised by pathways to effectiveness for all three models. Five interventions were characterised by pathways to most effectiveness with regards to the all family onboard and the social support models, but by pathways to least effectiveness with regards to the 'how to change' model (Janicke et al., 2008a; Bäcklund et al., 2011; Golley et al., 2007; Kalavainen et al., 2011; Lochrie et al., 2013) (Janicke et al.'s family-based intervention arm). The remaining five were characterised by pathways to least effectiveness with regard to all three models (Resnicow et al., 2015; Janicke et al., 2008a; Broccoli et al., 2016; Taylor et al., 2015) (Janicke's parent-only intervention arm; both intervention arms in Resnicow et al.).

4. Discussion

This analysis identified three key mechanisms within which conditions could form pathways to effectiveness: showing families how to

Table 2
Overview of included views studies.

Study	Weight management programmes	t programmes			Number of	Number of participants		Child's gender	Additional information
	Name	Provider	Target age	Type	Children Parents/ carers	Parents/ carers	Providers	% Female	
(Lewis et al., 2014) (Lucas et al., 2014; Arai et al., 2015)	Un-named "MEND"	Community 6–16 Community 7–13		Group-based Group-based	58	33	- 29	50% 45%	39 children were aged 6–11 years, of which 19 were male 22 children interviewed were attending the programme, 9 were siblines.
(Newson et al., 2013)	Un-named		5-15	Group-based	1	14	1	Ns	
(Owen et al., 2009)	Un-named	NHS	5–18	Individual family	11^{a}	21	ı	25%	2 children aged 5-10 years; 9 aged 11-18 years
(Pittson, 2013)	"Y W8?"	NHS	8–13	Group-based	1	9	1	1	Parents interviewed: 5 children were female; 2 male. Mean age of completers: 10.6 years
(Robertson, 2009; Robertson et al., 2011) "Families for Health"	"Families for Health"	Community 7-11		Group-based	18^{a}	13	1	72%	Children's group interviews age range 7–13 years. Included 2 'normal' BMI siblings who attended the programme.
(Staniford et al., 2011)	"MEND"	Community 7-13	7–13	Group-based	10	7	6	%02	Participants include those both pre-treatment and post-treatment
(Stewart, 2008; Stewart et al., 2007; Stewart et al., 2008)	Un-named	NHS	5-11	Individual family	1	17	ı	53%	8 parents received intervention; 9 were in the control arm. 8 had 5–8 year olds; 9 had 9–11 year olds
(Trigwell et al., 2011)	"GOALS"	Community 5-13		Group-based	13^{a}	6	1	62%	Nine families with 13 children participating were involved in qualitative data collection.
(Visram et al., 2013)	"Balance It!"	NHS	4-17	Individual family 17 ^a		20 + b	16	45%	Five aged 8 years or younger, seven 9–12 year olds, eight $13 + \text{year}$ olds
(Watson, 2012; GOALS, 2013; Watson et al., 2015)	"GOALS"	Community 5–13		Group-based	39	34	I	51%	

 $^{\rm a}$ Limited children's views presented. $^{\rm b}$ Unclear number of parent participants.

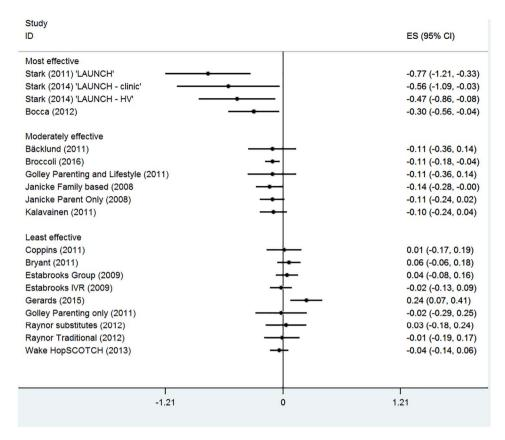


Fig. 3. Difference in change in BMIz between groups at 12 months follow up*.

*Several interventions (n = 11) were unable to be presented in this forest plot since the information to calculate confidence intervals was unavailable.

change, ensuring all the family are on board and enabling social support for parents and children. Conditions related to these mechanisms formed pathways to most effectiveness, and their absence (or partial absence) was associated with least effective interventions.

Whilst our findings must be considered developmental rather than conclusive, as we cannot be certain that we have been able to identify all critical features of child WMPs, concurrence with the broad recommendations of the NICE guidance (National Institute for Health and Clinical Excellence (NICE), 2013) and the findings of existing systematic reviews underscores their validity (Colquitt et al., 2016; Loveman et al., 2015; Morgan et al., 2013; Peirson et al., 2015; Upton et al., 2014; Whitlock et al., 2010; Lachal et al., 2013; Brown et al., 2015; Greaves et al., 2011; Kothandan, 2014; Oude Luttikhuis et al., 2009; Bond et al., 2011; An et al., 2009; Martin et al., 2013; Chaplais et al., 2015). Moreover, whilst further work may help to refine and build on the theories presented, the particular value of this methodological approach is that it was able to offer a more nuanced understanding about mechanisms and programme features that appear to be important. For all three aspects of programmes (physical activity, healthy eating and behaviour change), practical approaches were critical. For example, rather than simply advising that more physical activity should be undertaken, all of the most effective programmes included the delivery of sessions where children participated in physical activities together. Physical activity sessions were found to be vital for giving children both skills and confidence in, as well as enjoyment of, physical activity.

Others have also concluded that programmes should target the whole family, rather than the child or parent only (Morgan et al., 2013; Oude Luttikhuis et al., 2009). Our analysis found that not only was it important to involve both parent and child, but that programmes should focus on changing the behaviours of the whole family rather than the target child alone. Involving both parent and child allows both to have some ownership of the behavioural changes and both to develop confidence and skills. Furthermore, as demonstrated in the third

model, involving both would provide them with access to peer social support. Focusing on the whole family would be more likely to lead to a change in the home environment e.g. foods available at home. A review by Cislak et al. confirmed that family behaviours, such as whether parents and siblings ate lots of healthy or unhealthy foods, were associated with children's food intake (Cislak et al., 2011).

The context within which overweight children and their families live, can help to hypothesise explanations for some of the findings. The views synthesis highlighted a context of bullying and stigma that has also been noted in other studies (Rankin et al., 2016; Williams et al., 2013). Social support for children may therefore be critical; whilst parents require support in their role as parental authority and role model, as well as having responsibility for shaping the home environment.

4.1. Strengths and limitations

The QCA method complements the overarching findings from metaanalyses by making use of the inherent variance in intervention content, context and outcomes to answer a different question to that posed by previous reviews, i.e. rather than 'what works, on average', this review aimed to explore the critical features of WMPs for children to understand the mechanisms through which interventions have the impact that they do.

In addition, there are several strengths arising from our methods that enable us to have confidence in our findings. Firstly, the QCA was underpinned by the experiential evidence that emerged from the views synthesis; it therefore adds face validity in relation to what children, parents and providers have said about their experiences of WMPs. Secondly, we conducted two analyses for each model, in order to examine not only pathways to most effective interventions to identify how to maximise effectiveness, but also pathways to least effective interventions to identify WMP approaches and components to avoid. This was crucial given the limited number of most effective studies. Finally,

Table 3 Overview of intervention contexts and outcomes (n = 30).

nterventions	BMIz difference ^a	BMIz reference population used	Country of study	Age & BMI eligibility criteria	
Most effective interventions					
'Launch'	- 0.77	USA 2000	USA	2–5 years, BMI 95–99th	
(Stark et al., 2011) 'Sea Lion Club'	- 0.60	Germany 2001	Germany	7–15 years, BMI > 90th	
(Weigel et al., 2008) 'LAUNCH 2' (clinic arm)	- 0.56	USA 2000	USA	2-5 years, 95-99th	
(Stark et al., 2014) 'LAUNCH 2' (HV arm)	- 0.47	USA 2000	USA	2-5 years, 95-99th	
(Stark et al., 2014) GECKO-outpatients clinic study (Bocca et al., 2012; Bocca et al., 2014)	- 0.30	The Netherlands 1996/7	The Netherlands	3–5 years, BMI-z > 1.1	
Mid-effect interventions					
'BMI ² ' (provider plus RD arm)	- 0.18	USA 2011 ^b	USA	2–8 years, BMI 85–97th	
(Resnicow et al., 2015) 'BMI2' (provider-only arm)	- 0.14	USA 2011 ^b	USA	2–8 years, BMI 85–97th	
(Resnicow et al., 2015) 'Pediatric weight management'(family-based arm) (Janicke et al., 2008a; Janicke, 2013; Janicke	- 0.14	n/s	USA	8–14 years, BMI > 85th	
et al., 2008b) 'Pediatric weight management'(parent-only arm) (Janicke et al., 2008a; Janicke, 2013; Janicke et al., 2008b)	- 0.11	n/s	USA	8–14 years, BMI > 85th	
'Pediatrician-led motivational interviewing' (Broccoli et al., 2016)	- 0.11	n/s	Italy	4–7 years, BMI 85–94th	
(Davoli et al., 2013) Family-based lifestyle intervention (Bäcklund et al., 2011)	- 0.11	Sweden 2000	Sweden	8–12 years, age- and gender-adjusted BMI of \geq 25 kg m^2	
(Waling et al., 2012; Waling et al., 2010) "Triple P lifestyle'(triple P and lifestyle education arm) (Golley et al., 2007; Golley et al., 2011a; Golley	- 0.11	UK 1990	Australia	6–9 years, overweight or obese according to IOTF by BMIz ≤ 3.5	
et al., 2011b) 'MInT' (Taylor et al., 2015)	- 0.11	USA 2000	New Zealand	4–8 years, BMI ≥ 85th	
'Family-centered group Program '(Kalavainen et al., 2011; Kalavainen	- 0.10	UK 1996	Finland	7-9 years, weight for height 120-200%	
et al., 2007) 'Committed to kids' (Lochrie et al., 2013)	- 0.10	n/s	USA	8–11 years, with BMI ≥ 85th	
east effective interventions					
'High five for kids' (Taveras et al., 2011)	- 0.05	n/s	USA	2–6.9 years, BMI \geq 95th percentile or BMI 85th to 9 percentile if \geq 1 parent was overweight (BMI \geq 25)	
'Individualised family coaching' (Taveras et al., 2015) (Taveras et al., 2013)	- 0.05	USA 2000	USA	6–12 years, BMI ≥ 90th	
'HopSCOTCH' (Wake et al., 2013) (Wake et al., 2013) (Wake et al., 2012; Lycett et al., 2014)	- 0.05	n/s	Australia	3–10 years, BMI > 95th	
'Be active, eat right' (van Grieken et al., 2014)	- 0.04	n/s	The Netherlands	5 years; overweight but not obese	
(van Grieken et al., 2013) 'SCOTT trial' (Hughes et al., 2008)	- 0.04	UK 1990	UK	5–11 years, BMI ≥ 98th	
(Stewart et al., 2005) 'Family connections' (interactive voice response arm)	- 0.02	USA 2000	USA	8–12 years, BMI > 85th	
(Estabrooks et al., 2009) 'Triple P lifestyle'(parenting only arm) (Golley et al., 2007)	- 0.02	UK 1990	Australia	6–9 years, overweight or obese according to IOTF by BMIz ≤ 3.5	
(Golley et al., 2011a; Golley et al., 2011b) 'Leap' (McCallym et al., 2006)	- 0.02	UK 1990	Australia	5–9 years, classified as overweight/mildly obese	
(McCallum et al., 2006) 'Pediatric obesity primary care guidelines '(traditional arm)	- 0.01	USA 2000	USA	according to IOTF 4–9 years, BMI ≥ 85th	
(Raynor et al., 2012) 'Family project' (Coppins et al., 2011)	- 0.01	UK 1990	UK	6–14 years, BMI > 91st centile	
(Soppins Ct ai., 2011)	0.02	USA 2000	Australia	5–9 years classified as overweight/mildly obese	

Table 3 (continued)

Interventions	BMIz difference ^a	BMIz reference population used	Country of study	Age & BMI eligibility criteria
'Pediatric obesity primary care guidelines'(substitutes arm) (Raynor et al., 2012)	0.03	USA 2000	USA	4–9 years, BMI ≥ 85th
'Family connections' (group arm) (Estabrooks et al., 2009)	0.04	USA 2000	USA	8–12 years; BMI > 85th
'Watch-it' (Bryant et al., 2011) (Rudolf et al., 2006)	0.06	UK 1990	UK	8–16 years; BMI > 98th
'GO4fit' (Gerards et al., 2015)	0.24	The Netherlands 1996/7	The Netherlands	4–8 years, overweight or obese

^a Mean difference in the change in BMIz at 12 months between intervention and control group.

Theme	Example view
1. Learning how to change : Practical experiences that show you how to change, not only "It wasn't just like 'you need to do more exercise and you need to eat better' – it actual Practical experiences, as opposed to didactic information giving, were valued:	
Practical experiences, as opposed to didactic minimation giving, were valued. Practical physical activity sessions were widely and emphatically praised for giving children confidence and enabling them to experience enjoyment of being active.	"The team games were good. Boost their confidence to join in with their mates. Cause some of these kids are really isolated so they need team sports to encourage them to join in" Parent, (Pittson, 2013) p177
Practical and interactive healthy eating sessions were also highly valued such as cooking or tasting foods, and visual approaches, e.g. to illustrate portion size.	"The portion sizes [session] was very good. We are eating way too much of everything and need to cut down." Parent, (Robertson, 2009) (p455) "The best bit I liked was making the bread." Child, (Robertson, 2009) (p326)
Practical health behaviour change strategies such as goals, monitoring or parenting skills, were also felt to be helpful.	"The challenge charts you gave us, he loved it, loved it. Yeah he absolutely thought that was brilliant, and it was competition cause his brother joined in" Parent (Pittson, 2013) (p176)
2. Getting all the family 'on-board': Shared understanding and a healthy home environme "They've got to have the support of the others in the family otherwise it's almost impost One key impediment to change was felt to be other family members both within the home and in relation to extended family and friends. Engaging the wider family was felt to enable:	
Shared understanding across family members	Providers valued the active involvement of parents and carers and saw a family approach as crucial: "I think that's key because if you don't change the parents, then nothing changes at home" Provider (Lucas et al., 2014) p7
Shared responsibility for making changes	"How can I tell her "this is what you need to do" if she's not seeing me do it" Parent (Watson, 2012) p118 "children are more aware nowadays, none of us like being told to do things and so it was like forming a partnership and it worked" parent (Stewart, 2008) p166
The creation of a healthy home environment	"At home we've had different fruit in our house in our fruit bowl and we've had less chocolate" child (Watson, 2012) p124
Social support: a safe space with similar others in which to gain confidence and skills "finding out you weren't alone in this [] having an open forum to say my kid does th Families were emphatic about group sessions which provided a positive contrast to experiences of prejudice and bullying.	at too, cause you feel so guilty" Parent (Pittson, 2013) p177 "Coming here with other children similar to himself and getting to speak to other parents dealing with like the same issues is really helpful for us." Parent (Staniford et al., 2011) p236 "I found them fun because I was surrounded by different people who were in the situation that I was in" Child (female) (Lucas et al., 2014) p8
In particular group sessions were described as having a positive impact on children's confidence, which was described as fundamental to both initiation and maintenance of health behaviour changes.	"I think I'm glad I stayed at it because I've made more friends and confidence has built up a bitand it's easier to talk to people because they don't tell you to go away or you know 'you're not fit to be with us because so and so and how you look' but they actually go 'oh hi, how are you today? And 'do you want to come and join us'' child (Watson, 2012) p123

our findings concur with previous reviews, but offer more fine-grained evidence than is possible through a meta-analysis. Nevertheless, there were limitations of this analysis, particularly related to the studies included.

As with any review, this analysis was limited by the evidence-base available. Notably, there was a lack of views studies and few trials

^b BMIz calculated by study team based on BMI percentile. BMI percentile calculated using CDC BMI percentile calculator 2011.

Table 5Configurations represented in the three QCA models.

Conditions in 1	nodel		No. most effective interventions	No. least effective interventions
1. How to cha	nge model			
Child	3 + practical	Calorie		
physical	behaviour	intake advice		
activity	change			
sessions	strategy			
	sessions			
Absent	Absent	Absent	0	9
Absent	Present	Absent	0	4
Present	Absent	Absent	0	2
Present	Present	Present	5	0
Absent	Absent	Present	O ^a	O ^a
Absent	Present	Present	0^a	0 ^a
Present	Absent	Present	0^a	0 ^a
Present	Present	Absent	0^a	0 ^a
Child- friendly	Aim to change	education/		
•	on board model	3 +		
friendly	change	education/		
sessions	behaviour of	discussion		
	the whole	sessions for		
	family	children and		
		for parents		
Absent	Absent	Absent	0	1
Absent	Present	Absent	0	5
Absent	Present	Present	0	5
Present	Absent	Absent	0	1
Present	Absent	Present	0	2
Present	Present	Absent	0	1
Present	Present	Present	5	0
Absent	Absent	Present	O ^a	O ^a
3. Social supp				
Child group	3 + parent			
sessions	group			
41 .	sessions			
Absent	Absent		0	9
Absent	Present		0	4
Present	Absent		0	2
Present	Present		5	0

^a Logical remainders.

relating to pre-school WMPs. Furthermore, the quality of the studies and their associated intervention descriptions were often poor and few interventions met the criteria for 'most effective'. These limitations have been noted previously (Colquitt et al., 2016; Loveman et al., 2015; Peirson et al., 2015; National Institute for Health and Clinical

Table 6
Summary of overall findings.

Excellence (NICE), 2013). Nevertheless, the qualitative evidence focused on the same age group as most of the studies in the least effective set. A further strength of the analysis was that the evidence from the sets of most and least effective interventions mirror each other (i.e. where least effective interventions were characterised by the absence of certain conditions, most effective interventions were characterised by their presence). As such, it seems that the findings could apply to both pre-school and primary-school aged children.

We recommend that future primary research explores the mechanisms by which provider-set energy goals may have an impact within WMPs and what role, if any, negotiated goals should play and what intensity of different activities is most effective. Our study findings support the research recommendations set out in the NICE guidance, i.e. the use of BMIz as a standardised outcome measure, a minimum follow-up period of 12 months post-baseline, qualitative process evaluations and more research targeting pre-school children (National Institute for Health and Clinical Excellence (NICE), 2013). Finally, we recommend that intervention evaluations improve their intervention descriptions, for example using the TIDieR checklist (Hoffman et al., 2014).

5. Conclusion

This analysis identified three key mechanisms perceived by children, parents and providers to support health behaviour change and found that these were fostered by most effective interventions and were not fostered by least effective interventions. Thus, future service provision should aim to ensure that families are not just told what to change but *shown how* to change, that the whole family is on board with the programme, and that there are opportunities for parents and children to receive social support.

Acknowledgments

The authors would like to thank Jamie Blackshaw, Vicki Coulton, Louisa Ells, Rachel Manners and Anna Lucas from Public Health England for their helpful advice.

Funding

This work was supported by Public Health England (000027240).

Conflict of Interest

The authors declare there is no conflict of interest.

Critical feature components	Example programme content
Showing families how to change • Physical activity sessions for children	"Lessons on physical activity (alternating swimming and indoor sports)" (56) p. 372
3 + sessions on practical behaviour change	"[Parents] were also taught stimulus control strategies, such as setting up the food environment to encourage healthy
strategies	eating by eliminating high calorie/low nutrient foods and having fruits and vegetables in the home." (50) p. 135
Advice on calorie intake	"A normocaloric diet was advised based on the required daily intake for this age group" (40) p. 1110
Getting all the family on board	
• Designed to be child friendly	"Children were seen concurrently in a group format. They received nutrition education through games and art activities, tried new foods during a structured meal, and completed 15 min of moderate to vigorous activity." (50) p. 135
 Aimed to change behaviour of the whole family 	"Parents were taught to change family attitudes toward healthy eating and physical activity"(40) p. 1110
 3 + discussion/education sessions for children and for parents 	"12 weekly sessions, alternating between group-based clinic sessions (parent and child concurrent groups), and individual home visits" (49) p. 1003
Social support	
• Sessions for groups of children	"Motor skills were taught, and sessions were aimed at having fun during exercise, thereby improving the child's well being." (40) p. 1110
 3 + group sessions for parents 	"Parental support was provided separately at monthly meetings and feedback discussions of up to 2 h" (56) p. 371

Appendix A. Supplementary data

Supplementary data to this article can be found online at http://dx. doi.org/10.1016/j.ypmed.2017.08.025.

References

- An, J.Y., Hayman, L.L., Park, Y.S., Dusaj, T.K., Ayres, C.G., 2009. Web-based weight management programs for children and adolescents: a systematic review of randomized controlled trial studies. Adv. Nurs. Sci. 32 (3), 222–240.
- Arai, L., Panca, M., Morris, S., Curtis-Tyler, K., Lucas, P., Roberts, H., 2015. Time, monetary and other costs of participation in family-based child weight management interventions: qualitative and systematic review evidence. PLoS One 10 (4).
- Bäcklund, C., Sundelin, G., Larsson, C., 2011. Effects of a 2-year lifestyle intervention on physical activity in overweight and obese children. Adv. Physiother. 13, 97–109.
- Bocca, G., Corpeleijn, E., Stolk, R., Sauer, P., 2012. Results of a multidisciplinary treatment program in 3-year-old to 5-year-old overweight or obese children: a randomized controlled clinical trial. Arch. Pediatr. Adolesc. Med. 166 (12), 1109–1115.
- Bocca, G., Corpeleijn, E., van den Heuvel, E.R., Stolk, R.P., Sauer, P.J.J., 2014. Three-year follow-up of 3-year-old to 5-year-old children after participation in a multidisciplinary or a usual-care obesity treatment program. Clin. Nutr. 33, 1095–1100.
- Bond, M., Wyatt, K., Lloyd, J., Taylor, R., 2011. Systematic review of the effectiveness of weight management schemes for the under fives. Obes. Rev. 12 (4), 242–253.
- Broccoli, S., Davoli, A.M., Bonvicini, L., Fabbri, A., Ferrari, E., Montagna, G., et al., 2016. Motivational interviewing to treat overweight children: 24-month follow-up of a randomized controlled trial. Pediatrics 137 (1).
- Brown, T., Smith, S., Bhopal, R., Kasim, A., Summerbell, C., 2015. Diet and physical activity interventions to prevent or treat obesity in South Asian children and adults: a systematic review and meta-analysis. Int. J. Environ. Res. Public Health 21 (1), 566–594.
- Bryant, M., Farrin, A., Christie, D., Jebb, S.A., Cooper, A.R., Rudolf, M., 2011. Results of a feasibility randomised controlled trial (RCT) for WATCH IT: a programme for obese children and adolescents. Clin. Trials 8 (6), 755–764.
- Chaplais, E., Naughton, G., Thivel, D., Courteix, D., Greene, D., 2015. Smartphone interventions for weight treatment and behavioral change in pediatric obesity: a systematic review. Telemed. J. E Health 21 (10), 822–830.
- Cislak, A., Safron, M., Pratt, M., Gaspar, T., Luszczynska, A., 2011. Family-related predictors of body weight and weight-related behaviours among children and adolescents: a systematic umbrella reviewcch_1285 321..331. Child Care Health Dev. 38 (3). 321–331.
- Colquitt, J.L., Loveman, E., O'Malley, C., Azevedo, L.B., Mead, E., Al-Khudairy, L., et al., 2016. Diet, physical activity, and behavioural interventions for the treatment of overweight or obesity in preschool children up to the age of 6 years. Cochrane Database Syst. Rev. 2016 (Issue 3).
- Coppins, D.F., Margetts, B.M., Fa, J.L., Brown, M., Garrett, F., Huelin, S., 2011. Effectiveness of a multi-disciplinary family-based programme for treating childhood obesity (The Family Project). Eur. J. Clin. Nutr. 65 (8), 903–909.
- Craig, P., Dieppe, P., Macintyre, S., Michie, S., Nazareth, I., Petticrew, M., 2008. Developing and evaluating complex interventions: the new Medical Research Council guidance. BMJ 337, a1655.
- Davoli, A.M., Broccoli, S., Bonvicini, L., Fabbri, A., Ferrari, E., D'Angelo, S., et al., 2013.
 Pediatrician-led motivational interviewing to treat overweight children: an RCT.
 Pediatrics 132 (e1236–e46).
- De Meur, G., Gottcheiner, A., 2009. The logic and assumptions of MDSO–MSDO designs. In: Byrne, D., Ragin, C. (Eds.), The SAGE Handbook of Case-Based Methods London. Sage.
- Ells, L., 2016. Personal Communication.
- Estabrooks, P., Shoup, J., Gattshall, M., Dandamudi, P., Shetterly, S., Xu, S., 2009. Automated telephone counseling for parents of overweight children. Am. J. Prev. Med. 36 (1), 35–42 (e2).
- Ford, A.L., Hunt, L.P., Cooper, A., Shield, J.P., 2010. What reduction in BMI SDS is required in obese adolescents to improve body composition and cardiometabolic health? Arch. Dis. Child. 95 (4), 256–261.
- Gemmell, T., 2013. Childhood Obesity: The Perceptions & Experiences of Overweight Children & their Parents. Manchester University, Manchester.
- Gerards, S.M.P.L., Dagnelie, P.C., Gubbels, J.S., Vvan BS, Hamers F.J.M., MWJ, Jansen, et al., 2015. The effectiveness of lifestyle triple P in the Netherlands: a randomized controlled trial. PLoS One 10 (Electronic Resource).
- GOALS, 2013. 10 Years on What Have We Learned about Lifestyle Approaches to Child Weight Management? Final Project Report. Liverpool John Moores University, Liverpool.
- Golley, R.K., Hendrie, G.A., Slater, A., Corsini, N., 2011a. Interventions that involve parents to improve children's weight-related nutrition intake and activity patterns – what nutrition and activity targets and behaviour change techniques are associated with intervention effectiveness? Obes. Rev. 12, 114–130.
- Golley, R.K., Magarey, A.M., Baur, L.A., Steinbeck, K.S., Daniels, L.A., 2007. Twelve-month effectiveness of a parent-led, family-focused weight-management program for prepubertal children: a randomized, controlled trial. Pediatrics 119 (3), 517–525.
- Golley, R.K., Magarey, A.M., Daniels, L.A., 2011b. Children's food and activity patterns following a six-month child weight management program. Int. J. Pediatr. Obes. 6 (5–6), 409–414.
- Greaves, C., Sheppard, K., Abraham, C., Hardeman, W., Roden, M., Evans, P., et al., 2011.

 Systematic review of reviews of intervention components associated with increased effectiveness in dietary and physical activity interventions. BMC Public Health 11,

119

- Higgins, J.P.T., Altman, D.G., Sterne, J.A.C., 2011. On Behalf of the Cochrane Statistical Methods Group and the Cochrane Bias Methods Group. Capter 8: Assessing Risk of Bias in Included Studies. In: JPT, Higgins, Green, S. (Eds.), Cochrane Handbook for Systematic Reviews of Interventions, Version 510. John Wiley & Sons, New York.
- Hoffman, T.C., Glasziou, P.P., Boutron, I., Milne, R., Perera, R., Moher, D., et al., 2014. Better reporting of interventions: template for intervention description and replication (TIDieR) checklist and guide. BMJ 348, g1687.
- Hughes, A.R., Stewart, L., Chapple, J., McColl, J.H., Donaldson, M.D.C., Kelnar, C.J.H., et al., 2008. Randomized, controlled trial of a best-practice individualized behavioral program for treatment of childhood overweight: Scottish Childhood Overweight Treatment Trial (SCOTT). Pediatrics 121 (3) (e539–e46).
- Janicke, D., Sallinen, B., Perri, M., Lutes, L., Huerta, M., Silverstein, J., et al., 2008a. Comparison of parent-only vs family-based interventions for overweight children in underserved rural settings. Arch. Pediatr. Adolesc. Med. 162 (12), 1119.
- Janicke, D.M., 2013. Treatment of pediatric obesity using a parent-only approach: a case example. Health Psychol. 32 (3), 345–350.
- Janicke, D.M., Sallinen, B.J., Perri, M.G., Lutes, L.D., Silverstein, J.H., Huerta, M.G., et al., 2008b. Sensible Treatment of Obesity in Rural Youth (STORY): design and methods. Contemp. Clin. Trials 29, 270–280.
- Kader, M., Sundblom, E., Elinder, L.S., 2015. Effectiveness of universal parental support interventions addressing children's dietary habits, physical activity and bodyweight: a systematic review. Prev. Med. 77, 52–67.
- Kalavainen, M., Korppi, M., Nuutinen, O., 2011. Long-term efficacy of group-based treatment for childhood obesity compared with routinely given individual counselling. Int. J. Obes. Relat. Metab. Disord. 35 (4), 530–533.
- Kalavainen, M.P., Korppi, M.O., Nuutinen, O.M., 2007. Clinical efficacy of group-based treatment for childhood obesity compared with routinely given individual counseling. Int. J. Obes. 31, 1500–1508.
- Klesges, L.M., Williams, N.A., Davis, K.S., Buscemi, J., Kitzmann, K.M., 2012. External validity reporting in behavioral treatment of childhood obesity: a systematic review. Am. J. Prev. Med. 42 (2), 185–192.
- Kothandan, S., 2014. School based interventions versus family based interventions in the treatment of childhood obesity a systematic review. Arch. Public Health. 72 (1), 3.
- Lachal, J., Orri, M., Speranza, M., Falissard, B., Lefevre, H., Moro, M.R., et al., 2013.
 Qualitative studies among obese children and adolescents: a systematic review of the literature. Obes. Rev. 14 (5), 351–368.
- Lewis, K., Fraser, C., Manby, M., 2014. 'Is it worth it?' A qualitative study of the beliefs of overweight and obese physically active children. J. Phys. Act. Health 11, 1219–1224.
- Lochrie, A.S., Wysocki, T., Hossain, J., et al., 2013. The effects of a family-based intervention (FBI) for overweight/obese children on health and psychological functioning. Clin. Pract. Pediatr. Psychol. 1, 159–170.
- Loveman, E., Al-Khudairy, L., Johnson, R.E., Robertson, W., Colquitt, J.L., Mead, E.L., et al., 2015. Parent-only interventions for childhood overweight or obesity in children aged 5 to 11 years. Cochrane Database Syst. Rev. 2015 (Issue 12).
- Lucas, P.J., Curtis-Tyler, K., Arai, L., Stapley, S., Fagg, J., Roberts, H.M., 2014. What works in practice: user and provider perspectives on the acceptability, affordability, implementation, and impact of a family based intervention for child overweight and obesity delivered at scale. BMC Public Health 14 (614) (doi: 101186/1471-2458-14-614. PMID: 24938729).
- Lycett, K., Wittert, G., Gunn, J., Hutton, C., Clifford, S.A., Wake, M., 2014. The challenges of real-world implementation of web-based shared care software: the HopSCOTCH shared-care obesity trial in children. BMC Med. Inform. Decis. Mak. 14, 61.
- Martin, J., Chater, A., Lorencatto, F., 2013. Effective behaviour change techniques in the prevention and management of childhood obesity. Int. J. Obes. 37 (10), 1287–1294.
- McCallum, Z., Wake, M., Gerner, B., Baur, L.A., Gibbons, K., Gold, L., et al., 2006. Outcome data from the LEAP (Live, Eat and Play) trial: a randomized controlled trial of a primary care intervention for childhood overweight/mild obesity. Int. J. Obes. Relat. Metab. Disord. 630–636.
- Melendez-Torres G.J., Sutcliffe K., Burchett H.E.D., Rees, R., Richardson M., Thomas J., Weight management programmes: re-analysis of a systematic review to identify pathways to effectiveness, Health Expec., in preparation.
- Morgan, F., Weightman, A., Whitehead, S., Brophy, S., Morgan, H., Turley, R., et al., 2013. Managing overweight and obesity among children and young people: lifestyle weight management services. In: Review 1: Effectiveness and Cost Effectiveness of Lifestyle Weight Management Services for Children and Young People. NICE, London.
- Must, A., Anderson, S., 2006. Body mass index in children and adolescents: considerations for population-based applications. Int. J. Obes. 30, 590–594.
- National Institute for Health and Clinical Excellence (NICE), 2013National Institute for Health and Clinical Excellence (NICE. Weight management: lifestyle services for overweight or obese children and young people. In: Public Health Guideline PH47.
- Newson, L., Povey, R., Casson, A., Grogan, S., 2013. The experiences and understandings of obesity: families' decisions to attend a childhood obesity intervention. Psychol. Health 28, 1287–1305.
- Oude Luttikhuis, H., Baur, L., Jansen, H., Shrewsbury, V., O'Malley, C., Stolk, R., et al., 2009. Interventions for treating obesity in children. Cochrane Database Syst. Rev.
- Owen, S.E., Sharp, D., Shield, J.P., Turner, K.M., 2009. Childrens' and parents' views and experiences of attending a childhood obesity clinic: a qualitative study. Primary Health Care Research & Development. 10 (03), 236–344.
- Peirson, L., Fitzpatrick-Lewis, Morrison, K., Warren, R., Ali, M.U., Raina, P., 2015.
 Treatment of overweight and obesity in children and youth: a systematic review and meta-analysis. CMAJ Open. 3 (1).
- Pittson, H., 2013. Development of a Family-based Treatment Programme for Childhood Obesity Using Intervention Mapping Methods. Coventry University in collaboration with Shropshire Community Health NHS Trust, Coventry.
- Rankin, J., Matthews, L., Cobley, S., Han, A., Sanders, R., Wiltshire, H.D., et al., 2016.

- Psychological consequences of childhood obesity: psychiatric comorbidity and prevention. Adolescent Health, Medicine and Therapeutics. 7, 125–146.
- Raynor, H.A., Osterholt, K.M., Hart, C.N., Jelalian, E., Vivier, P., Wing, R.R., 2012. Efficacy of US paediatric obesity primary care guidelines: two randomized trials. Pediatric Obesity. 7 (1), 28–38.
- Rees, R., Oliver, K., Woodman, J., Thomas, J., 2011. The views of young children in the UK about obesity, body size, shape and weight: a systematic review. BMC Public Health 11 (1), 188.
- Reichert, C., Rubinson, C., 2011. Kirq (QCA software). University of Houston, Houston, Texas, USA.
- Resnicow, K., McMaster, F., Bocian, A., Harris, D., Zhou, Y., Snetselaar, L., et al., 2015. Motivational interviewing and dietary counseling for obesity in primary care: an RCT. Pediatrics 135 (4), 649–657.
- Robertson, W., 2009. An Evaluation of 'Families for Health': A new Family-based
 Intervention for the Management of Childhood Obesity. University of Warwick,
 Warwick.
- Robertson, W., Thorogood, M., Inglis, N., Grainger, C., Stewart-Brown, S., 2011. Two-year follow-up of the 'families for health' programme for the treatment of childhood obesity. Child Care Health Dev. 38 (2), 229–236.
- Rudolf, M., Christie, D., McElhone, S., Dixey, R., Walker, J., Wellings, C.W.A.T.C.H.I.T., 2006. A community based programme for obese children and adolescents. Arch. Dis. Child. 91, 736–739.
- Seburg, E., Olson-Bullis, B., Bredeson, D., Hayes, M., Sherwood, N.A., 2015. Review of primary care-based childhood obesity prevention and treatment interventions. Curr. Obes. Rep. 4 (2), 157–173.
- Staniford, L.J., Breckon, J.D., Copeland, R.J., Hutchison, A., 2011. Key stakeholders' perspectives towards childhood obesity treatment: a qualitative study. J. Child Health Care 15 (3), 230–244.
- Stark, L.J., Clifford, L.M., Towner, E.K., Filigno, S.S., Zion, C., Bolling, C., et al., 2014. A pilot randomized controlled trial of a behavioral family-based intervention with and without home visits to decrease obesity in preschoolers. J. Pediatr. Psychol. 1001–1012.
- Stark, L.J., Spear, S., Boles, R., Kuhl, E., Ratcliff, M., Scharf, C., et al., 2011. A pilot randomized controlled trial of a clinic and home-based behavioral intervention to decrease obesity in preschoolers. Obesity.
- Stewart, L., 2008. Randomised Controlled Trial of a Novel Dietetic Treatment for Childhood Obesity and a Qualitative Study of Parents' Perceptions of Dietetic Treatment, University of Glasgow.
- Stewart, L., Chapple, J., Hughes, A.R., Poustie, V., Reilly, J.J., 2007. Parents' journey through treatment for their child's obesity: a qualitative study. Arch. Dis. Child. 93, 35–39.
- Stewart, L., Chapple, J., Hughes, A.R., Poustie, V., Reilly, J.J., 2008. The use of behavioural change techniques in the treatment of paediatric obesity: qualitative evaluation of parental perspectives on treatment. J. Hum. Nutr. Diet. 21, 464–473.
- Stewart, L., Houghton, J., Hughes, A.R., Pearson, D., Reilly, J.J., 2005. Dietetic management of pediatric overweight: development and description of a practical and evidence-based behavioral approach. J. Am. Diet. Assoc. 105 (11), 1810–1815.
- Strauss, A., Corbin, J.M., 1990. Basics of Qualitative Research: Grounded Theory Procedures and Techniques. Sage Publications.
- Sutcliffe, K., Richardson, M., Rees, R., Melendez-Torres, G.J., Stansfield, C., Thomas, J., 2016. What are the Critical Features of Successful Tier 2 Weight Management Programmes?: A Systematic Review to Identify the Programme Characteristics, and Combinations of Characteristics, That are Associated with Successful Weight Loss. EPPI-Centre, UCL, London.
- Sutcliffe K., Melendez-Torres G.J., Burchett H.E.D., Richardson M., Rees R., Thomas J., The importance of service users' perspectives: a systematic review of qualitative evidence reveals overlooked critical features of weight management programmes, Health Expect., in preparation.
- Taveras, E.M., Gortmaker, S.L., Hohman, K.H., et al., 2011. Randomized controlled trial to improve primary care to prevent and manage childhood obesity: the High Five for Kids study. Arch. Pediatr. Adolesc. Med. 165, 714–722.
- Taveras, E.M., Marshall, R., Horan, C.M., Gillman, M.W., Hacker, K., Kleinman, K.P., et al., 2013. Rationale and design of the STAR randomized controlled trial to accelerate adoption of childhood obesity comparative effectiveness research. Contemp. Clin. Trials 34, 101–108.

Taveras, E.M., Marshall, R., Kleinman, K.P., Gillman, M.W., Hacker, K., Horan, C.M., et al., 2015. Comparative effectiveness of childhood obesity interventions in pediatric primary care: a cluster-randomized clinical trial. JAMA Pediatr. 169, 535–542.

- Taylor, R.W., Cox, A., Knight, L., Brown, D.A., Meredith-Jones, K., Haszard Jillian, J., et al., 2015. A tailored family-based obesity intervention: a randomized trial. Pediatrics 136, 282–289.
- Thomas, J., Harden, A., 2008. Methods for the thematic synthesis of qualitative research in systematic review. BMC Med. Res. Methodol. 8, 45.
- Thomas, J., O'Mara-Eves, A., Brunton, G., 2014. Using qualitative comparative analysis (QCA) in systematic reviews of complex interventions: a worked example. Systematic Reviews. 3 (1), 1–14.
- Trigwell, J., Watson, P.M., Murphy, R., Stratton, G., Cable, N.T., 2011. Addressing Childhood Obesity in Black and Racial Minority (BRM) Populations in Liverpool: Project Report. Liverpool John Moores University and Liverpool Health Inequalities Research Institute, Liverpool, pp. 2011.
- Turley, R., Weightman, A., Halstead, E., Morgan, H., Morgan, F., Noyes, J., et al., 2013. Managing overweight and obesity among children and young people: lifestyle weight management services. In: Review 2: The Barriers and Facilitators to Implementing Lifestyle Weight Management Programmes for Children and Young People. NICE, London.
- Upton, P., Taylor, C., Erol, R., Upton, D., 2014. Family-based childhood obesity interventions in the UK: a systematic review of published studies. Community Pract. 84 (5), 25–29.
- van Grieken, A., Carry, M.R., Lydian, V., Caspar, W.N.L., Remy, A.H., Hein, R., 2014.
 Promotion of a healthy lifestyle among 5-year-old overweight children: health behavior outcomes of the 'Be active, eat right' study. BMC Public Health 14, 59.
- van Grieken, A., Veldhuis, L., Renders, C.M., Borsboom, G.J., van der Wouden, J.C., Hirasing, R.A., et al., 2013. Population-based childhood overweight prevention: outcomes of the 'be active, eat right' study. PLoS One 8 (5), e65376.
- Visram, S., Hall, T.D., Geddes, L., 2013. Getting the balance right: qualitative evaluation of a holistic weight management intervention to address childhood obesity. J. Public Health 35, 246–254.
- Wake, M., Baur, L.A., Gerner, B., Gibbons, K., Gold, L., Gunn, J., et al., 2009. Outcomes and costs of primary care surveillance and intervention for overweight or obese children: the LEAP 2 randomised controlled trial. BMJ 339 ((sep03 2):b3308-b).
- Wake, M., Lycett, K., Clifford, S.A., et al., 2013. Shared care obesity management in 3–10 year old children: 12 month outcomes of HopSCOTCH randomised trial. BMJ 346, f3092.
- Wake, M., Lycett, K., Sabin, M.A., Gunn, J., Gibbons, K., Hutton, C., et al., 2012. A shared-care model of obesity treatment for 3–10 year old children: protocol for the HopSCOTCH randomised controlled trial. BMC Pediatr. 12, 39.
- Waling, M., Lind, T., Hernell, O., Larsson, C.A., 2010. One-year intervention has modest effects on energy and macronutrient intakes of overweight and obese Swedish children. J. Nutr. 9 (20), 1793–1798.
- Waling, M.U., Bäcklund, C., Lind, T., Larsson, C., 2012. Effects on metabolic health after a 1-year-lifestyle intervention in overweight and obese children: a randomized controlled trial. Mediterr. J. Nutr. Metab., 913965.
- Watson, P., 2012. Feasibility Evaluation and Long-Term Follow Up of a Family-based Behaviour Change Intervention for Overweight Children (GOALS). John Moores University, Liverpool.
- Watson, P.M., Dugdill, L., Pickering, K., Owen, S., Hargreaves, J., Staniford, L.J., et al., 2015. Service evaluation of the GOALS family-based childhood obesity treatment intervention during the first 3 years of implementation. BMJ Open 5, e006519.
- Weigel, C., Kokocinski, K., Lederer, P., et al., 2008. Childhood obesity: concept, feasibility and interim results of a local group-based, long-term treatment program. J. Nutr. Educ. Behav. 40 (6), 369–373.
- Whitlock, E.P., O'Conner, E.A., Williams, S.B., Beil, T.L., Lutz, K.W., 2010. Effectiveness of weight management interventions in children: a targeted systematic review for the USPSTF. Pediatrics 125 (2), e396–418.
- Williams, N.A., Fournier, J., Coday, M., Richey, P.A., Tylavsky, F.A., Hare, M.E., 2013.Body esteem, peer difficulties, and perceptions of physical health in overweight and obese urban children ages 5 to 7 years. Child Care Health Dev. 39 (6), 825–834.
- World Health Organization, 2016. Report of the Commission on Ending Childhood Obesity. Geneva, Switzerland.
- Yanovski, J.A., 2015. Pediatric obesity. An introduction. Appetite 93, 3-12.