# The Growing Burden of Tuberculosis

# Global Trends and Interactions With the HIV Epidemic

Elizabeth L. Corbett, PhD; Catherine J. Watt, DPhil; Neff Walker, PhD; Dermot Maher, BM, BCh; Brian G. Williams, PhD; Mario C. Raviglione, MD; Christopher Dye, DPhil

**Background:** The increasing global burden of tuberculosis (TB) is linked to human immunodeficiency virus (HIV) infection.

Methods: We reviewed data from notifications of TB cases, cohort treatment outcomes, surveys of Mycobacterium tuberculosis infection, and HIV prevalence in patients with TB and other subgroups. Information was collated from published literature and databases held by the World Health Organization (WHO), the Joint United Nations Programme on HIV/Acquired Immunodeficiency Syndrome (UNAIDS), the US Census Bureau, and the US Centers for Disease Control and Prevention.

**Results:** There were an estimated 8.3 million (5th-95th centiles, 7.3-9.2 million) new TB cases in 2000 (137/ 100000 population; range, 121/100000-151/100000). Tuberculosis incidence rates were highest in the WHO African Region (290/100000 per year; range, 265/100000-331/100000), as was the annual rate of increase in the number of cases (6%). Nine percent (7%-12%) of all new TB cases in adults (aged 15-49 years) were attributable to HIV infection, but the proportion was much greater in the WHO African Region (31%) and some industrialized countries, notably the United States (26%). There were an estimated 1.8 million (5th-95th centiles, 1.6-2.2 million) deaths from TB, of which 12% (226000) were attributable to HIV. Tuberculosis was the cause of 11% of all adult AIDS deaths. The prevalence of M tuberculosis-HIV coinfection in adults was 0.36% (11 million people). Coinfection prevalence rates equaled or exceeded 5% in 8 African countries. In South Africa alone there were 2 million coinfected adults.

**Conclusions:** The HIV pandemic presents a massive challenge to global TB control. The prevention of HIV and TB, the extension of WHO DOTS programs, and a focused effort to control HIV-related TB in areas of high HIV prevalence are matters of great urgency.

Arch Intern Med. 2003;163:1009-1021

From the Department of Infectious and Tropical Diseases, London School of Hygiene and Tropical Medicine, England (Dr Corbett); World Health Organization, Geneva, Switzerland (Drs Watt, Williams, Raviglione, and Dye, and Dr Maher); and the Joint United Nations Programme on AIDS, Geneva, Switzerland (Dr Walker). The authors have no relevant financial interest in this article.



UMAN immunodeficiency virus (HIV) infection is a potent risk factor for tuberculosis (TB). Not only does HIV increase the risk

of reactivating latent Mycobacterium tuberculosis (MTB) infection,<sup>1</sup> it also increases the risk of rapid TB progression soon after infection or reinfection with MTB.<sup>2,3</sup> In persons infected with MTB only, the lifetime risk of developing TB ranges between 10% and 20%.4,5 In persons coinfected with MTB and HIV, however, the annual risk can exceed 10%.1,6,7 The TB burden in countries with a generalized HIV epidemic has therefore increased rapidly over the past decade, especially in the severely affected countries of eastern and southern Africa.8-12 Tuberculosis is one of the most common causes of morbidity and the most common cause of death in HIVpositive adults living in less-developed countries,13-26 yet it is a preventable and treatable disease.

It is possible that, in addition to increasing individual susceptibility to TB following MTB infection, the increased burden of HIV-associated TB cases also increases MTB transmission rates at the community level, threatening the health and survival of HIV-negative individuals as well.<sup>27</sup> In several countries HIV has been associated with epidemic outbreaks of TB, and many of the reported outbreaks involved multidrug-resistant strains<sup>28-31</sup> responding poorly to standard therapy.<sup>32,33</sup>

In 1997 the World Health Organization (WHO) carried out a study designed primarily to assess the global burden of TB.<sup>34</sup> In the present study we advance that work by focusing on the relationship between TB and HIV, and on the growing magnitude of the TB problem. The estimates of HIV-related TB are limited to per-

ARCH INTERN MED/VOL 163, MAY 12, 2003 WWW.ARCHINTERNMED.COM 1009

©2003 American Medical Association. All rights reserved. (REPRINTED WITH CORRECTIONS)

Downloaded From: by a London Sch of Hygiene & Tropical Medicine User on 05/05/2018

Formulas	Definitions
1. $I = T/d$ and $I_s = T_s/d_s$	N=Population
	/ = Incidence of TB (No. of New Cases of TB per Year)
2. $P=tI$ and $P_s=t_sI_s$	P=Prevalence of TB Disease
3. $I_s/N = \lambda k$	T=TB Case Notifications (per Year)
	D=Deaths From TB
4. $D = fI$ and $D_s = fI_s$	IRR=TB Incidence Rate Ratio (TB Incidence Rate in Human Immunodeficiency Virus [HIV]-Positive Persons/TB Incidence Rate in HIV-Negative Persons)
5. $I = I_a^+ + I_a^- + I_n$	d=Proportion of Cases Notified (Case Detection Rate)
or	t=Average Duration of TB Disease (Years)
$I = m_a^+ r_a^+ N_a^+ + m_a^- r_a^- N_a^- + m_n r_n N_n$	$\lambda$ =Rate of Infection With Mycobacterium tuberculosis (MTB) (Annual Rate of TB Infection per Person per Year)
	k=Ratio of Incidence of Smear-Positive TB to Rate of MTB Infection
6. $IRR = \frac{m_a^+ r_a^+}{m_a^- r_a^-} = \frac{I_a^+ / N_a^+}{I_a^- / N_a^-}$	f=Proportion of TB Patients Who Die From TB (Case Fatality Rate [CFR])
	m=Prevalence of Infection With MTB
7. $\frac{l_a^+}{l_a} = \frac{IRR (N_a^+/N_a)}{I + (N_a^+/N_a) (IRR - I)}$	r=Rate of Progression to TB Disease in MTB-Infected Individuals (per Person per Year)
	s=Sputum Smear-Positive TB (No Subscript Implies All Forms)
	a=Adult (15-49 Years Old)
8. $I_a^* = I_a^+ - \frac{I_a^-}{N_a^-} N_a^+$	n=Other Age Groups (<15 or >49 Years Old), Assumed HIV-Uninfected
9. $D_a^* = D_a^+ - f^- (I^+ - I_a^*)$	+ =HIV Positive
	-=HIV Negative
	* =Attributable to HIV Infection

Figure 1. Formulas for estimating tuberculosis (TB) incidence, prevalence, and deaths.

sons aged 15 through 49 years because of the insufficient and conflicting data regarding HIVassociated TB in children,<sup>35</sup> and because of the lack of HIV prevalence estimates in older adults. Our objectives were to develop and enumerate a range of indicators of the burden of HIV-related TB, thereby providing a firm basis for setting disease control targets, and for monitoring trends as well as the impact of interventions.

#### METHODS

The estimates are based on TB notifications and treatment outcomes, on surveys of TB infection and disease, and on surveys of HIV prevalence in TB patients and other population groups (eg, pregnant women). Country-specific estimates of the prevalence of HIV infection among persons aged 15 through 49 years (hereafter referred to as adult HIV prevalence) were obtained from the Joint United Nations Programme on HIV/ AIDS (UNAIDS).<sup>36</sup> Essential formulas are given in **Figure 1**.

## ESTIMATES OF TB INCIDENCE

At the start of 2000 WHO published TB incidence estimates stratified by age group and smear status for 209 coun-

tries and territories.<sup>37</sup> They consisted of previously published estimates<sup>34</sup> updated using trends in notification rates.

#### AGE-SPECIFIC TB RATES

The age distribution of smear-positive cases used in these calculations was assumed to be the same as the age distribution of smear-positive cases notified to WHO.<sup>37</sup> The age distribution of all cases was then obtained using published data on the proportion of cases that are smearpositive in each age group.<sup>38</sup> Estimates by the United Nations Population Division of total country populations<sup>39</sup> and the number of individuals aged 15 through 49 years<sup>40</sup> were used to convert incidence rates per capita (and the prevalence and mortality rates indicated below) to total numbers.

#### PREVALENCE OF HIV IN NEW TB CASES, AND THE PROPORTION OF TB CASES ATTRIBUTABLE TO HIV

The prevalence of HIV in new TB cases was estimated for each country by using available data to derive regional estimates of the incidence rate ratio (IRR), as detailed below. The IRR is the ratio of the incidence rate of TB in HIV-positive persons,  $I_a^+/N_a^+$ , to the incidence rate in HIV-negative persons,  $I_a^-/N_a^-$  (Figure 1, equation 6).

#### HIV Prevalence in TB Patients Compared With General Populations

A literature and database search was conducted for data on HIV prevalence in patients with TB  $(I_a^+/I_a)$  that could be matched with adult HIV prevalence  $(N_a^+/$  $N_a$ ) in the same region and time period. Equation 7 in Figure 1 (derived from equation 6) relates these 2 sets of data to IRR, which can then be estimated by maximum likelihood of fit. Equation 6 makes it clear that IRR depends on both relative MTB infection rates  $(m_a^+/m_a^-)$  and rates of progression to active disease  $(r_a^+/r_a^-)$ . Since relative MTB infection rates are likely to vary from country to country, as may progression rates, IRR is expected to vary, too.41 We attempted to identify regional IRR variations within limits set by the quality of data.

#### TB Attributable to HIV

The number of TB cases attributable to HIV is the number of extra cases resulting from the higher incidence rate among HIV-infected individuals, as defined in equation 8. We calculated both the number and the proportion of TB cases attributable to HIV.

Both of these quantities are uncontrolled for confounding. Confounding could be caused by any factor that is associated with HIV infection and has an independent effect on susceptibility to TB. One such factor is MTB infection (equation 6) since HIV and MTB infections share risk factors,41 and MTB infection is a prerequisite for TB. Because we did not make adjustments for the likely positive association between MTB and HIV infections, attributable proportions are overestimated in this article. However, the data presently available do not warrant a more sophisticated approach.

#### PROPORTION OF TB CASES TREATED

Because the quality of treatment influences the duration of illness and the case fatality rate, WHO developed DOTS, a strategy for TB control comprising 5 elements: political commitment, diagnosis by direct smear microscopy, a mechanism to secure drug supplies, standardized recording and reporting, and use of standardized short-course chemotherapy with direct observation of treatment.<sup>37</sup> We used notifications to WHO to estimate the proportions of patients treated through DOTS; of patients treated outside DOTS programs (non-DOTS patients); and of patients untreated. We assumed that DOTS cases are

ARCH INTERN MED/VOL 163, MAY 12, 2003 WWW.ARCHINTERNMED.COM

1010

notified, but non-DOTS ones not necessarily so.<sup>37</sup> Patients treated in the private sector, of whom many receive nonstandard drug regimens,<sup>42</sup> are included among non-DOTS patients.

In our estimation of the proportions of HIV-positive and HIV-negative patients with TB who received TB treatment, the proportion of those who received TB treatment was taken to be independent of HIV status. This probably underestimated the proportion of HIV-associated TB patients who were left untreated in resource-poor settings.<sup>16-20,22-26</sup>

#### TB PREVALENCE AND HIV-ASSOCIATED TB TRANSMISSION

Estimates of TB prevalence were calculated from the product of incidence and the estimated duration of illness (equation 2), as previously described.<sup>34</sup> The exception was China, where the prevalence rate of smear-positive TB was measured directly by a survey carried out in 2000. We assumed that duration of illness differed when patients were smear positive or smear negative, HIV infected or not, treated through DOTS or other programs, or untreated (**Table 1**).<sup>34</sup>

The point prevalence of active, smear-positive disease is closely correlated with current TB transmission.<sup>53,70</sup> We used the HIV-infected proportion of prevalent smear-positive cases as a measure of the proportion of TB transmission events that were likely to be from HIV-positive patients. This assumes that the impact of HIV on TB infectivity is related to likelihood and duration of smear-positive disease, but that infectivity per unit of time is independent of HIV status.

#### TB DEATHS AND PROPORTION ATTRIBUTABLE TO HIV

The number of TB deaths is the product of incidence by the case fatality rate (CFR) (equation 4). Tuberculosis deaths include those of patients who die without ever being treated or while receiving treatment, as well as late deaths from relapse or posttuberculous complications.

A literature search was conducted for mortality during treatment; risk of TB relapse and late complications; and autopsy series for the cause of death in patients with TB according to HIV status, smear status, and regimen.<sup>47,48,56-69,71-84</sup> These data, along with treatment results reported to WHO and revised country-specific estimates calculated for 1997,<sup>34</sup> were used to estimate CFRs for patients with TB.<sup>34</sup> In nonindustrialized countries the estimated CFRs for pa-

#### Table 1. Global Values of Parameters Used in Estimations, With Ranges for Uncertainty Analysis and Sources\*

Parameters	Value	Range	References
TB incidence rate ratio of HIV-infected to HIV-uninfected			
individuals			
Industrialized countries	60	41-77	43-46
Other countries	6.0	3.5-8.0	10, 36, 39, 47-52
Proportion of smear-positive TB cases			
Among HIV-uninfected TB cases	0.45	0.4-0.5	38
Among HIV-infected TB cases	0.35	0.3-0.4	9, 34, 53
Ratio of annual risk of MTB infection to incidence rate of smear-positive TB			
Countries where risk of infection is constant	50	30-70	54, 55
Countries where risk of infection is falling <sup>+</sup>	60	40-80	54, 55
Case fatality rate for untreated TB (deaths from TB)			
HIV uninfected, smear positive	0.7	0.55-0.75	54, 56, 57
HIV uninfected, smear negative	0.2	0.1-0.3	56, 58
HIV infected, smear positive, from TB	0.81	0.7-0.99	59-62
HIV infected, smear negative, from TB	0.76	0.63-0.9	59-62
Ratio of smear-negative to smear-positive case fatality rates for treated cases not infected with HIV	0.5	0.4-0.67	63-66
Ratio of HIV-infected to HIV-uninfected case fatality			
rates for treated TB cases			
Smear positive, DOTS	1.0	0.5-1.5	48.67-69
Smear positive, non-DOTS	1.27	0.5-3	Assumed: no dat
Smear negative, DOTS	2.0	0.5-3	48.69
Smear negative, non-DOTS	3.3	2-10	Assumed: no dat
Duration of illness, untreated TB cases, y	0.0	2 10	noouou.no uu
HIV uninfected	2.0	1.5-2.5	54, 56, 57
HIV infected	0.5	0.25-1	59

Abbreviations: DOTS, the internationally recommended strategy for TB control; HIV, human immunodeficiency virus; MTB, *Mycobacterium tuberculosis*; TB, tuberculosis.

\*Parameters in this table are those used for all countries; parameters with values specific to different countries or groups of countries are available at www.who.int/gtb/tbestimates or from the corresponding author.

†In industrialized countries, where risk of infection is falling steeply, infection prevalence was estimated from surveys intead.

tients treated through DOTS are lower than for patients treated through other programs because the DOTS strategy promotes rapid diagnosis and rifampicinbased drug regimens. In industrialized countries, where standard regimens for TB contain rifampicin and there is ready access to high-quality care for HIV, including highly active antiretroviral therapy (HAART), CFRs for TB were assumed to be the same whether or not treatment programs were formally classified as DOTS.<sup>82-84</sup>

#### HIV-Negative TB Patients

For smear-positive HIV-negative patients in nonindustrialized countries, estimated lifetime TB mortality rates, which included deaths from relapse and late complications, were 5% to 15% for patients treated through DOTS and 10% to 30% for patients treated through non-DOTS programs.<sup>34,71,85</sup> Case fatality rates for treated HIV-negative, smear-negative TB patients were assumed to be half of those for HIV-negative, smearpositive TB patients. For untreated patients with TB, we used CFRs of 70% when they were smear positive and 20% when they were smear negative.<sup>56-58</sup>

#### **HIV-Positive TB Patients**

The survival rate of HIV-positive TB patients varies according to smear status and regimen. It is generally higher for smearpositive than for smear-negative patients,\* and it is the lowest with rifampicin-based regimens.†

For smear-positive HIV-positive TB patients treated through DOTS in the WHO African Region we used a CFR of 10% for TB. This choice was based on the assumption that 30% of patients die during treatment, with 25% of these deaths due to TB, and that a further 2.5% will die from recurrent TB or later complications.<sup>47,73,78,81,85,88-90</sup> For non-DOTS patients CFRs are higher, at 38%; this assumes a mortality rate of 50% during treatment, with 50% of these deaths due

1011

<sup>\*</sup>References 47, 48, 60-63, 65-67, 69, 74-78, 80, 86, 87.

<sup>†</sup>References 47, 48, 63, 65-67, 69, 74-79, 81.

to TB, and a further 12.5% of patients dying after treatment because of late TB complications. These higher CFRs reflect the high risks of noncompliance with treatment, of treatment failure, of adverse drug reactions, and of disease recurrence with unsupervised and non-rifampicin-based regimens.<sup>71-74,77,91</sup>

Human immunodeficiency viruspositive patients with smear-negative TB are generally more severely immunosuppressed than those with smear-positive TB. Outcomes for them are poor, especially when drug regimens do not contain rifampicin.65,72,74,77,92,93 For smear-negative patients treated through DOTS we used the same CFR of 10% as for smear-positive patients, assuming that the higher mortality rate during treatment is due to a higher risk of other opportunistic infections. We used a CFR of 50% for patients treated outside DOTS programs, assuming a mortality rate of 70% during treatment, with 50% due to TB, and a further 15% due to late TB deaths. 65,66,87,93-96 The mortality of untreated HIV-associated TB is extremely high, and we assumed that 90% and 95% of untreated smear-positive and smear-negative patients, respectively, would die within a few months, with 90% and 80% of deaths, respectively, due to TB. This gave CFRs of 81% and 76%, respectively.<sup>22-24,26,61</sup>

In established market economies, CFRs from TB in treated HIV-positive patients are lower than in sub-Saharan Africa. We assumed them to be 5% for smear-positive and 10% for smearnegative patients because more intensive medical care is available, including HAART.<sup>82-84</sup>

For nonindustrialized countries outside the WHO African Region, there are insufficient data on survival to base estimates on published reports. Instead, we assumed a constant ratio of HIV-positive to HIV-negative CFRs across regions, and derived HIV-positive CFRs from countryspecific HIV-negative CFRs using the ratios shown in Table 1.

The overall CFR for each country was the weighted average of each category.

The number of deaths attributable to HIV is the number of extra TB deaths resulting from the higher TB incidence rates and CFRs in patients infected with the virus (equation 9). For each country and region, we calculated the proportion of all TB deaths in people with HIV infection, the proportion of those deaths attributable to HIV, and the proportion of HIV/AIDS deaths<sup>36</sup> that occurred primarily from TB (see below).

#### Classification of TB Deaths

Patients with TB who are infected with HIV are at high risk of dying from other opportunistic infections during the 6 to

8 months of TB treatment.<sup>48,68,69,75,80</sup> They die with TB rather than from TB.<sup>97</sup> Unlike the standard WHO cohort analysis of TB patient outcomes, our aim was to estimate deaths from TB.

According to the International Classification of Diseases, 10th Revision (ICD-10), and as reflected in WHO's World Health Report for 2002,<sup>98</sup> deaths from TB in HIV-infected individuals are classified as AIDS deaths. However, because the timing of these deaths is influenced by TB incidence and could be delayed by effective TB treatment, they are included in this analysis and reported separately.

#### PREVALENCE OF MTB INFECTION AND MTB-HIV COINFECTION

The prevalence rate of MTB infection was derived from the annual risk of TB infection (back-calculated from incidence using equation 3), the rate of decline in the annual risk of TB infection,55 and life expectancy at birth, as previously described.34 Both annual risk of TB infection and life expectancy were taken to be independent of age, and MTB infection was assumed to be lifelong. In eastern and southern African countries, and in Eastern Europe, TB incidence has been increasing for about a decade.37 Although the risk of infection has probably been increasing, too, we did not allow for this increase in calculating the prevalence of infection. This is because the necessary calculations are unduly complex in relation to the quality of data, and the increases may in any case be small.27,99 The prevalence rate of MTB-HIV coinfection was calculated as the product of the prevalence rates of HIV and MTB infection; this calculation underestimates the coinfection rate if the 2 pathogens are associated via shared risk factors.

#### UNCERTAINTY ANALYSIS

Multivariate uncertainty analyses were used to evaluate the magnitude of the errors surrounding principal estimates of incidence, prevalence, and mortality. Ranges for parameter estimates were obtained from published literature or based on expert opinion (Table 1). When in doubt, we opted for greater uncertainty. Most input variables were assumed to be triangularly distributed, with the apex at the most likely value and lower and upper bounds fixing the width of the base. To determine the uncertainty surrounding point estimates, 1000 simulations were carried out by Latin hypercube sampling (@Risk; Palisade Decision Tools, Newfield, NY). When calculating the uncertainty in estimates for groups of countries (eg, global TB incidence), we distinguished

between parameters that varied globally (ie, in the same way across different countries during each simulation) and those that varied for each country independently. Fifth and 95th centiles were used as lower and upper bounds.

#### RESULTS

# ESTIMATES OF REGIONAL IRRs FOR TB

Paired HIV prevalence data from patients with TB and general populations were obtained from previous publications,<sup>10,42,43,46-51,98,99</sup> the US Centers for Disease Control and Prevention,<sup>45,46</sup> the HIV database kept by the US Census Bureau,<sup>102</sup> and UNAIDS.<sup>36</sup>

Most data were from sub-Saharan Africa, as shown in Figure 2A and B. Data from countries outside Africa being insufficient to permit IRR estimations for each WHO global region, we divided the remaining data into data from nonindustrialized countries outside Africa and data from established market economies. Relevant data are shown in Figure 2C and D. The average for 6 groups of developing countries (3 of which are shown in Figure 2) was an IRR of 5.9, with group averages ranging from 3.5 to 8.0. On this basis, we have used an IRR of 6 for all nonindustrialized countries, with a range of 3.5 to 8 for uncertainty analysis.

However, the choice of an IRR of 6 greatly underestimates HIV prevalence for TB patients in industrialized countries.42-44 We derived a better IRR estimate of 60 for the United States from national statistics on adult HIV prevalence and on HIV prevalence in TB patients aged 25 to 44 years (Figure 2D, 1998 data).44,45 This estimate is the approximate midpoint of a lower bound (IRR=41) obtained by assuming that the 60% of TB patients tested for HIV infection in 1998 included all those who were HIV infected, and an upper bound (IRR=77) derived from the assumption that those tested were a representative sample of all patients with TB.45 No other industrialized country monitors HIV prevalence in TB patients systematically, but single nationally representative estimates of HIV prevalence in TB patients have

1012

©2003 American Medical Association. All rights reserved. (REPRINTED WITH CORRECTIONS)

Downloaded From: by a London Sch of Hygiene & Tropical Medicine User on 05/05/2018

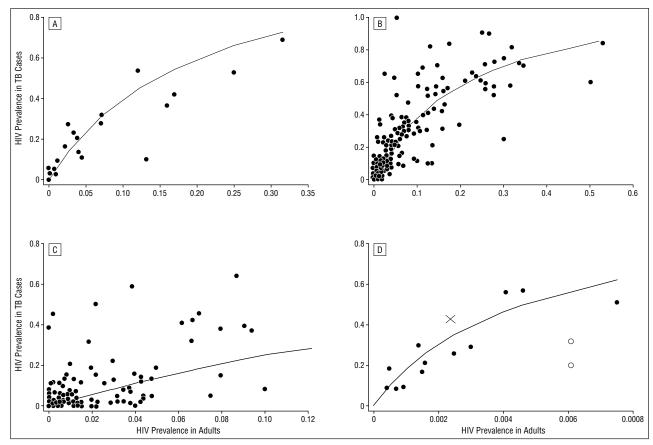


Figure 2. Human immunodeficiency virus (HIV) prevalence in patients with tuberculosis (TB) vs HIV prevalence in the adult (15-49 years old) population. A, Matched data where x and y variables were measured in the same study populations. B-D, Data were obtained from the same part of each country, but not necessarily the same populations. A and B, African countries. C, Nonindustrialized countries outside Africa. D, 12 states of the United States. Black circles indicate the weighted average for these states; open circles, lower and upper estimates of the national average of HIV prevalence in adult patients with TB; and  $\times$ , the weighted average for the 12 states. Regression lines in A-D were obtained from the maximum likelihood estimate of incidence rate ratio derived by fitting equation 6 of Figure 1 to data represented by the points. This assumes that incidence rate ratio is constant for each region.

been published for the United Kingdom  $(\geq 3.3\%)^{44}$  and Spain (15%). When paired with general population estimates for HIV (0.11% and 0.6%, respectively),<sup>36</sup> these give IRRs of 31 and 29, respectively. In the absence of better information we used an IRR of 60 (range, 41-77), a ratio based on US data, for all industrialized countries.

### **ESTIMATES** OF THE TB BURDEN AND THE IMPACT OF HIV

Here we present an overview of the TB burden that focuses on the impact of HIV. Statistics are given for the world as a whole; for each of the 6 WHO regions (Table 2); and for each of 22 high-burden countries with the largest numbers of cases, which together account for approximately 80% of the world's new TB cases (Table 3 and Figures 3, 4, and 5). These 22 countries include 5 of the

15 countries with the highest incidence rates per capita (Figure 6). A list of estimates for all countries, together with updates, can be found at www.who.int/gtb/tbestimates, or obtained from the corresponding author.

There were an estimated 8.3 million (7.3-9.2 million) new TB cases in 2000, or 137 (121-151) per 100000 population; 3.7 million (3.1-4.0 million) were smear positive, ie, 61 (51-66) per 100000 population. Most new cases were in adults aged 15 to 49 vears (5.4 million; 172/100000). Among WHO regions, the African Region (essentially sub-Saharan Africa) had by far the highest annual incidence rates (290/100000), while the South-East Asian Region had the largest number of cases (3.0 million). Half the new cases (4.4 million) were in the top 5 countries, all in Asia. Of 15 countries with the highest incidence rates per capita, 13 were in Africa (Figure 6).

The global burden of TB is growing. The total number of new TB cases increased at a rate of 1.8% per year between 1997 and 2000, and incidence rates per capita (all ages) at a rate of 0.4% per year. Case numbers increased much more quickly in the former Soviet Union (6.0% per year) and in the WHO African Region (6.4% per year).

The spatial and temporal variation in TB incidence is strongly associated with the prevalence of HIV infection (Figure 7). In 2000, 11% of all new TB cases in adults (612000) occurred in persons infected with HIV, and 9% of all new TB cases were directly attributable to HIV. The prevalence rate of HIV infection in new TB cases varied markedly between regions and countries: from 1% in the WHO Western Pacific Region, to 14% in industrialized countries, and 38% in the WHO African Region; from under 1% in Afghanistan, Bangladesh,

1013

#### Table 2. Summary of TB-HIV Estimates for 2000 by WHO Regions

	Africa	Americas	Eastern Mediterranean	Europe	South-East Asia	Western Pacific	Global
Population, millions	640	832	485	874	1536	1688	6053
New cases of TB, all forms							
No. of cases, thousands	1857	382	587	468	2986	2031	8311
Incidence rate per 100 000 population	290	46	121	54	194	120	137
Change in incidence rate 1997-2000, %/y	3.9	-4.1	-1.4	2.8	-1.3	0.0	0.4
Prevalence of HIV in new adult cases (15-49 years old), %	38	5.9	1.8	2.8	3.2	1.3	11
Attributable to HIV, thousands	421	12	5.2	8.2	53	13	511
Attributable to HIV, % of adult cases	31	5.1	1.5	2.6	2.7	1.1	9
New smear-positive cases of TB							
No. of cases, thousands	785	169	264	210	1338	913	3679
Prevalence rate of SS+ TB, per 100 000 population	185	27	103	35	209	117	122
Proportion of prevalence of SS+ cases infected with HIV, %	7.5	1.0	0.2	0.5	0.3	0.1	1.4
Infection prevalence among adults							
Prevalence of MTB infection, %	31	15	27	14	46	32	30
Prevalence of MTB-HIV coinfection, %	2.7	0.1	0.1	0.0	0.3	0.0	0.4
Deaths from TB							
Deaths from TB, thousands	482	55	135	72	727	368	1839
Deaths from TB, per 100 000 population	75	6.6	28	8.3	47	22	30
Deaths from TB in HIV-positive adults, thousands	203	3.9	3.0	1.6	29	5.7	246
Adult AIDS deaths due to TB, %	12	4.1	11	10	8.1	17	11
TB deaths attributable to HIV, %	39	6.5	2.0	2.1	3.7	1.4	12

Abbreviations: AIDS, acquired immunodeficiency syndrome; HIV, human immunodeficiency virus; MTB, *Mycobacterium tuberculosis*; SS+, smear-positive sputum; TB, tuberculosis; WHO, World Health Organization.

China, and Indonesia, to 60% or more in South Africa and Zimbabwe. The proportions of cases directly attributable to HIV were necessarily smaller (eg, 31% in the WHO African Region).

The higher the prevalence of HIV infection among smear-positive TB cases, the greater the contribution of HIV to TB transmission. Our analysis suggests that 1.4% of all transmission events in 2000 were from HIV-infected, smear-positive TB cases. The proportion was higher than average in industrialized countries (2.3%), and much higher in the WHO African Region (7.5%).

The quality of TB treatment and the life expectancy of patients with TB govern the duration of illness, and hence the ratio of prevalence to incidence. We estimate that global TB prevalence was twice the incidence in 2000. The ratio varied by WHO region from 1.4 in the Americas and Europe, to 1.5 in Africa, and 2.4 in South-East Asian Region. This regional variation can be explained by regional differences in HIV prevalence rates and treatment practices, and by the local effect of large countries, such as South Africa (1.2) where high HIV prevalence rates reduces the average life expectancy of

TB patients, and India (2.5) where the poor quality of treatment extends the duration of disease. Our assumption of high access to effective treatment leads to a relatively low ratio for the European Region (1.4).

There were 1.84 million (1.59-2.22 million) deaths from TB in 2000, 226000 attributable to HIV (12%; range, 8%-15%). The 246000 (range, 167000-298000) TB deaths in adults infected with HIV represented 13% of all TB deaths and 11% of 2.3 million adult AIDS deaths, and most of these deaths (203000) occurred in Africa. Across all countries, the aggregate CFR of HIVinfected TB cases was 40%. The number of people who died from TB was lower in the WHO African Region (482000) than in South-East Asian Region (727000), but the annual death rate was far higher (75 vs 47 per 100000 population).

Tuberculosis death rates in high-burden countries varied dramatically, from 9 per 100000 population in Brazil to 139 per 100000 in South Africa. In these 2 countries overall CFRs for TB were 13% and 27%, respectively, and the difference was due largely to the difference in HIV infection rates.

Assuming lifelong MTB infection, and excluding effects on transmission of the recent increases in incidence in Africa and the former Soviet Union, 30% of the world population (1.8 billion people) carried MTB in 2000. Assuming no shared risk factors, the prevalence of MTB-HIV coinfection among adults aged 15 to 49 years was 0.36%, or 11.4 million people. Coinfection prevalence in adults aged 15 to 49 years equaled or exceeded 5% in 8 countries, all on the African continent. The largest numbers of coinfected adults were in South Africa (2.0 million), India (1.7 million), and Nigeria (0.9 million).

# COMMENT

This analysis goes beyond previous TB-burden studies in defining the principal trends in TB incidence and in quantifying the impact of HIV. In the WHO African Region (largely sub-Saharan Africa), the impact of HIV is such that TB incidence rates are strongly associated with adult HIV prevalence. We calculated that 31% of adult TB cases were attributable to HIV in the entire African Region in 2000, about the same as determined by more direct methods for some

1014

Table 3. Summ	ary of TB-HIV Estimates for	2000 for 22 High-Burden Countries*

	India	China	Indonesia	Bangladesh	Nigeria	Pakistan	Philippines	South Africa	Russian Federation	Ethiopia	Democratio Republic of Congo
Population, millions	1009	1275	212	137	114	141	76	43	145	63	51
New TB cases, all forms											
No. of cases, thousands	1816	1437	582	325	261	245	230	220	183	178	150
Incidence rate per 100 000 population	180	113	274	237	230	173	304	509	126	284	294
Change in incidence rate 1997-2000, %/y	-1.3	0.0	-1.3	-1.3	2.4	-1.5	-1.0	8.7	5.9	2.9	2.9
HIV prevalence in new adult cases (15-49 years old), %	4.0	0.4	0.3	0.1	24	0.6	0.4	60	1.0	42	24
Attributable to HIV, thousands	41	3.1	0.8	0.2	38	0.7	0.5	80	1.1	45	22
Attributable to HIV, % of adult cases	3.4	0.4	0.2	0.1	20	0.5	0.3	50	0.9	35	20
New smear-positive cases of TB											
No. of cases, thousands	813	646	261	146	113	110	104	90	82	75	65
Prevalence rates of SS+ TB, per 100 000 population	201	122	325	214	192	181	232	219	88	186	185
Prevalence of SS+, HIV-positive cases, %	0.6	0.1	0.0	0.0	4.5	0.1	0.1	21	0.3	9.5	5.8
Infection prevalence among adults											
Prevalence of MTB infection, %	46	31	52	46	36	37	52	42	12	27	36
Prevalence of MTB-HIV coinfection, %	0.3	0.0	0.0	0.0	1.8	0.0	0.0	8.3	0.0	2.8	1.8
Deaths from TB											
Deaths from TB, thousands	453	268	146	79	76	65	44	60	33	47	36
Deaths from TB per 100 000 population	45	21	69	57	67	46	58	139	23	74	70
Deaths from TB in HIV-positive adults, thousands	24	1.4	0.5	0.1	23	0.5	0.2	38	0.4	21	11
Adult AIDS deaths due to TB, %	10	8.6	18	13	11	8.0	23	18	35	10	15
TB deaths attributable to HIV, %	4.8	0.5	0.3	0.1	28	0.7	0.5	59	1.2	41	28

			United Republic of								
	Vietnam	Kenya	Tanzania	Brazil	Thailand	Myanmar	Zimbabwe	Uganda	Cambodia	Afghanistan	Mozambique
Population, millions	78	31	35	170	63	48	13	23	13	22	18
New TB cases, all forms											
No. of cases, thousands	143	138	117	114	86	78	76	75	75	69	48
Incidence rate, per 100 000 population	183	449	335	67	137	164	604	323	573	319	262
Change in incidence rate 1997-2000, % / y	-1.0	14	2.8	-3.9	-1.3	-1.3	3.9	0.3	2.0	-1.5	1.0
HIV prevalence in new adult cases, %	1.4	49	35	3.3	12	11	67	35	20	0.0	48
Attributable to HIV, thousands	1.0	41	25	1.8	5.1	4.8	31	16	7.7	0.0	14
Attributable to HIV, % of adult cases	1.2	41	29	2.8	10	9.1	56	29	17	0.0	40
New smear-positive cases of TB											
No. of cases, thousands	64	57	50	51	38	35	31	32	34	31	20
Prevalence rates of SS+ TB, per 100 000	96	253	207	46	101	115	282	187	548	310	124
Prevalence of SS+ HIV-positive cases, %	0.5	13	8.4	0.7	2.5	2.5	21	9.1	3.5	0.0	15
Infection prevalence among adults											
Prevalence of MTB infection, %	44	23	33	19	43	41	20	15	76	56	25
Prevalence of MTB-HIV coinfection, %	0.1	3.2	2.7	0.1	0.9	0.8	5.0	1.3	3.1	0.0	3.3
Deaths from TB											
Deaths from TB, thousands	19	35	27	15	13	19	16	19	16	20	13
Deaths from TB, per 100 000 population	24	115	77	8.8	21	40	130	82	121	92	70
Deaths from TB in HIV-positive adults, thousands	0.3	19	11	0.6	1.8	2.6	9.7	7.9	3.6	0.0	6.8
Adult AIDS deaths due to TB, %	12	12	11	3.2	3.0	6.2	7.5	8.1	30	0.0	9.8
TB deaths attributable to HIV, %	1.6	48	36	3.4	12	13	53	38	21	0.0	49

\*See footnote to Table 2 for explanation of abbreviations.

ARCH INTERN MED/VOL 163, MAY 12, 2003 1015 WWW.ARCHINTERNMED.COM

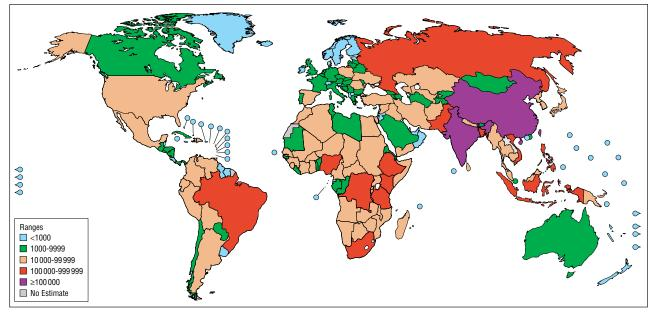


Figure 3. Estimated numbers of tuberculosis cases by country in 2000.

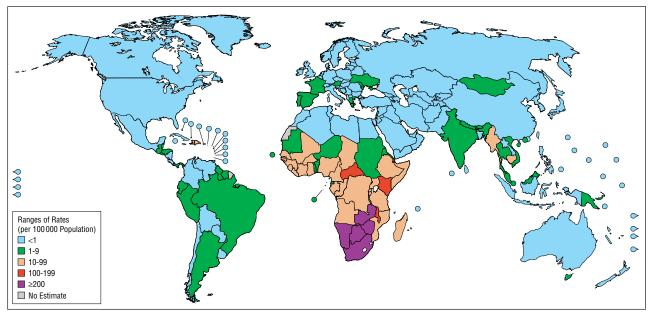


Figure 4. Estimated numbers of human immunodeficiency virus-infected tuberculosis cases per 100 000 population (all ages) by country in 2000.

countries.<sup>8</sup> In the same region, HIVinfected cases were responsible for an estimated 7% of all TB transmission. The spread of HIV across sub-Saharan Africa is primarily responsible for driving the number of TB cases upwards at 6% per year, though we expect growth to slow as HIV epidemics peak—and there are signs that this is beginning to happen.<sup>103</sup> Some countries with high incidence rates have small populations, and are therefore not included among the rankings in Table 3, which are based on numbers of cases. However, TB is

clearly a major burden for these countries, many of which are in Africa.

Our results indicate that the HIV epidemic is exacerbating TB transmission, although on a case-by-case basis disproportionately few infections come from HIV-infected patients. This is because TB patients with HIV are less likely to be smearpositive than patients without HIV, and the duration of infectiousness is relatively brief in them because they have a relatively rapid progression of disease. Our results in this respect are qualitatively consistent with those of surveys in Africa. These surveys show either no increase,<sup>99</sup> or relatively small increases,<sup>27</sup> in the annual risk of TB infection in children, despite a severalfold increase in national TB incidence rates over the same period.

Inevitably, the burden of MTB-HIV coinfection is increasing as HIV spreads. Coinfection prevalence rates have reached startlingly high levels in African countries such as Botswana, Zimbabwe, and South Africa. And although the proportion of people coinfected in Asian countries is typically of a lower order of magnitude, the ab-

ARCH INTERN MED/VOL 163, MAY 12, 2003 1016 WWW.ARCHINTERNMED.COM 1016 ©2003 American Medical Association. All rights reserved. (REPRINTED WITH CORRECTIONS)

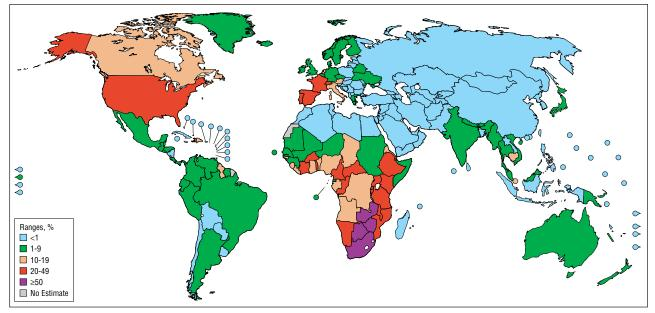


Figure 5. Proportions of adult tuberculosis cases attributable to human immunodeficiency virus by country in 2000.

solute number of coinfected people in Asia exceeds 2 million. Without interventions to treat HIV-induced immunosuppression, latent TB infection, or both, a high proportion of these coinfected individuals can be expected to develop active TB.104 The estimates in this article suggest a lifetime risk of 30% to 40% for coinfected persons in Africa (assuming a mean survival time of 6 to 10 years after HIV infection). In this context, Brazil is still the only country with a large number of coinfected people (100000), a policy of universal access to HAART, and therefore the potential to reduce the risk of HIV-related TB.105,106

Even in regions with low TB incidence, HIV has had a marked impact. For example, HIV prevalence rates in patients with TB are high in the United States, as are IRRs, and we estimate that 26% of TB cases were attributable to HIV. This is well above the attributable proportions calculated for Latin American and Asian countries that have higher prevalence rates of MTB infection and equal or higher HIV prevalence rates. There are at least 2 possible explanations for this. The first is that both HIV and MTB infections tend to be concentrated within the same subpopulations in countries where neither infection is generalized. In Spain, for example, both HIV and MTB infection and disease are strongly associated with intravenous drug use, and coinfection

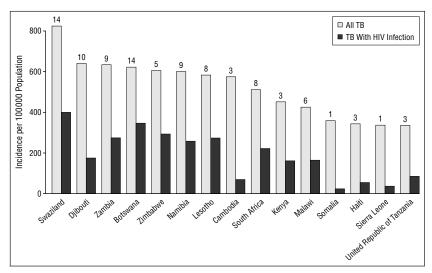


Figure 6. Fifteen countries with the highest estimated tuberculosis (TB) incidence rates per capita (all ages) and corresponding incidence rates of human immunodeficiency virus (HIV)–infected TB. Numbers above the bars are percentages of *Mycobacterium tuberculosis*–HIV coinfection.

rates within this behavioral group are extremely high.<sup>107</sup> In the United States, rates of both HIV and TB infections are disproportionately high in certain ethnic groups.45,108 Nonrandom associations between HIV and MTB infections increase the likelihood of coinfection, further increasing the already high incidence rate of TB in HIV-infected individuals. The second possibility is that, unlike MTB-HIV-coinfected individuals, a relatively high proportion of HIV-uninfected MTB-infected people in low-incidence, industrialized countries are in the older age groups, and acquired their infections many

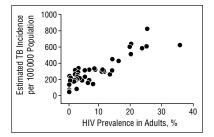
years ago, when TB transmission rates were higher than they are now. Most of these people develop TB at the low reactivation rate characteristic of long-standing infections, thereby increasing the difference between themselves and TB-HIV–coinfected individuals.<sup>54</sup>

Although the most alarming TB-HIV statistics are generally con nected with Africa, the link between HIV and drug resistance could have greater epidemiological significance elsewhere. Multidrug-resistant TB (MDR-TB) has remained uncommon in most parts of Africa.<sup>109</sup> As HIV spreads into parts of Asia and

ARCH INTERN MED/VOL 163, MAY 12, 2003 WWW.ARCHINTERNMED.COM 1017

Eastern Europe where drug resistance is more firmly established, the number of persons infected with both HIV and MDR-TB is likely to increase.<sup>109,110</sup> As HIV generates a greater number of MDR-TB cases,<sup>111,112</sup> the frequency of drug resistance among new cases may increase. At the institutional level, HIV has been associated with epidemic MDR-TB transmission in a number of countries.<sup>29-31</sup> On a far larger scale, India has 1.7 million people coinfected with MTB and HIV, and a multidrug resistance rate of 2% to 5% among previously untreated individuals with TB.109

Even without the complication of drug resistance, high death rates are reported for patients treated for HIVassociated TB.<sup>47,48,62,63,67,68,74,76-80</sup> Deaths rates may be even higher, and it is possible that fewer than half the fatal TB cases are diagnosed before death.<sup>22-26</sup> The reality is that the proportion of TB deaths attributable to HIV (12%) is higher than the proportion of new TB cases (11%), and we estimate the overall CFR for HIV-related TB (in-



**Figure 7.** Estimated tuberculosis (TB) incidence in relation to human immunodeficiency virus (HIV) prevalence for 42 countries in the World Health Organization African Region.

cluding undiagnosed cases) to be over 50% in many developing countries.

These calculations also imply that the contribution of TB to AIDS deaths is substantial: 11% of AIDS deaths are deaths primarily from TB. Even higher proportions, between 20% and 50%, have been found in autopsy studies, but these were based in high-incidence urban settings and may be unrepresentative.<sup>22-24</sup>

We stress that the calculations in this analysis, as in all other similar analyses, are subject to error. Our country and regional estimates were derived from a mixture of research and surveillance data and expert opinion, and the quality of the information varies from very high to very low. For this reason, we explored the variation around estimates using multivariate uncertainty analyses that aim to overstate rather than understate errors. Point estimates are commonly used to express the magnitude of the TB problem and its link with HIV, and the present article provides more statistics of this kind. However, it is crucial to appreciate that, for example, while the upper estimate of global TB incidence is roughly 25% greater than the lower estimate, for certain high-incidence countries lower and upper estimates differ by a factor of 2. Among countries ranked by incidence, Côte d'Ivoire, in 24th place, has only 5% more cases than Cameroon, in 30th place. Such rankings must therefore be used with great caution.

We were not able to carry out a full appraisal of uncertainty be-

Table 4. Interventions to Reduce TB Morbidity and Mortality Associated With H	IV
Reducing risk of HIV infection Condom use and STD control <sup>123-125</sup> Availability of voluntary counseling and testing <sup>126</sup> Safe needles for injecting drugs <sup>124</sup> Reducing TB transmission events Control of nosocomial and community TB transmission <sup>127</sup> Reducing risk of TB among persons already infected with HIV Treatment of latent TB infection <sup>1</sup> Treatment of immunosuppression with antiretroviral drugs <sup>82,105,106</sup> Reducing the case fatality rate of HIV-associated TB Prompt diagnosis <sup>66</sup> Use of rifampicin-containing short-course regimens <sup>86</sup> Concurrent administration of prophylactic cotrimoxazole <sup>80</sup> Treatment of immunosuppression with antiretroviral drugs <sup>82,105,106</sup>	

Abbreviations: HIV, human immunodeficiency virus; TB, tuberculosis; STD, sexually transmitted diseases.

cause some unknowns lie beyond the scope of formal, multivariate analyses. Thus, in using a single IRR value to estimate HIV prevalence in TB cases in developing countries, we did not account for the fact that IRR is likely to increase as an HIV epidemic matures in any country, and a higher proportion of HIVinfected people becomes immunosuppressed.<sup>113</sup> Moreover, our choice of dichotomous IRRs, set at 6 or 60, reflects the paucity of data in industrialized countries and elsewhere. There is weak (statistically nonsignificant) evidence for an IRR greater than 6 in some middle-income countries. From 22 observations in Latin America we obtained an IRR average of approximately 10, but with enormous variation (range, 0.6-412) between sites. We may therefore have underestimated the proportion of cases and deaths attributable to HIV in these countries, but the extent of any bias is presently unclear.

The IRR for TB has been measured directly in a number of cohort studies.<sup>6,100,113-119</sup> In Africa estimates vary from 4.9 to 26, although most are of limited precision because of a small number of HIVnegative cases.<sup>100,113,117-119</sup> Estimates in the present study are similar to estimates found in 2 large cohort studies: a relative risk of 7.1 in a population-based study in Malawi,100 and an IRR of 4.9 among South African gold miners.<sup>113</sup> Outside Africa, IRRs of 10 and 14 were observed among American intravenous drug users with MTB infection111 and Brazilian female prisoners,116 respectively. However, it was previously noted that the population-based IRR would have to be many times higher than these estimates to account for the impact of HIV on TB in the United States.<sup>120</sup>

Most of the recent successes in TB control have been in countries with low rates of HIV infection such as China, Peru, and Vietnam.<sup>37,121,122</sup> Yet TB in HIV-infected patients is both treatable and preventable (**Table 4**).<sup>1</sup> Achieving TB control in populations with high HIV prevalence rates requires more than widescale implementation of the DOTS strategy.<sup>128</sup> There is urgent need to implement a strategy of extended

ARCH INTERN MED/VOL 163, MAY 12, 2003 WWW.ARCHINTERNMED.COM

1018

scope combining intensified TB case finding and treatment, HIV prevention, and the identification and treatment of latent MTB in coinfected individuals. Controlling HIV-related TB will require a massive global effort. The estimates in this article provide a measure of this challenge, and suggest ways to monitor the impact of efforts to control HIVrelated TB.

## Accepted for publication July 11, 2002. Drs Corbett and Watt contrib-

uted equally to this work.

This study was supported by a grant to WHO from the US Agency for International Development (USAID). Dr Corbett is funded by the Wellcome Trust.

The designations used and the presentation of material in Figures 3, 4, and 5 do not imply the expression of any opinion whatsoever on the part of the World Health Organization concerning the legal status of any country, territory, city, or area or of its authorities, or concerning the delimitation of its frontiers or boundaries.

For their expert advice on TB and HIV in specific countries and worldwide, we thank Léopold Blanc, Pierpaolo de Colombani, Martin Gninafon, Rodolfo Rodriguez Cruz, Mercedes Díez, Bruno Hubert, Fabio Luelmo, Marisa Moore, Eva Nathanson, Holger Sawert, Arnaud Trébucq, John Watson, and Richard Zaleskis.

Input data and TB estimates for all countries are available at www.who.int/gtb/tbestimates or from the corresponding author.

Corresponding author and reprints: Christopher Dye, DPhil, Communicable Diseases, World Health Organization, CH-1211 Geneva 27, Switzerland (e-mail: dyec@who.int).

#### REFERENCES

- Bucher HC, Griffith LE, Guyatt GH, et al. Isoniazid prophylaxis for tuberculosis in HIV infection: a meta-analysis of randomized controlled trials. *AIDS*. 1999;13:501-507.
- Daley CL, Small PM, Schecter GF, et al. An outbreak of tuberculosis with accelerated progression among persons infected with the human immunodeficiency virus: an analysis using restriction-fragment-length polymorphisms. *N Engl J Med.* 1992;326:231-235.
- 3. Shafer RW, Singh SP, Larkin C, Small PM. Ex-

ogenous reinfection with multidrug-resistant *My-cobacterium tuberculosis* in an immunocompetent patient. *Tuber Lung Dis.* 1995;76:575-577.

- Sutherland I. Recent studies in the epidemiology of tuberculosis, based on the risk of being infected with tubercle bacilli. *Adv Tuberc Res.* 1976;19:1-63.
- Vynnycky E, Fine PE. The natural history of tuberculosis: the implications of age-dependent risks of disease and the role of reinfection. *Epidemiol Infect.* 1997;119:183-201.
- Selwyn PA, Hartel D, Lewis VA, et al. A prospective study of the risk of tuberculosis among intravenous drug users with human immunodeficiency virus infection. *N Engl J Med.* 1989;320: 545-550.
- Girardi E, Raviglione MC, Antonucci G, Godfrey-Faussett P, Ippolito G. Impact of the HIV epidemic on the spread of other diseases: the case of tuberculosis. *AIDS*. 2000;14(suppl 3):S47-S56.
- Cantwell MF, Binkin NJ. Tuberculosis in sub-Saharan Africa: a regional assessment of the impact of the human immunodeficiency virus and National Tuberculosis Control Program quality. *Tuber Lung Dis.* 1996;77:220-225.
- Raviglione MC, Harries AD, Msiska R, Wilkinson D, Nunn P. Tuberculosis and HIV: current status in Africa. *AIDS*. 1997;11(suppl B):S115-S123.
- Wilkinson D, Davies GR. The increasing burden of tuberculosis in rural South Africa: impact of the HIV epidemic. *S Afr Med J.* 1997;87:447-450.
- Churchyard GJ, Kleinschmidt I, Corbett EL, Mulder D, De Cock KM. Mycobacterial disease in South African gold miners in the era of HIV infection. *Int J Tuberc Lung Dis.* 1999;3:791-798.
- Kenyon TA, Mwasekaga MJ, Huebner R, Rumisha D, Binkin N, Maganu E. Low levels of drug resistance amidst rapidly increasing tuberculosis and human immunodeficiency virus coepidemics in Botswana. *Int J Tuberc Lung Dis.* 1999;3:4-11.
- Thongcharoen P, Vitayasai P, Vitayasai V, Supparatpinyo K, Tansuphaswadikul S. Opportunistic infections in AIDS/HIV infected patients in Thailand. *Thai AIDS J.* 1992;4:117-122.
- Del Amo J, Petruckevitch A, Phillips AN, et al. Spectrum of disease in Africans with AIDS in London. *AIDS*. 1996;10:1563-1569.
- Grant AD, Djomand G, De Cock KM. Natural history and spectrum of disease in adults with HIV/ AIDS in Africa. AIDS. 1997;11(suppl B):S43-S54.
- Ssali FN, Kamya MR, Wabwire MF, et al. A prospective study of community-acquired bloodstream infections among febrile adults admitted to Mulago Hospital in Kampala, Uganda. *J Acquir Immune Defic Syndr Hum Retrovirol.* 1998;19:484-499.
- Archibald LK, den Dulk MO, Pallangyo KJ, Reller LB. Fatal *Mycobacterium tuberculosis* bloodstream infections in febrile hospitalized adults in Dar es Salaam, Tanzania. *Clin Infect Dis.* 1998; 26:290-296.
- Archibald LK, McDonald LC, Rheanpumikankit S, et al. Fever and human immunodeficiency virus infection as sentinels for emerging mycobacterial and fungal bloodstream infections in hospitalised patients >15 years old, Bangkok. *J Infect Dis.* 1999;180:87-92.
- McDonald LC, Archibald LK, Rheanpumikankit S, et al. Unrecognised *Mycobacterium tuberculosis* bacteraemia among hospital inpatients in

less developed countries. *Lancet.* 1999;354: 1159-1163.

- Archibald LK, McDonald LC, Nwanyanawu O, et al. A hospital-based prevalence survey of bloodstream infections in febrile patients in Malawi: implications for diagnosis and therapy. J Acquir Immune Defic Syndr Hum Retrovirol. 2000; 181:1414-1420.
- Corbett EL, Churchyard GJ, Charalambos S, et al. Morbidity and mortality in South African gold miners: impact of untreated HIV infection. *Clin Infect Dis.* 2002;34:1251-1258.
- Mohar A, Romo J, Salido F, et al. The spectrum of clinical and pathological manifestations of AIDS in a consecutive series of autopsied patients in Mexico. *AIDS*. 1992;6:467-473.
- Nelson AM, Perriens JH, Kapita B, et al. A clinical and pathological comparison of the WHO and CDC case definitions for AIDS in Kinshasa, Zaire: is passive surveillance valid? *AIDS*. 1993;7:1241-1245.
- Lucas SB, Hounnou A, Peacock C, et al. The mortality and pathology of HIV infection in a west African city. *AIDS*. 1993;7:1569-1579.
- Domoua K, N'Dhatz M, Coulibaly G, et al. Autopsy findings in 70 AIDS patients who died in a department of pneumology in Ivory Coast: impact of tuberculosis. *Med Trop (Mars)*. 1995; 55:252-254.
- Rana FS, Hawken MP, Mwachari C, et al. Autopsy study of HIV-1-positive and HIV-1negative adult medical patients in Nairobi, Kenya. *J Acquir Immune Defic Syndr.* 2000;24:23-29.
- Odhiambo JA, Borgdorff MW, Kiambih FM, et al. Tuberculosis and the HIV epidemic: increasing annual risk of infection in Kenya, 1986-1996. *Am J Public Health*. 1999;89:1078-1082.
- Agerton TB, Valway SE, Blinkhorn RJ, et al. Spread of strain W, a highly drug-resistant strain of *Mycobacterium tuberculosis*, across the United States. *Clin Infect Dis.* 1999;29:85-92.
- Moss AR, Alland D, Telzak E, et al. A city-wide outbreak of a multiple-drug-resistant strain of *My-cobacterium tuberculosis* in New York. *Int J Tuberc Lung Dis.* 1997;1:115-121.
- Moro ML, Gori A, Errante I, et al, for the Italian Multidrug-Resistant Tuberculosis Outbreak Study Group. An outbreak of multidrug-resistant tuberculosis involving HIV-infected patients of two hospitals in Milan, Italy. AIDS. 1998;12:1095-1102.
- Ritacco V, Di Lonardo M, Reniero A, et al. Nosocomial spread of human immunodeficiency virusrelated multidrug-resistant tuberculosis in Buenos Aires. J Infect Dis. 1997;176:637-642.
- Goble M, Iseman MD, Madsen LA. Treatment of 171 patients with pulmonary tuberculosis resistant to isoniazid and rifampicin. *N Engl J Med.* 1993;328:527-532.
- Dye C, Williams BG. Criteria for the control of drug-resistant tuberculosis. *Proc Natl Acad Sci* U S A. 2000;97:8180-8185.
- Dye C, Scheele S, Dolin P, Pathania V, Raviglione MC. Global burden of tuberculosis: estimated incidence, prevalence, and mortality by country. JAMA. 1999;282:677-686.
- Coovadia HM, Jeena P, Wilkinson D. Childhood human immunodeficiency virus and tuberculosis co-infections: reconciling conflicting data. *Int J Tuberc Lung Dis.* 1998;2:844-851.
- Joint United Nations Programme on HIV/AIDS. Report on the Global HIV/AIDS Epidemic, June 2000. Geneva, Switzerland: UNAIDS/WHO; 2000: 13E.
- 37. World Health Organization. *Global Tuberculosis Control*. Geneva, Switzerland: World Health

ARCH INTERN MED/VOL 163, MAY 12, 2003 WWW.ARCHINTERNMED.COM

1019

Organization; 2001. Publication WHO/CDS/TB/ 2001.287.

- Murray CJ, Styblo K, Rouillon A. Health sector priorities review: tuberculosis. In: Jamison DT, Mosley WH, eds. *Disease Control Priorities in Developing Countries*. New York, NY: Oxford University Press; 1993.
- United Nations Population Division. Comprehensive Tables. New York, NY: United Nations; 2001. World Population Prospects, 2000 Revision; vol 1.
- United Nations Population Division. Sex and Age Distribution of the World Population. New York, NY: United Nations; 2001. World Population Prospects, 2000 Revision; vol 2.
- Reider, HL. The Epidemiologic Basis of Tuberculosis Control. Paris, France: International Union Against Tuberculosis and Lung Disease; 1999: 63-87.
- Uplekar MW, Rangan S. Private doctors and tuberculosis control in India. *Tuber Lung Dis.* 1993; 74:332-337.
- Collaborative Group for the Study of Tuberculosis in Spain. Epidemiological trends of tuberculosis in Spain from 1989 to 1992. *Tuber Lung Dis.* 1995;76:522-525.
- Rose AM, Watson JM, Graham C, et al. Tuberculosis at the end of the 20th century in England and Wales: results of a national survey in 1998. *Thorax*. 2001;56:173-179.
- Centers for Disease Control and Prevention. Reported Tuberculosis in the United States, 1999. Atlanta, Ga: US Dept of Health and Human Services; 2000.
- Centers for Disease Control and Prevention. National HIV Prevalence Surveys, 1997 (Summary). Atlanta, Ga: US Dept of Health and Human Services; 1998.
- Malkin JE, Prazuck T, Simonnet F, et al. Tuberculosis and human immunodeficiency virus infection in west Burkina Faso: clinical presentation and clinical evolution. *Int J Tuberc Lung Dis.* 1997;1:68-74.
- Murray J, Sonnenberg P, Shearer SC, Godfrey-Faussett P. Human immunodeficiency virus and the outcome of treatment for new and recurrent pulmonary tuberculosis in African patients. *Am J Respir Crit Care Med.* 1999;159:733-740.
- Elliott AM, Halwiindi B, Hayes RJ, et al. The impact of human immunodeficiency virus on presentation and diagnosis of tuberculosis in a cohort study in Zambia. *J Trop Med Hyg.* 1993;96: 1-11.
- Orege PA, Fine PE, Lucas SB, et al. A case control study on human immunodeficiency virus-1 (HIV-1) infection as a risk factor for tuberculosis and leprosy in western Kenya. *Tuber Lung Dis.* 1993;74:377-381.
- Van den Broek J, Borgdorff MW, Pakker NG, et al. HIV-1 infection as a risk factor for the development of tuberculosis: a case-control study in Tanzania. *Int J Epidemiol*. 1993;22:1159-1165.
- Richards SB, St Louis ME, Nieburg P, et al. Impact of the HIV epidemic on trends in tuberculosis in Abidjan, Côte d'Ivoire. *Tuber Lung Dis.* 1995;76:11-16.
- Shafer RW, Edlin BR. Tuberculosis in patients infected with human immunodeficiency virus: perspective on the past decade. *Clin Infect Dis.* 1996;22:683-704.
- Styblo K. Epidemiology of Tuberculosis: Selected Papers. The Hague, the Netherlands: Royal Netherlands Tuberculosis Association (KNCV); 1991.
- 55. Styblo K. The relationship between the risk of tu-

berculous infection and the risk of developing infectious tuberculosis. *Bull Int Union Tuberc*. 1985; 60:117-119.

- Hilleboe HE. Post-sanatorium tuberculosis survival rates in Minnesota. *Public Health Rep.* 1941; 56:895-907.
- National Tuberculosis Institute Bangalore. Tuberculosis in a rural population of South India: a five-year epidemiological study. *Bull World Health Organ.* 1974;51:473-488.
- Krebs W. Die Fallen von Lungentuberkulose in der aarganuischen Heilstatte Barmelweid aus den Jahren 1912-1927. Der Aarganuischen Heilstatte Barmelweid. 1930:345-379.
- Centers for Disease Control and Prevention. Nosocomial transmission of multidrugresistant tuberculosis among HIV-infected persons: Florida and New York, 1988-1991. MMWR Morb Mortal Wkly Rep. 1991;40:585-591.
- Small P, Schecter G, Goodman P, Sande M, Chaisson R, Hopewell P. Treatment of tuberculosis in patients with advanced human immunodeficiency virus infection. *N Engl J Med.* 1991; 324:289-294.
- Pablos-Mendez A, Sterling TR, Frieden TR. The relationship between delayed or incomplete treatment and all-cause mortality in patients with tuberculosis. *JAMA*. 1996;276:1223-1238.
- Palmieri F, Pellicelli AM, Girardi E, et al. Negative predictors of survival in HIV-infected patients with culture-confirmed pulmonary tuberculosis. *Infection*. 1999;27:331-334.
- Shafer RW, Bloch AB, Larkin C, et al. Predictors of survival in HIV-infected tuberculosis patients. *AIDS*. 1996;10:269-272.
- Whalen C, Horsburgh-CR Jr, Hom D, Lahart C, Simberkoff M, Ellner J. Site of disease and opportunistic infection predict survival in HIVassociated tuberculosis. *AIDS*. 1997;11:455-460.
- Harries AD, Nyangulu DS, Kang'ombe C, et al. Treatment outcome of an unselected cohort of tuberculosis patients in relation to human immunodeficiency virus serostatus in Zomba Hospital, Malawi. *Trans R Soc Trop Med Hyg.* 1998; 92:343-347.
- Ya Diul M, Maher D, Harries A. Tuberculosis case fatality rates in high HIV prevalence populations in sub-Saharan Africa. *AIDS*. 2001;15:143-152.
- Ackah AN, Coulibaly D, Digbeu H, et al. Response to treatment, mortality, and CD4 lymphocyte counts in HIV-infected persons with tuberculosis in Abidjan, Côte d'Ivoire. *Lancet.* 1995; 345:607-610.
- Greenberg AE, Lucas S, Tossou O, et al. Autopsyproven causes of death in HIV-infected patients treated for tuberculosis in Abidjan, Côte d'Ivoire. *AIDS*. 1995;9:1251-1254.
- Churchyard GJ, Corbett EL, Kleinschmidt I, Murray J, Smit J, De Cock KM. Factors associated with an increased case-fatality rate in HIVinfected and non-infected South African gold miners. Int J Tuberc Lung Dis. 2000;4:705-712.
- Styblo K. Overview and epidemiologic assessment of the current global tuberculosis situation with an emphasis on control in developing countries. *Rev Infect Dis.* 1989;11(suppl 2): S339-S346.
- Grzybowski S, Enarson DA. The fate of pulmonary tuberculosis under various treatment programmes. *Bull Int Union Tuberc*. 1978;53:70-75.
- 72. Nunn P, Kibuga D, Gathua S, et al. Cutaneous hypersensitivity reactions due to thiacetazone in

HIV-1 seropositive patients treated for tuberculosis. *Lancet.* 1991;337:627-630.

- Johnson JL, Okwera A, Vjecha MJ, et al. Risk factors for relapse in human immunodeficiency virus type 1 infected adults with pulmonary tuberculosis. *Int J Tuberc Lung Dis.* 1997;1:446-453.
- Nunn P, Brindle R, Carpenter L, et al. Cohort study of human immunodeficiciency virus infection in patients with tuberculosis in Nairobi, Kenya. Am J Respir Crit Care Med. 1992;146:849-854.
- Brindle RJ, Nunn PP, Batchelor BI, et al. Infection and morbidity in patients with tuberculosis in Nairobi, Kenya. *AIDS*. 1993;7:1469-1474.
- Okwera A, Whalen C, Byewaso F, et al. Randomised trial of thiacetazone and rifampicincontaining regimens for pulmonary tuberculosis in HIV-infected Ugandans. *Lancet.* 1994;344: 1323-1328.
- Elliott AM, Halwiindi B, Hayes RJ, et al. The impact of human immunodeficiency virus on mortality of patients treated for tuberculosis in a cohort study in Zambia. *Trans R Soc Trop Med Hyg.* 1995;89:78-82.
- Kassim S, Sassan MM, Ackah A, et al. Twoyear follow-up of persons with HIV-1- and HIV-2-associated pulmonary tuberculosis treated with short-course chemotherapy in West Africa. *AIDS*. 1995;9:1185-1191.
- Van den Broek J, Mfinanga S, Moshiro C, O'Brien R, Mugomela A, Lefi M. Impact of human immunodeficiency virus infection on the outcome of treatment and survival of tuberculosis patients in Mwanza, Tanzania. *Int J Tuberc Lung Dis.* 1998:2:547-552.
- Wiktor SZ, Sassan MM, Grant AD, et al. Efficacy of trimethoprim-sulphamethoxazole prophylaxis to decrease morbidity and mortality in HIV1-infected patients with tuberculosis in Abidjan, Côte d'Ivoire: a randomised controlled trial. *Lancet.* 1999;353:1469-1475.
- Connolly C, Reid A, Davies G, Sturm W, McAdam KP, Wilkinson D. Relapse and mortality among HIV-infected and uninfected patients with tuberculosis successfully treated with twice weekly directly observed therapy in rural South Africa. *AIDS*. 1999;13:1543-1547.
- Girardi E, Palmeieri F, Cingolani A, et al. Changing clinical presentation and survival in HIVassociated tuberculosis after highly active antiretroviral therapy. *J Acquir Immune Defic Syndr*. 2001;26:326-331.
- Conti S, Masocco M, Pezzotti P, et al. Differential impact of combined antiretroviral therapy on the survival of Italian patients with specific AIDSdefining illnesses. *J Acquir Immune Defic Syndr*. 2000;25:451-458.
- Dean GL, Edwards SG, Ives NJ, et al. Treatment of tuberculosis in HIV-infected persons in the era of highly active antiretroviral therapy. *AIDS*. 2002; 16:75-83.
- Mallory KM, Churchyard GJ, Kleinschmidt I, De Cock KM, Corbett EL. Impact of HIV infection on rates of recurrence after treatment for tuberculosis in South African gold miners. *Int J Tuberc Lung Dis.* 2000;4:455-462.
- Connolly C, Davies GR, Wilkinson D. Impact of the human immunodeficiency virus epidemic on mortality among adults with tuberculosis in rural South Africa, 1991-1995. *Int J Tuberc Lung Dis.* 1998;2:919-925.
- Kang'ombe C, Harries AD, Banda H, et al. High mortality rates in tuberculosis patients in Zomba Hospital, Malawi, during 32 months of follow-up. *Trans R Soc Trop Med Hyg.* 2000;94:305-309.
- 88. Sonnenberg P, Murray J, Glynn JR, Shearer S,

ARCH INTERN MED/VOL 163, MAY 12, 2003 WWW.ARCHINTERNMED.COM

1020

Kambashi B, Godfrey-Faussett P. HIV-1 and recurrence, relapse, and reinfection of tuberculosis after cure: a cohort study in South African mineworkers. *Lancet*. 2001;358:1687-1693.

- Driver CR, Munsiff SS, Li J, Kundamal N, Osahan SS. Relapse in persons treated for drugsusceptible tuberculosis in a population with high coinfection with human immunodeficiency virus in New York City. *Clin Infect Dis.* 2001;33: 1762-1769.
- Sterling TR, Alwood K, Gachuhi R, et al. Relapse rates after short-course (6-month) treatment of tuberculosis in HIV-infected and uninfected persons. *AIDS*. 1999;13:1899-1904.
- Uplekar M, Juvekar S, Morankar S, Rangan S, Nunn P. Tuberculosis patients and practitioners in private clinics in India. *Int J Tuberc Lung Dis.* 1998;2:324-329.
- De Cock KM, Soro B, Coulibaly IM, Lucas SB. Tuberculosis and HIV infection in sub-Saharan Africa. JAMA. 1992;268:1581-1587.
- Banda H, Kang'ombe C, Harries AD, et al. Mortality rates and recurrent rates of tuberculosis in patients with smear-negative pulmonary tuberculosis and tuberculous pleural effusion who have completed treatment. Int J Tuberc Lung Dis. 2000;4:968-974.
- Harries AD, Nyirenda TE, Banerjee A, Boeree MJ, Salaniponi FM. Treatment outcome of patients with smear-negative and smear-positive pulmonary tuberculosis in the National Tuberculosis Control Programme, Malawi. *Trans R Soc Trop Med Hyg.* 1999;93:443-446.
- Harries AD, Nyangulu DS, Banda H, et al. Efficacy of an unsupervised ambulatory treatment regimen for smear-negative pulmonary tuberculosis and tuberculous pleural effusion in Malawi. Int J Tuberc Lung Dis. 1999;3:402-408.
- Hargreaves NJ, Kadzakumanja O, Whitty CJ, Salaniponi FM, Harries AD, Squire SB. 'Smearnegative' pulmonary tuberculosis in a DOTS programme: poor outcomes in an area of high HIV seroprevalence. *Int J Tuberc Lung Dis.* 2001;5: 847-854.
- World Health Organisation. International Union Against Tuberculosis and Lung Diseases. Royal Netherlands Tuberculosis Association: revised international definitions of tuberculosis control. Int J Tuberc Lung Dis. 2001;5:213-215.
- The World Health Report 2002. Geneva, Switzerland: World Health Organization; 2002. Available at: http://www.who.int/whr/2002/en.
- Tanzania Tuberculin Survey Collaboration. Tuberculosis control in the era of the HIV epidemic: risk of tuberculosis infection in Tanzania, 1983-1998. *Int J Tuberc Lung Dis.* 2001;5:103-112.
- Glynn JR, Warndorff DK, Malema SS, et al. Tuberculosis: associations with HIV and socioeconomic status in rural Malawi. *Trans R Soc Trop Med Hyg.* 2000;94:500-503.

- Range N, Ipuge YA, O'Brien RJ, et al. Trend in HIV prevalence among tuberculosis patients in Tanzania, 1991-1998. *Int J Tuberc Lung Dis.* 2001;5:405-412.
- 102. US Bureau of the Census, Population Division, International Programs Center. *HIV/AIDS Surveillance Database, July 2000.* Washington, DC: US Bureau of the Census; 2000.
- World Health Organization. Global Tuberculosis Control: Surveillance, Planning and Financing. Geneva, Switzerland: World Health Organization; 2002. Publication WHO/CDS/TB/2002.295.
- Quigley MA, Mwinga A, Hosp M, et al. Longterm effect of preventive therapy for tuberculosis in a cohort of HIV-infected Zambian adults. *AIDS*. 2001;15:215-222.
- 105. Jones JL, Hanson DL, Dworkin MS, De Cock KM, for the Adult/Adolescent Spectrum of HIV Disease Group. HIV-associated tuberculosis in the era of highly active antiretroviral therapy. *Int J Tuberc Lung Dis.* 2000;4:1026-1031.
- Girardi E, Antonucci G, Vanacore P, et al. Impact of combination antiretroviral therapy on the risk of tuberculosis among persons with HIV infection. *AIDS*. 2000;14:1985-1991.
- Martin V, Cayla JA, Bolea A, Castilla J. *Mycobacterium tuberculosis* and human immunodeficiency virus co-infection in intravenous drug users on admission to prison. *Int J Tuberc Lung Dis.* 2000;4:41-46.
- Smith DK, Gwinn M, Selik RM, et al. HIV/AIDS among African Americans: progress or progression? AIDS. 2001;14:1237-1248.
- 109. Espinal MA, Laszlo A, Simonsen L, et al, for the World Health Organization-International Union Against Tuberculosis and Lung Disease Working Group on Anti-Tuberculosis Drug Resistance Surveillance. Global trends in resistance to antituberculosis drugs. N Engl J Med. 2001; 344:1294-1303.
- 110. Dehne KL, Pokrovskiy V, Kobyshcha Y, Schwartlander B. Update on the epidemics of HIV and other sexually transmitted infections in the newly independent states of the former Soviet Union. *AIDS*. 2000;14(suppl 3):S75-S84.
- Punnotok J, Shaffer N, Naiwatanakul T, et al. Human immunodeficiency virus-related tuberculosis and primary drug resistance in Bangkok, Thailand. Int J Tuberc Lung Dis. 2000;4:537-543.
- Dye C, Espinal MA, Watt C, Mbiaga C, Williams BG. Worldwide incidence of multidrug-resistant tuberculosis. J Infect Dis. 2001;185:1197-1202.
- 113. Corbett EL, Churchyard GJ, Clayton TC, et al. HIV infection and silicosis: the impact of two potent risk factors on mycobacterial disease incidence in South African miners. AIDS. 2000;14:2759-2768.
- Selwyn PA, Sckell BM, Alcabes P, Friedland GH, Klein RS, Schoenbaum EE. High risk of active tuberculosis in HIV-infected drug users with cutaneous anergy. *JAMA*. 1992;268:504-509.

- 115. Klein RS, Gourevitch MN, Teeter R, Schoenbaum EE. The incidence of tuberculosis in drug users with small tuberculin reaction sizes. *Int J Tuberc Lung Dis.* 2001;5:707-711.
- 116. Ferreira MM, Ferrazoli L, Palaci M, et al. Tuberculosis and HIV infection among female inmates in Sao Paulo, Brazil: a prospective cohort study. J Acquir Immune Defic Syndr Hum Retrovirol. 1996;13:177-183.
- 117. Braun MM, Badi N, Ryder RW, et al. A retrospective cohort study of the risk of tuberculosis among women of childbearing age with HIV infection in Zaire. *Am Rev Respir Dis.* 1991;143: 501-504.
- 118. Allen S, Batungwanayo J, Kerlikowske K, et al. Twoyear incidence of tuberculosis in cohorts of HIVinfected and uninfected urban Rwandan women. *Am Rev Respir Dis.* 1992;146:1439-1444.
- 119. Leroy V, Msellati P, Lepage P, et al. Four years of natural history of HIV-1 infection in African women: a prospective cohort study in Kigali (Rwanda), 1988-1993. J Acquir Immune Defic Syndr Hum Retrovirol. 1995;9:415-421.
- Reider HL, Cauthen GM, Comstock GW, Snider DE Jr. Epidemiology of tuberculosis in the United States. *Epidemiol Rev.* 1989;11:79-98.
- 121. Dye C, Zhao F, Scheele S, Williams BG. Evaluating the impact of tuberculosis control: number of deaths prevented by short-course chemotherapy in China. Int J Epidemiol. 2000;29:564.
- Suarez P, Watt CJ, Alarcon E, et al. The dynamics of tuberculosis in response to 10 years of intensive control effort in Peru. *J Infect Dis.* 2001; 184:473-478.
- 123. Celentano DD, Nelson KE, Lyles CM, et al. Decreasing incidence of HIV and sexually transmitted diseases in young Thai men: evidence for success of the HIV/AIDS control and prevention program. *AIDS*. 1998;12:F29-F36.
- Merson MH, Dayton JM, O'Reilly K. Effectiveness of HIV prevention interventions in developing countries. *AIDS*. 2000;14(suppl):S68-S84.
- 125. Grosskurth H, Gray R, Hayes R, Mabey D, Wawer M. Control of sexually transmitted diseases for HIV-1 prevention: understanding the implications of the Mwanza and Rakai trials. *Lancet*. 2000;355:1981-1987.
- 126. The Voluntary HIV-1 Counseling and Testing Efficacy Study Group. Efficacy of voluntary HIV-1 counselling and testing in individuals and couples in Kenya, Tanzania, and Trinidad: a randomised trial. *Lancet.* 2000;356:103-112.
- Frieden TR, Fujiwara PI, Washko RM, Hamburg MA. Tuberculosis in New York City: turning the tide. *N Engl J Med.* 1995;333:229-333.
- De Cock KM, Chaisson RE. Will DOTS do it? a reappraisal of tuberculosis control in countries with high rates of HIV infection. *Int J Tuberc Lung Dis.* 1999;3:457-465.