

Outcomes for Efavirenz versus Nevirapine-Containing Regimens for Treatment of HIV-1 Infection: A Systematic Review and Meta-Analysis

Prinitha Pillay^{1,2,3}*, Nathan Ford^{2,4}, Zara Shubber⁵, Rashida A. Ferrand³

1 Wits Reproductive Health and HIV Institute, Faculty of Health Sciences, University of the Witwatersrand, Johannesburg, South Africa, 2 Médecins Sans Frontières, Johannesburg, South Africa, 3 London School of Hygiene and Tropical Medicine, London, United Kingdom, 4 Centre for Infectious Disease Epidemiology and Research, University of Cape Town, Cape Town, South Africa, 5 Department of Infectious Disease Epidemiology, Faculty of Medicine, Imperial College, London, United Kingdom

Abstract

Introduction: There is conflicting evidence and practice regarding the use of the non-nucleoside reverse transcriptase inhibitors (NNRTI) efavirenz (EFV) and nevirapine (NVP) in first-line antiretroviral therapy (ART).

Methods: We systematically reviewed virological outcomes in HIV-1 infected, treatment-naive patients on regimens containing EFV versus NVP from randomised trials and observational cohort studies. Data sources include PubMed, Embase, the Cochrane Central Register of Controlled Trials and conference proceedings of the International AIDS Society, Conference on Retroviruses and Opportunistic Infections, between 1996 to May 2013. Relative risks (RR) and 95% confidence intervals were synthesized using random-effects meta-analysis. Heterogeneity was assessed using the I² statistic, and subgroup analyses performed to assess the potential influence of study design, duration of follow up, location, and tuberculosis treatment. Sensitivity analyses explored the potential influence of different dosages of NVP and different viral load thresholds.

Results: Of 5011 citations retrieved, 38 reports of studies comprising 114 391 patients were included for review. EFV was significantly less likely than NVP to lead to virologic failure in both trials (RR 0.85 [0.73–0.99] $I^2 = 0\%$) and observational studies (RR 0.65 [0.59–0.71] $I^2 = 54\%$). EFV was more likely to achieve virologic success than NVP, though marginally significant, in both randomised controlled trials (RR 1.04 [1.00–1.08] $I^2 = 0\%$) and observational studies (RR 1.06 [1.00–1.12] $I^2 = 68\%$).

Conclusion: EFV-based first line ART is significantly less likely to lead to virologic failure compared to NVP-based ART. This finding supports the use of EFV as the preferred NNRTI in first-line treatment regimen for HIV treatment, particularly in resource limited settings.

Citation: Pillay P, Ford N, Shubber Z, Ferrand RA (2013) Outcomes for Efavirenz versus Nevirapine-Containing Regimens for Treatment of HIV-1 Infection: A Systematic Review and Meta-Analysis. PLoS ONE 8(7): e68995. doi:10.1371/journal.pone.0068995

Editor: Matthew P. Fox, Boston University, United States of America

Received March 27, 2013; Accepted June 3, 2013; Published July 22, 2013

Copyright: © 2013 Pillay et al. This is an open-access article distributed under the terms of the Creative Commons Attribution License, which permits unrestricted use, distribution, and reproduction in any medium, provided the original author and source are credited.

Funding: PP conducted this review for her MSc through the LSHTM, which was financially supported by Medecins Sans Frontieres(MSF). PP receives a salary from Wits Reproductive Health and HIV Institute and is an unpaid Board member for MSF South Africa. RF receives a grant from Wellcome Trust. The funders had no role in study design, data collection and analysis, decision to publish, or preparation of the manuscript.

Competing Interests: The authors have declared that no competing interests exist.

* E-mail: prinithapillay@yahoo.co.uk

Introduction

According to the 2010 World Health Organisation (WHO) HIV treatment guidelines [1], the choice of non-nucleoside reverse transcriptase inhibitor (NNRTI) for first-line antiretroviral therapy (ART) for HIV-1 infected adults is either efavirenz (EFV) or nevirapine (NVP), in combination with either zidovudine (AZT) or tenofovir (TDF) and lamivudine (3TC) or emtricitabine (FTC). In contrast, the US Department of Health and Human Services [2] and the International AIDS Society US guidelines [3] recommend a preference for EFV over NVP for first-line therapy. More recently, WHO has recommended that EFV should be considered as the preferred first-line NNRTI [4]. A previous Cochrane review concluded that there was no difference in efficacy between the two drugs but found a higher risk of acquired resistance for patients on

NVP [5]. This finding was dominated by the large 2NN Study comparing NVP and EFV regimens that found no difference in efficacy between the two drugs [6]. A more recent review comparing the use of these drugs specifically with TDF-containing regimens concluded that EFV had superior virological efficacy [7].

In order to provide evidence in support of future regimen choice, this systematic review provides an updated assessment of the evidence regarding comparative efficacy of these two NNRTI drugs as part of first-line antiretroviral therapy.

Methods

1

Criteria for Considering Studies for this Review

Types of studies. This review considers both experimental and epidemiological study designs, including randomized con-

trolled trials (RCTs), non-randomised controlled trials, quasiexperimental, before and after studies, prospective, retrospective and comparative cohort studies, and analytical cross-sectional studies for inclusion.

Types of participants. This review considered studies that included HIV-1 infected individuals who have not been previously exposed to combination ART. For studies that include participants irrespective of previous exposure, only data from ART-naive patients were extracted. Exclusions included pregnant women, ART experienced patients, virological failure (rebound) in patients previously suppressed, where no viral load measurements were done, and studies with planned switching to EFV or NVP.

Type of interventions. This review included studies that evaluated EFV as compared to NVP-containing regimens in a combination of three antiretroviral drugs only. The triple drug combination therapy must contain two NRTIs with either EFV or NVP. If cohorts report on other drugs in combination with EFV or NVP, or two NRTIs and a protease inhibitor, then only data for combination ART of two NRTIs with NVP or EFV were extracted.

Types of outcome measures. This review considers studies that included the following outcome measures:

1. Primary Outcomes

Virologic outcomes: comparison using plasma HIV-1 RNA levels as measure of efficacy. Success was defined as HIV-1 RNA plasma levels less than a value (copies/ml) as defined by the authors/studies. Failure was defined as HIV-1 RNA plasma levels more than a value (copies/ml) specified by the authors/studies. If several time points are reported, data from the last point of analysis was used.

2. Secondary Outcomes

Treatment termination/discontinuation (any cause) and mortality were sought.

Search Strategy

(See Table S1 for details of search strategy).

A preliminary search of PubMed and Embase was undertaken to identify key text words contained in the titles and abstracts of relevant articles, and of the index terms used to describe an article. A second search, using all identified keywords and index terms, was then undertaken across the following databases: PubMed, Embase and Cochrane Central Register of Controlled Trials (Central). The bibliographies of all 139 full text reports and articles were searched for additional studies. No language or geographical restriction was applied. Finally, the abstract database of all conferences of the International AIDS Society and the Conference on Retroviruses and Opportunistic Infections was searched. Studies published from January 1996 (the advent of triple combination ART) to 01 May 2013 were considered for inclusion in this review. All titles and abstracts were reviewed, duplicates excluded and articles meeting the pre-defined inclusion criteria were selected.

Data Extraction and Analysis

Data were extracted into pre-piloted Microsoft Excel tables and included details about the interventions, populations, study methods and outcomes of significance. Key outcome data extractions were verified by duplicate extraction. Data analysis was conducted using RevMan version 5.0 [8]. Papers selected for review were assessed for risk of bias according to the following criteria: random sequence generation (selection bias), allocation

concealment (selection bias), blinding of participants and personnel (performance bias), blinding of outcome assessment (detection bias), selective reporting (reporting bias), comparability of baseline groups, application of intent-to-treat analysis, and proportion lost-to follow up (see Table S2). Quality assessment on design of study, risk of bias, inconsistency, indirectness and imprecision were assessed using the GRADE framework [9] (www. gradeworkinggroup.org). Where sufficient studies were available, publication bias was assessed visually using funnel plots.

Relative risks (RR) for primary and secondary outcomes were calculated on an intent-to-treat basis and pooled using random effects meta-analysis. Where statistical pooling was not possible or deemed inappropriate, study-specific outcomes are presented.

Heterogeneity was examined using the χ^2 statistic with a significance level of >0.10, and the I² statistic with an I² estimate greater than 50% was considered indicative of moderate to high levels of heterogeneity [10]. The DerSimonian-Laird random-effects method was used to recognize and anchor studies as a sample of all potential studies, and to incorporate an additional between-study component to the estimate of variability. If significant statistical heterogeneity was found, and where feasible, subgroup analyses were done to explore differences in outcomes according to study design, duration of follow up, virological failure or success as reported by the studies, studies for patients on tuberculosis (TB) treatment, and study setting. Sensitivity analysis explored the potential influence of NVP dosing schedule (200 mg twice daily and 400 mg once daily) and differing thresholds of virologic failure.

Results

Description of Studies

The search yielded 4990 abstracts, with 21 additional articles identified from references of key articles. One hundred and thirty nine articles were reviewed in full and 38 were included in the final analysis (Fig. 1). In total, this review includes virologic outcome data from 114,391 HIV-I-infected, combination ART-naive patients from 27 countries. Most of the virological outcome data are from high-income resource-rich settings and only eleven published papers reported data from resource-limited settings (South Africa, Nigeria, Senegal, Zambia, Botswana, Zimbabwe, Uganda, Thailand, Mozambique, Burkina Faso and India). The final included studies comprised of 10 randomised trials (data from 11 articles with additional long term data on the 2NN study [6] from a second publication [11]); 15 prospective cohorts and 13 retrospective cohorts. One RCT [12] also reported on a nonrandomised cohort, but this cohort was not included as the outcomes were not disaggregated by the NRTI backbone.

RCTs contributed 2% of total patient data, prospective cohort studies contributed 57% of data, and the remainder (41%) came from retrospective cohorts. In total, 63% of patients were on EFV.

The majority of studies compared EFV 600 mg once daily against NVP 200 mg twice daily. One study adjusted EFV dose to weight [13], and two studies used NVP 400 mg once daily [14,15]. Fifteen studies did not report NVP dosage, and were all assumed to use 200 mg twice daily as this is the standard recommended dosage [1].

NRTI backbones used differed between studies. Stavudine (d4T)/3TC were used in 21 studies and 9 studies did not use this NRTI backbone at all. AZT/3TC was used in 21 studies and 9 studies did not use this backbone at all. TDF/3TC or TDF/FTC was used less frequently, in only 7 studies. Seven studies did not report on NRTI backbones used.

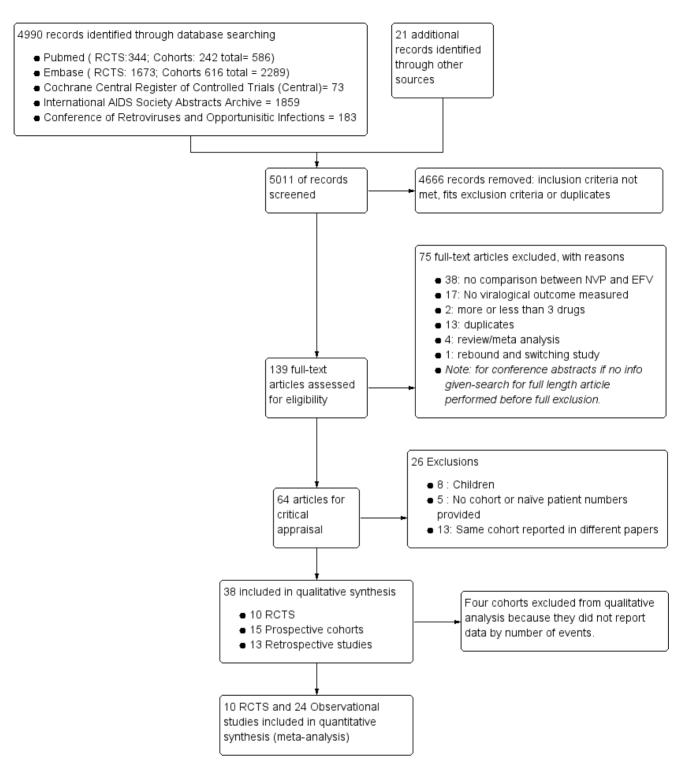


Figure 1. Search strategy. doi:10.1371/journal.pone.0068995.g001

Sample sizes ranged from 50 patients [16] to >27,000 patients [17]. Over half of all studies (n = 20) were published after 2008.

Overall, more females were likely to be on NVP as EFV use has, until recently, been contra-indicated in pregnancy [18]. Only one study, the HIV-CAUSAL collaboration [19], excluded those with AIDS-defining illness. Baseline characteristics are summarized in Table 1.

Six studies were done exclusively in TB/HIV co-infected patients [13,20,21,22,23,24]. Another study included 188 patients on EFV and 86 patients on NVP who were co-infected with TB [25] while 36.1% of the IeDEA cohort [17] and 6.7% of the Kheth'Impilo cohort [26] were TB co-infected. These studies do not report the virologic outcomes of those co-infected patients and were thus not included in that subgroup meta-analysis.

Table 1. Baseline characteristics of patients on NVP and EFV by study design.

Randomisec	Randomised controlled trials														
Study and Cohort	Setting and Total patients in Cohort	Nevirapine (NVP)	4:					Efavirenz (EFV)	EFV)					Time point of analysis (weeks)	HIV Virologic outcome definition
		Median Age	Female %	Median Baseline CD4 cells/ mm3	Median Baseline viral load copies/ml % with Or log10c/ AIDS or ml CDC/C	% with AIDS or CDC/C	Total on NVP	Median Age	Female %	Median Baseline CD4 cells/mm3	Median Baseline viral load copies/ml or log10c/ml	% with AIDS or CDC/C	Total on EFV		
Wit et a/ (2007) 2NN [11]	North & South America, Australia, South Africa, Europe, Thailand (n = 567)	34	39%	170	4,7	22%	224	33	32%	190	4,7	18,7%	223	49–144	VF>50
van den Berg-Wolf et al (2008) CPCRA [12]	US (n = 228)	36	22%	196	5.1	37%	117	38	23%	181	5.0	38%	=	>32	VF>1000 VS<50
Nunez et a/ (2002) SENC [14] ¹	Madrid, Spain (n = 67)	35	22%	353	23952	%9	36	35	23%	416	22789	16%	31	@48	VF>50 VS<50
Swaminatha et a/ (2011) [15] ¹	Swaminathan Southern India <i>et al</i> (2011) (n = 116) [15]	38	23%	83	282000	1	57	34	17%	82	362000	1	59	@ 24	VF>400
Manosuthi et al (2009) N2R [20] ²	Thailand (n=142)	38	31%	56	5.75		17	36	33%	75	5.75		71	@48	VS<50 VF>1000
Bonnet et a/ (2013) CARINEMO [21] ²	Mozambique (n = 570)	1	1	92	5.5	ı	285	ı	1	98	5.6	1	285	@48	VS<50
Matteelli et al (2013) [22] ²	Burkina Faso (n = 69)38)38	51%	1	1	1	33	38	515	1	1		36	@24 &@48w	ı
Wester et al (2010) TSHEPO [27]	Gaborone, Botswana(n = 658)	33	71%	199	183000	7,7%	325	33	%89	199	204000	10,2%	325	>16	>5000 &>400 ³ VS<50
Ayala Gayta <i>et al</i> (2004) [38]	Ayala Gaytan Mexico (n = 58) <i>et al</i> (2004) [38]	32	18%	143	1	71%	24	36	20%	131	1	83%	19	@24 & @48	VS<400
Landman et a/ (2011) DAYANA [39]	Cameroon, Senegal 39 (n = 110)	39	%99	200	5,4	1	31	39	%99	200	5,4	1	30	@16 & @48	VS<50
Prospective Cohorts	Cohorts														

Table 1. Cont.

Prospective Cohorts	Cohorts														
Study and Cohort	Setting and Total patients in Cohort	ial Nevirapine (NVP)	e (NVP)					Efavirenz (EFV)	(EFV)					Time point of analysis (weeks)	Virologic outcome definition
		Median Age	Female %	Median Baseline CD4 cells/ mm3	Median Baseline viral load copies/ml or log10c/ ml	% with AIDS or CDC/C	Total on NVP	Median Age	Female %	Median Baseline CD4 cells/ mm3	Median Baseline viral load copies/ml or log10c/ml	% with AIDS or CDC/C	Total on EFV		
Study and Cohort	Setting and Total patients in Cohort	tal Nevirapine (NVP)	e (NVP)					Efavirenz (EFV)	(EFV)					Time point of analysis (weeks)	Virologic outcome definition
		Median Age	Female %	Median Baseline CD4 cells/ mm3	Median Baseline viral load copies/ml or log10c/ ml	% with AIDS or CDC/C	Total on NVP	Median Age	Female %	Median Baseline CD4 cells/ mm3	Median Baseline viral load copies/ml or log10c/ml	% with AIDS or CDC/C	Total on EFV		
Perez-Elias <i>et al</i> (2005) [16]	Spain (n = 100)	38	27.5%	312	4.9	17,6%	23	38	27,5%	312	4,9	17,6%	28	@48	VS<50
Fox <i>et al</i> (2012) IDEA [17]	South Africa (n=19645)	1	%99	93	00059	70%	5243	1	%99	93	92000	20%	14402	>24	VF>1000
HIV-CAUSAL (2012) [19]	L USA, UK Netherlands France, Switzerland, Spain, Greece, France,(n = 19863)	- 43 c'	31.9%	1	ı	1	8129	ı	21,7%	ı	1	ı	15336	@48	VF>400
Keiser <i>et al</i> (2002) [40]	US (n = 1078)	37	18%	310	3.87	1	523	37	17%	264	4.37	1	555	48–96	VS<400
Annan <i>et al</i> (2009) [41]	Chelsea, UK $(n = 994)$	37	20%	173	4.9	I	271	38	12%	173	4.9	ı	723	>12-24	VS<500
Reekie <i>et al</i> (2011) EUROSIDA [42]	Europe, Israel, Argentina (n = 603)	40	29,8%	359	2.7	24,2%	166	40	24,8%	323	3.59	25,2%	561	24–192	VS<500
Hamers <i>et al</i> (2012) PASER [43]	Kenya, Nigeria, South Africa, Uganda, Zambia, Zimbabwe (n=2579)	38	58%	133	ч	17%	1037	38	28%	133	٠,	17%	1542	@48	VF>400
Cortes <i>et a</i> l (2010) [44]	Chile (n = 5120)	N R		151	1		1080	1		98	ı	1	3107	@192	VS<80
Castelnuovo <i>et al</i> (2011) [45]	• Kampala, Uganda (n=559)	34	%69	107			350	34	%69	107			123	24–192	VF>1000

Table 1. Cont.

Study and Cohort	Setting and Total patients in Cohort		Nevirapine (NVP)					Efavirenz (EFV)	: (EFV)					Time point of analysis (weeks)	Virologic outcome definition
		Median Age	Female %	Median Baseline Ie CD4 cells/ mm3	Median Baseline viral load copies/ml s/ or log10c/ ml	I % with :/ AIDS or CDC/C	Total on NVP	Median Age	Female %	Median Baseline CD4 cells/ mm3	Median Baseline viral load copies/ml or log10c/ml	% with AIDS or CDC/C	· Total on EFV		
ART CC (2006) [46]	20 countries in Europe, Argentina, USA, UK, Canada,(n=17666)	36	1	293	4.7	12%	2378	36	1	225	4.9	22%	2254	@ 24	VF>500
Mugavero (2008) ART CC(b) [47]	20 countries in Europe, Argentina, USA, UK, Canada (n = 13546)	36	39%	260	4.7	12%	2151	39	22%	207	4.9	22%	3788	<i>@</i> 24	VF>500
Hartmann <i>et al</i> (2005) NEEF [48]	Germany (n = 622)	R.	23%	317	4.18	19%	98		27%	263	4,73	15%	52	@48	VS<50
Manfredi <i>et al</i> (2004) [49]	Italy (n-662)	35	38%	365	4.4	12%	73	35	36%	345	4,5	14%	18	24–48	VS<50
de Beaudrap et al (2008) ANRS 1215/ 1290 [50]	de Beaudrap Senegal (n = 404) et al (2008) ANRS 1215/ 1290 [50]	36	28%	189	4.94	38%	47	37	48%	158	5,28	%95	170	1	VS<500
Wallis et al (2012) CIPRA-SA [51]	South Africa (n = 812)	1	71%	164	5.1	34,7%	153	1	71%	164	5,1	34,7%	597	>24	VF>1000
Retrospective Cohorts	e Cohorts														
Study and Cohort	Setting and Total patients in Cohort	Nevirapine (NVP)	ne (NVP)					Efavirenz (EFV)	EFV)					Time point Virologic of analysis outcome (weeks) definition	Virologic outcome definition
		Median Age	Female %	Median Baseline Female CD4 cells/ % mm3	Median Baseline viral load copies/ml or log10c/ml	% with AIDS or CDC/C	Total on NVP	Median Age	Female %	Median Baseline CD4 cells/ mm3	Median Baseline viral load copies/ml or log10c/ml	AIDS or CDC/ C%	Total on EFV		
Villar <i>et a</i> l (2011) [13] ²	Barcelone, Spain $(n = 63)$	ı	16%	98	5,3	ı	13	ı	16%	98	ı	ı	50	@48	VF>50
Shipton et al Gaborone, (2009) Masa Botswana [23] ²	Shipton <i>et al</i> Gaborone, (2009) Masa Botswana (n=155) [23] ²	32	%96	81	506486	ı	130	39	35%	76	521843	ı	180	12–48	VS<400

Table 1. Cont.

Study and Cohort	Setting and Total patients in Cohort	Nevirapine (NVP)	ne (NVP	(Efavirenz (EFV)	(EFV)					Time point of analysis (weeks)	Time point Virologic of analysis outcome (weeks) definition
		Median Age	Female %	Median Baseline Female CD4 cells/ % mm3	Median Baseline viral load copies/ml or log10c/ml	% with AIDS or CDC/C	Total on NVP	Median Age	Female %	Median Baseline CD4 cells/ mm3	Median Baseline viral load copies/ml or log10c/ml	AIDS or CDC/ C%	Total on EFV		
Manosuthi et al (2008) [24] ²	Thailand (n=188)	35	26%	36	5,7	1	111	36	30%	36	5,6	1	77	@24	VS<50
Amoroso et a/ (2012) AIDSRelief [25]	Kenya, Uganda, Zambia, Nigeria (n=3862)	38	1	1	1	ı	2209	38	1	1	1	1	1703	1	VS<400
Bock <i>et al</i> (2010) [26]	South Africa (n = 19441)	36	%8′65	107	ı	1	7909	31	88,6%	132	ı	1	19441	@24	VS<400
Cozzi-Lepri et al (2002) ICONA [28]	Italy (n=694)	35	35%	423	4,6	2,9%	171	35	28,7%	307	4,7	20,2%	46	24–72	VF>500
Braithwaite et al (2007) 'Veterans' [33]	Veterans Affairs Healthcare System, US (n = 6394)	,	1,8%	313	4,5	I	512	47	2,8%	232	4,8	1	1140	24-72	VS<500
Nachega <i>et al</i> (2008)Aid for Aids [34]	South Africa (n = 2817)	36	%5′29	171	5,1	I	995	37	%60,3%	136	5,2	1	1822	24–96	VF>400
Chung and Fichtenbaum (2002) [49]	USA (n=1664)	35	13%	155	81655	1	N N	35	13%	155	81655	1	1	@24	VS<400
Darin <i>et al</i> (2010) PEPFAR Nigeria [52]	Nigeria (n=8418)	35	%29	142	1	I	6254	35	%2%	142	1	1	2164	@48	VF>1000
von Giesen <i>et al</i> (2003) [53]	Germany (n = 733)	42	22%	ı	ı	95%	131	45	19,6%	I	0	%89	132	1	VF>10000
Cescon <i>et al</i> (2010) CANOC [54]	Pritish Columbia, Ontaria and Quebec, Canada (n = 3555)	, 40	%08	1	ı	13%	675	40	%08	1	0	13%	952	>48	VS<50
Manosuthi <i>et al</i> (2004) [55] ²	Bangkok (n=66)	ı	41,7%	ı	I	ı	30	ı	27,6%	ı	ı	ı	36	1	VS<400

¹These two studies compared NVP 400 mg once daily to EFV 600 mg once daily. All other studies compared NVP200 mg twice daily to EFV 600 mg once daily.

²Studies in TB/HIV co-infected patients on TB treatment.

³after July 2007, the definition of failure changed from more than 5000copies/ml to more than 400copies/ml.

Abbreviations: EFV efavirenz NVP nevirapine Dash (-) Not provided VS Virologic suppression VF Virologic failure Italics: Overall cohort characteristics not differentiated by NNRTI.

doi:10.1371/journal.pone.0068995.t001

Risk of Bias and GRADE Assessment

The assessment of the overall quality of the studies is summarised in Table S2. Only two trials reported on allocation concealment [6,15], and all studies were open label. Three of the randomised studies were partly or fully funded by the pharmaceutical industry [11,12,27], and this was disclosed in their publications; the others did not report on their source of funding (see Table S2). Two observational studies took a random selection from the observational cohort for their analysis [23,25]. Only 13 studies (five of ten RCTs and eight observational cohorts) reported loss to follow-up figures and all were below 20% (0.5% to 19.8%) (Table S2).

The evidence from RCTs was considered to be high quality for critical outcomes: there were no evidence of serious risk of bias, inconsistency, imprecision or indirectness In contrast, the evidences from observational studies was judged to be of very low quality, mainly due to risk of bias (lack of random sampling, baseline imbalances, and retrospective design), and inconsistency in the direction and imprecision in the confidence intervals around the point estimates. There were some well-designed prospective cohort and collaborative cohort studies that were rated to be of moderate quality, but this was not sufficient to upgrade the quality of the observational data overall.

Publication bias was assessed by funnel plot (Fig. 2) and the eggers test for small study effects; these analyses were limited to the primary outcomes of virologic failure and success for observational studies because there were too few RCTs to allow these analyses to be performed. No significant bias was detected for either outcome (p = 0.2).

Virologic Failure

Six RCTs (n=1572) provided evidence for the primary outcome of virologic failure. Overall, 16.7% on EFV and 20.7% of NVP patients failed treatment (RR 0.85 [0.73–0.99], I^2 =0%) (Fig. 3). This result was consistent for the estimates derived by pooling data from nine observational studies (n=67483): 7% of patients taking EFV versus 10.5% of those on NVP were observed to have failed treatment (RR 0.65 [0.59–0.71]) (Fig. 3). There was significant heterogeneity between studies (I^2 =54%), which was largely explained by the inclusion of the large, combined cohorts of IeDEA [17] and the HIV CAUSAL Collaboration [19].

Virologic Success

There was a marginal significance between the two drugs, with EFV being more likely to achieve virological success compared to NVP. Eight RCT (n = 2550) that measured virologic success (HIV-1 RNA copies/ml less than a specified cut-off value) showed that patients on EFV (73.7%) were more likely to achieve success than those taking NVP (200 mg twice daily) (70.4%) with a pooled RR of 1.04 [95%CI 1.00–1.08], and no heterogeneity between the studies was observed ($I^2 = 0\%$) (Fig. 4). Observational studies that reported on success (13 of 28; n = 14778) also reported better rates of suppression; 63.7% for EFV versus 60.1% for NVP with a pooled RR of 1.06 [1.00–1.12] (Fig. 4). Heterogeneity was moderate ($I^2 = 68\%$) and in subgroup analysis this appeared to be largely explained by the inclusion of retrospective studies.

Four cohorts did not report data by number of events and thus were not included in the meta-analysis but their findings are consistent with the overall result. One study reported no difference in virologic success between the two drugs (HR 1.37 [0.35–1.68] [36]. Bock and colleagues reported that those on EFV were more likely to suppress (<400copies/ml) (adjusted odds ratio 1.29 [1.05–1.59]) [26]. Another study found that patients on NVP were more likely to fail (adjusted hazards ratio 2.15 [0.90–5.13]) [28]. Finally,

a fourth study reported that virologic success at six months was 38% for NVP and 59% for EFV-based ART, although loss to follow up in this study was highly differential (25% for NVP and 41% for EFV) [29].

Virologic Outcomes in HIV/TB Co-infected Patients

Six studies provided data on virologic success of TB/HIV coinfected patients on TB treatment (n = 1187). Those on EFV and TB treatment were no more likely to suppress than those on NVP in three RCTs (RR = 1.06 [0.97–1.17] = 0%) and in three comparative cohort studies (RR 1.02 [0.70–1.47] I^2 -63%). Four observational studies provided data on virologic failure with those on EFV and TB treatment more likely to suppress than those on NVP (RR 0.58 [0.34, 0.99] I^2 = 78%).

Mortality

There was no significant difference noted in mortality rates in four RCTs between the two NNRTI's (n = 1067) (RR of 0.81 [0.47, 1.37] $I^2 = 30\%$). However, in the eight observational studies that reported mortality (n = 45588), EFV was protective (RR 0.76 [0.67–0.87], $I^2 = 0\%$) compared to NVP (Fig. 5).

Treatment Discontinuation (any cause)

Date from five RCTs (n=1648) showed no significant difference between EFV and NVP in terms of discontinuation of treatment due to any cause (RR $0.83\ [0.55-1.25]$). Similar results were found in seven observational studies (RR = $0.89\ [0.73-1.08]$) with 27% in both NNRTI groups alike discontinuing treatment for any reason. The majority of treatment discontinuations were driven by adverse events.

Sensitivity Analysis

A sensitivity analysis was carried out to assess if the results of the meta-analysis are robust depending on the different dosages of NVP and differing threshold definitions of failure. The results show no significant difference of the relative risk of an outcome when EFV was compared strictly to studies of NVP 200 mg twice daily [14,15], compared to studies regardless of NVP dosage (Table S3).

Sensitivity analyses results of the meta-analysis, after excluding studies that used a lower threshold and observing how this affected the results, showed that the risk of failure for those taking NVP is consistently much higher than EFV irrespective of different thresholds in both RCTs and observational studies (Table S3).

Subgroup Analysis

Several subgroup analyses were performed to assess the potential influence of study duration. For the outcome of virological suppression, studies that ran to 24 weeks were found to be non-significant (RR 1.15, 95% CI 0.89–1.50) although this is likely due to small sample size as only 2 studies contributed to this subgroup analysis; for 48 weeks, the results remained significant (8 studies: RR 1.04, 95%CI 1.00–1.08). In subgroup analyses of different settings, patients on EFV compared to NVP in RCTs were less likely to fail in resource-limited settings (RR 0.75 [0.60, 0.93] $I^2 = 0\%$) but not in resource-rich settings (RR 0.93 [0.77–1.13] $I^2 = 24\%$) (Fig. 6).

Discussion

This systematic review found EFV was significantly less likely to lead to virological failure than NVP. Although marginally significant, EFV was also more likely to achieve virological success than NVP. These findings were consistent across all study designs.

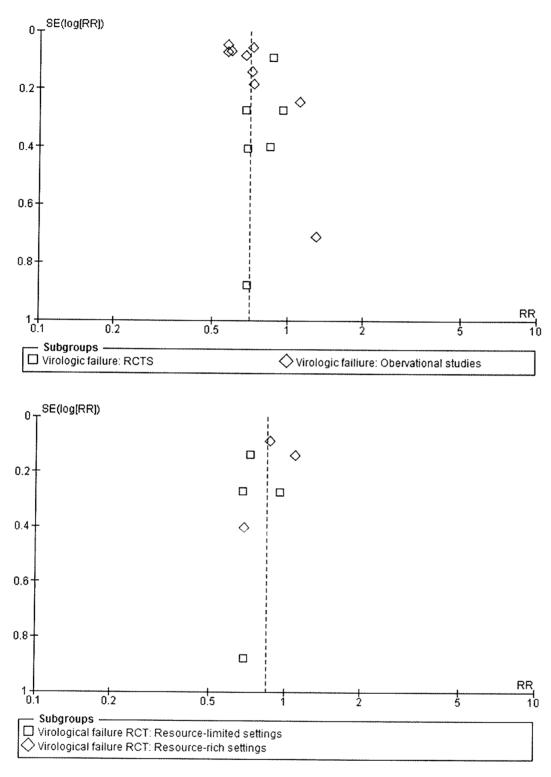
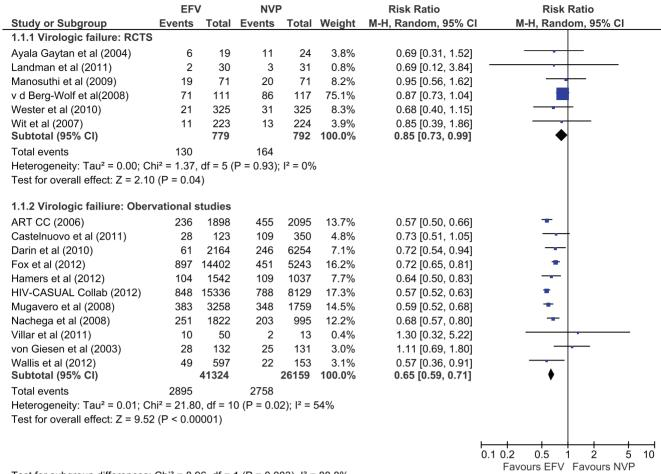


Figure 2. Funnel Plots. doi:10.1371/journal.pone.0068995.g002

Among TB/HIV co-infected patients, there was no difference in viral suppression among those on EFV and TB treatment and those taking NVP and TB treatment. Mortality appeared to be

lower among patients on EFV in observational studies, but this was not seen in the RCTs.

Based on the large 2NN RCT [6], which found similar efficacy between EFV and NVP to suppress HIV-1 levels below 50 copies/



Test for subgroup differences: $Chi^2 = 8.96$, df = 1 (P = 0.003), $I^2 = 88.8\%$

Figure 3. Outcome virologic failure in RCTs and observational studies. doi:10.1371/journal.pone.0068995.g003

ml but significant differences in virologic failure by region, a subgroup analysis was performed on RCTs comparing those conducted within resource-limited settings to those conducted in resource-rich settings. This analysis found that the benefit of EFV over NVP was especially highlighted in resource-limited settings when compared to resource-rich settings. This is important for resource-limited settings where the smaller risk of EFV leading to treatment failure has a critical effect in reducing the risk of unnecessary switches to a more expensive second-line treatment.

Viral load measurements are not widely available in resource-limited settings. The sensitivity analyses showed that regardless of the threshold definition of virologic failure used, EFV consistently proves to be a better option. If treatment aims for viral suppression are to avoid the emergence of resistance, disease progression and death, then patients should be initiated on a more robust, durable first-line NNRTI such as EFV, especially in resource-limited setting where alternative options are limited.

A previous systematic review compared 7 RCTs (1,688 patients) of EFV and NVP use in treatment-naïve individuals and found no critical difference between the regimens [5]. This review includes additional data from 3 further RCTs, and data from observational studies which was able to assess outcomes among a total of 114

391 patients. Furthermore, we included updated, longer term outcome reports from the largest RCT (the 2NN study [6,11]). This review also limited all analyses to ART-naïve patients and to those who had two NRTIs as a backbone, in contrast to the previous review which also included patients receiving protease-inhibitor based therapy. Another recent review that assessed comparative efficacy of EFV compared to other regimens also found superior virologic suppression in favour of EFV-based regimen [30]. Our review differed from this review by focusing specifically on the NVP versus EFV studies, thereby including a much larger dataset for this comparison.

There are several limitations to this review. First, we chose to include observational data in order to assess a wider evidence base, but observational studies are subject to unmeasured confounding. To address these concerns we presented trial and observational data separately, and undertook subgroup analyses to explore the potential influence of study design on our primary outcome, and no important differences were found. Second, differences in virological outcomes may be partly explained by differences in adherence between the groups because in some studies the EFV-containing regimen was administered as a once-a-day regimen, and EFV is associated with a lower overall frequency of adverse

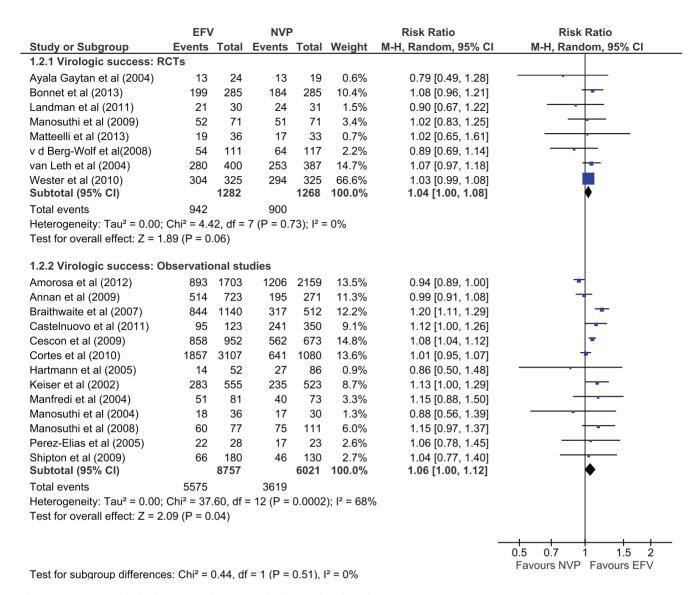


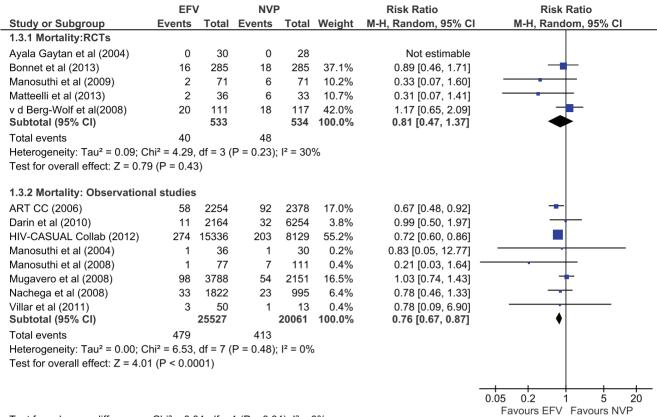
Figure 4. Outcome virologic success in RCTs and observational studies. doi:10.1371/journal.pone.0068995.g004

events [31]; both of these issues are associated with improved adherence. However, while once-daily dosing improves adherence the overall effect on virologic suppression is unclear [32], and in this review studies that have adjusted for adherence still found a better virological response with EFV [33,34,35]. As with any systematic review, another limitation is publication bias. Attempts were made to limit the possibility of having missed studies by including conference abstracts, and trying to contact authors for more information, and there was no statistical evidence of publication bias. Differential LTFU between intervention groups is an important source of bias. This was poorly reported by studies, but in 6 studies where LTFU was reported by drug, this appeared to be non-differential. Lastly, we could not explore the potential influence of differing NRTI backbones as too few studies provided data of outcomes by backbone that were not already accounted for

in two previously published reviews [5,7]. The Cochrane review reported that both EFV and NVP have demonstrated clinical efficacy largely with patients on a d4T/3TC NRTI backbone [5], the majority of whom were drawn from the 2NN study [6]. However, a more recent meta-analysis showed that even with newer regimens containing TDF, NVP was inferior to EFV [7].

Future studies are encouraged to report data for both treatment success and failure, using internationally agreed definitions, and important secondary outcomes.

In conclusion, the findings of this review as well as recent recommendations to use EFV in the first trimester of pregnancy [4,36], its improved toxicity profile [31], and improved cost-effectiveness resulting from recent EFV price reductions [37]; all support recommendations preferring the use of a once daily fixed-dose combination of TDF/3TC/EFV.



Test for subgroup differences: $Chi^2 = 0.04$, df = 1 (P = 0.84), $I^2 = 0\%$

Figure 5. Outcome mortality in RCTs and observational studies. doi:10.1371/journal.pone.0068995.g005

	EFV	•	NVP	1		Risk Ratio	Risk Ratio
Study or Subgroup	Events	Total	Events	Total	Weight	M-H, Random, 95% CI	M-H, Random, 95% CI
1.4.1 Virological failure Ro	CT: Resou	rce-lin	nited sett	ings			
Landman et al (2011)	2	30	3	31	1.6%	0.69 [0.12, 3.84]	-
Manosuthi et al (2009)	19	71	20	71	16.8%	0.95 [0.56, 1.62]	
van Leth et al (2004)	62	217	78	198	64.7%	0.73 [0.55, 0.95]	
Wester et al (2010) Subtotal (95% CI)	21	325 643	31	325 625	16.9% 100.0%	0.68 [0.40, 1.15] 0.75 [0.60, 0.93]	•
Total events	104		132				
Heterogeneity: Tau² = 0.00; Test for overall effect: Z = 2			3 (P = 0.8	31); I² =	= 0%		
1.4.2 Virological failure R	CT: Resou	rce-ric	h setting	ıs			
Ayala Gaytan et al (2004)	6	19	11	24	5.6%	0.69 [0.31, 1.52]	
v d Berg-Wolf et al(2008)	71	111	86	117	60.0%	0.87 [0.73, 1.04]	=
van Leth et al (2004) Subtotal (95% CI)	67	183 313	63	189 330	34.4% 100.0%	1.10 [0.83, 1.45] 0.93 [0.77, 1.13]	•
Total events	144		160				
Heterogeneity: $Tau^2 = 0.01$; Test for overall effect: $Z = 0$			2 (P = 0.2	27); I² =	= 24%		
							0.1 0.2 0.5 1 2 5 1
							Favours EFV Favours NVP

Figure 6. Outcome virologic failure in RCTs-subgroups by settings. doi:10.1371/journal.pone.0068995.g006

Supporting Information

Table S1 Search strategy details. (DOC)

Table S2 Risk of bias assessment. (DOCX)

Table S3 Sensitivity analysis results. (DOCX)

Table S4 PRISMA Checklist. (DOC)

References

- World Health Organisation (2010) Antiretroviral therapy for HIV infection in adults and adolescents. Available from: http://www.who.int/hiv/pub/arv/ adult2010/en/index.html. Accessed May 2013.
- US Department of Health and Human Services. What to Start: Initial Combination Regimens for the Antiretroviral-Naive Patient | Adult and Adolescent ARV Guidelines | AIDSinfo. Available from: http://aidsinfo.nih. gov/guidelines/html/1/adult-and-adolescent-arv-guidelines/11/what-to-start. Accessed May 2013.
- Thompson MA, Aberg JA, Cahn P (2010) Antiretroviral Treatment of Adult HIV Infection: 2010 Recommendations of the International AIDS Society–USA Panel. JAMA: The Journal of the American Medical Association. 304(3): 321– 33.
- World Health Organisation (2012) WHO | Use of efavirenz during pregnancy: A public health perspective. Available from: http://www.who.int/hiv/pub/treatment2/efavirenz/en/index.html. Accessed May 2013.
- Mbuagbaw LCE, Irlam JH (2009) Efavirenz versus nevirapine as a nonnucleoside reverse transcriptase inhibitor in initial combination antiretroviral therapy for HIV infection. Cochrane Database of Systematic Reviews. dx.doi.org/10.1002/14651858.CD004246.pub2.
- van Leth F, Phanuphak P, Ruxrungtham K, Baraldi E, Miller S, et al.(2004) Comparison of first-line antiretroviral therapy with regimens including nevirapine, efavirenz, or both drugs, plus stavudine and lamivudine: a randomised open-label trial, the 2NN Study. The Lancet. 363(9417): 1253–63.
- Tang MW, Kanki PJ, Shafer RW (2012) A Review of the Virological Efficacy of the 4 World Health Organization—Recommended Tenofovir-Containing Regimens for Initial HIV Therapy. Clinical Infectious Diseases. 54(6): 862–75.
- 8. The Cochrane Collaboration; Review Manager (RevMan) Version 5.0. 2008.
- GRADE working group. Available from: http://www.gradeworkinggroup.org/ Accessed May 2013.
- Higgins JP GS (2011) Cochrane Handbook for Systematic Reviews of Interventions Version 5.1.0 [updated March 2011]. The Cochrane Collaboration. Available from: http://www.cochrane-handbook.org/Accessed May 2013.
- 11. Wit F, Phanuphak P, Ruxrungtham K, Baraldi E, Malan N, et al. (2007) Three-year extended follow-up of the 2NN study: a randomised comparative trial of first-line antiretroviral therapy with regimens containing either nevirapine, efavirenz or both drugs combined, together with stavudine and lamivudine. Poster exhibition: 4th IAS Conference on HIV Pathogenesis, Treatment and Prevention: Abstract no. WEPEB032.
- van den Berg-Wolf M, Hullsiek KH, Peng G, Kozal M, Novak R, et al. (2008) Virologic, Immunologic, Clinical, Safety, and Resistance Outcomes from a Long-Term Comparison of Efavirenz-Based Versus Nevirapine-Based Antiretroviral Regimens as Initial Therapy in HIV-1–Infected Persons. HIV clinical trials. 9(5): 324–36.
- Villar J, Sánchez P, González A, Sorli L, Montero MM, et al. (2011) Use of Non-Nucleoside Analogues Together with Rifampin in HIV Patients with Tuberculosis. HIV clinical trials. 12(3): 171–4.
- Núñez M, Soriano V, Martín-Carbonero L, Barrios A, Barreiro P, et al. (2002) SENC (Spanish efavirenz vs. nevirapine comparison) trial: a randomized, openlabel study in HIV-infected naive individuals. HIV clinical trials. 3(3): 186–94.
- Swaminathan S, Padmapriyadarsini C, Venkatesan P, Narendran G, Ramesh Kumar S, et al. (2011) Efficacy and safety of once-daily nevirapine- or efavirenzbased antiretroviral therapy in HIV-associated tuberculosis: a randomized clinical trial. Clin Infect Dis. 53(7): 716–24.
- Pérez-Elías MJ, Moreno A, Moreno S, López D, Antela A, et al. (2005) Higher virological effectiveness of NNRTI-based antiretroviral regimens containing nevirapine or efavirenz compared to a triple NRTI regimen as initial therapy in HIV-1-infected adults. HIV clinical trials. 6(6): 312–9.
- Fox MP, Cutsem GV, Giddy J, Maskew M, Keiser O, et al. (2012) Rates and Predictors of Failure of First-line Antiretroviral Therapy and Switch to Secondline ART in South Africa. JAIDS Journal of Acquired Immune Deficiency Syndromes. 60(4): 428–37.
- 18. Important Change in SUSTIVA® (efavirenz) Package Insert Change from Pregnancy Category C to D. 2005.
- HIV-Causal Collaboration (2012) The effect of efavirenz versus nevirapinecontaining regimens on immunologic, virologic and clinical outcomes in a prospective observational study. AIDS. 26(13): 1691–705.

Acknowledgments

The authors acknowledge Alfred Musekiswa for his helpful comments.

Author Contributions

Conceived and designed the experiments: PP NF RF. Performed the experiments: PP. Analyzed the data: PP NF RF ZS. Wrote the paper: PP NF RF ZS.

- Manosuthi W, Sungkanuparph S, Tantanathip P, Lucangniyomkul A, Mankatitham W, et al. (2009) A Randomized Trial Comparing Plasma Drug Concentrations and Efficacies between 2 Nonnucleoside Reverse-Transcriptase Inhibitor-Based Regimens in HIV-Infected Patients Receiving Rifampicin: The N2R Study. Clinical Infectious Diseases. 48(12): 1752–9.
- Bonnet M, Bhatt N, Baudin E, Silva C, Michon C, et al. (2013) Nevirapine versus efavirenz for patients co-infected with HIV and tuberculosis: a randomised non-inferiority trial. The Lancet infectious diseases. 13(4): 303–12.
- Matteelli A, Carvalho AC, Kouanda S, Saleri N, Ouedraogo G, et al. (2013) Efficacy and Safety of Nevirapine- vs Efavirenz based ART in TB/HIV patients in Burkina Faso: A Clinical and Pharmacokinetic Study. 20th Conference on Retroviruses and Opportunistic Infections: Abstract47462.
- Shipton LK, Wester CW, Stock S, Ndwapi N, Gaolathe T, et al. (2009) Safety and efficacy of nevirapine- and efavirenz-based antiretroviral treatment in adults treated for TB-HIV co-infection in Botswana. Int J Tuberc Lung Dis. 13(3): 360-6.
- Manosuthi W, Mankatitham W, Lueangniyomkul A, Chimsuntorn S, Sungkanuparph S (2008) Standard-dose efavirenz vs. standard-dose nevirapine in antiretroviral regimens among HIV-1 and tuberculosis co-infected patients who received rifampicin. HIV medicine. 294–9.
- Amoroso A, Etienne-Mesubi M, Edozien A, Ojoo S, Sheneberger R, et al. (2012) Treatment outcomes of recommended first-line antiretroviral regimens in resource-limited clinics. J Acquir Immune Defic Syndr. 60(3): 314

 –20.
- Bock P, Fatti G, Grimwood A (2010) Comparing the effectiveness of efavirenz and nevirapine for first-line antiretroviral treatment amongst an adult treatment cohort from South Africa. Journal of the International AIDS Society. (Suppl 4):
- Wester CW, Thomas AM, Bussmann H, Moyo S, Makhema JM, et al. (2010)
 Non-Nucleoside Reverse Transcriptase Inhibitor Outcomes Among cART-Treated Adults in Botswana. AIDS. (Suppl 1): S27–S36.
- Cozzi-Lepri A, Phillips AN, D'Arminio Monforte A, Piersantelli N, Orani A, et al. (2002) Virologic and immunologic response to regimens containing nevirapine or efavirenz in combination with 2 nucleoside analogues in the Italian Cohort Naive Antiretrovirals (I.Co.N.A.) study. Journal of Infectious Diseases. 1062–9.
- Chung U, Fichtenbaum CJ (2002) A minority of patients achieve long-term durable viral suppression with potent antiretroviral therapy. Poster Exhibition: The XIV International AIDS Conference: Abstract no. TuPeB4452.
- Castillo-Mancilla JR, Campbell TB (2012) Comparative effectiveness of efavirenz-based antiretroviral regimens in resource-limited settings. Journal of comparative effectiveness research. 1(2): 157–70.
- Shubber Z, Calmy A, Andrieux-Meyer I, Vitoria M, Renaud-Thery F, et al. (2013) Adverse events associated with nevirapine and efavirenz-based first-line antiretroviral therapy: a systematic review and meta-analysis. AIDS. 27(9): 1403–12.
- Parienti JJ, Bangsberg DR, Verdon R, Gardner EM (2009) Better adherence with once-daily antiretroviral regimens: a meta-analysis. Clinical infectious diseases: an official publication of the Infectious Diseases Society of America. Feb 15(48(4)): 484–8.
- Braithwaite RS, Kozal MJ, Chang CCH, Roberts MS, Fultz SL, et al. (2007)
 Adherence, virological and immunological outcomes for HIV-infected veterans starting combination antiretroviral therapies. AIDS. 21(12): 1579

 –89.
- Nachega JB, Hislop M, Dowdy DW, Gallant JE, Chaisson RE, et al. (2008) Efavirenz versus Nevirapine-based Initial Treatment of HIV Infection: Clinical and Virological Outcomes in Southern African Adults. AIDS (London, England). 22(16): 2117–25.
- Nachega JB, Hislop M, Dowdy DW, Chaisson RE, Regensberg L, et al. (2007)
 Adherence to nonnucleoside reverse transcriptase inhibitor-based HIV therapy and virologic outcomes. Annals of Internal Medicine. 564–73.
- Ford N, Galmy A, Mofenson L (2011) Safety of efavirenz in the first trimester of pregnancy: an updated systematic review and meta-analysis. AIDS. 25(18): 2301–4
- Campaign for access to essential medicines. Médecins Sans Frontières. Untangling the Web of Antiretroviral Price Reductions. Available from: http://utw.msfaccess.org/. Accessed May 2013.

- Gaytan JJA, De La Garza ERZ, GarciaMC, Chavez SBV (2004) Nevirapine or efavirenz in combination with two nucleoside analogues in HIV-infected antiretroviral-naive patients. Medicina Interna de Mexico 20(1): 24–33. [: CN– 00641209].
- Landman R, Koulla-Shiro S, Sow PS, Ngolle M, Diallo MB, et al. (2011) Evaluation of four tenofovir-containing regimens as first-line treatments in Cameroon and Senegal: the DAYANA Trial, IMEA032/ANRS12115. 6th IAS Conference on HIV Pathogenesis, Treatment and Prevention: Abstract noCDB277.
- Keiser P, Nassar N, White C, Koen G, Moreno S (2002) Comparison of Nevirapine- and Efavirenz-Containing Antiretroviral Regimens in Antiretroviral-Naïve Patients: A Cohort Study. HIV clinical trials. 3(4): 296–303.
- Annan NT, Nelson M, Mandalia S, Bower M, Gazzard BG, et al. (2009) The nucleoside backbone affects durability of efavirenz- or nevirapine-based highly active antiretroviral therapy in antiretroviral-naive individuals. Journal of Acquired Immune Deficiency Syndromes. 140–6.
- Reekie J, Reiss P, Ledergerber B, Sedlacek D, Parczewski M, et al. (2011) A comparison of the long-term durability of nevirapine, efavirenz and lopinavir in routine clinical practice in Europe: a EuroSIDA study. HIV medicine. 12(5): 259-68
- Hamers RL, Schuurman R, Sigaloff KCE, Wallis CL, Kityo C, et al. (2012) Effect of pretreatment HIV-1 drug resistance on immunological, virological, and drug-resistance outcomes of first-line antiretroviral treatment in sub-Saharan Africa: A multicentre cohort study. The Lancet infectious diseases. 307–17.
- Cortes C, Beltran C, Wolff M (2010) Comparison of efavirenz and nevirapine based HAART regimens in 4187 patients with up to 6 years of follow up, a prospective, open label observational study. 14th International Congress on Infectious Diseases (ICID) Abstracts. 2010: e242. doi: 10.1016/ iiiid.2010.02.2026.
- Castelnuovo B, Sempa J, Agnes KN, Kamya MR, Manabe YC (2011) Evaluation of WHO Criteria for Viral Failure in Patients on Antiretroviral Treatment in Resource-Limited Settings. AIDS Research and Treatment, vol. 2011, Article ID 736938. doi: 10.1155/2011/736938.
- 46. Antiretroviral Therapy Cohort Collaboration (ART CC) (2006) Rates of disease progression according to initial highly active antiretroviral therapy regimen: a

- collaborative analysis of 12 prospective cohort studies. The Journal of infectious diseases. 194(5): 612-22.
- Mugavero MJ, May M, Harris R, Saag MS, Costagliola D, et al. (2008) Does short-term virologic failure translate to clinical events in antiretroviral-naive patients initiating antiretroviral therapy in clinical practice? The Antiretroviral Therapy Cohort Collaboration (ART-CC). AIDS. 2481–92.
- Hartmann M, Witte S, Brust J, Schuster D, Mosthaf F, et al. (2005) Comparison of efavirenz and nevirapine in HIV-infected patients (NEEF Cohort). International journal of STD & AIDS. 16(6): 404–9.
- Manfredi RMD, Calza LMD, Chiodo FMD. (2004) Efavirenz Versus Nevirapine in Current Clinical Practice: A Prospective, Open-Label Observational Study. J Acquir Immune Defic Syndr. 35(5): 492–502.
- De Beaudrap P, Etard JF, Gueye FN, Gueye M, Landman R, et al. (2008) Longterm efficacy and tolerance of efavirenz- and nevirapine-containing regimens in adult HIV type 1 Senegalese patients. AIDS research and human retroviruses. 753–60
- Wallis CL, Papathanasopolous MA, Fox M, Conradie F, Ive P, et al. (2012) Low rates of nucleoside reverse transcriptase inhibitor resistance in a well-monitored cohort in South Africa on antiretroviral therapy. Antiviral therapy. 313–20.
- Darin K, Scarsi K, Meloni S, Rawizza H, Chang C, et al. (2010) Clinical and virologic outcomes of six first-line regimens in a large ART program in Nigeria. XVIII International AIDS Conference: Abstract no THPE01172010.
- von Giesen HJ, Köller H, de Nocker D, Haslinger BA, Arendt G (2003) Longterm safety and efficacy of NNRTI within the central nervous system. HIV clinical trials. 4(6): 382–90.
- Cescon AM, Cooper C, Chan K, Palmer AK, Klein MB, et al. (2011) Factors associated with virological suppression among HIV-positive individuals on highly active antiretroviral therapy in a multi-site Canadian cohort. HIV medicine. 352–60.
- Manosuthi W, Sungkanuparph S, Vibhagool A, Rattanasiri S, Thakkinstian A (2004) Nevirapine- versus efavirenz-based highly active antiretroviral therapy regimens in antiretroviral-naïve patients with advanced HIV infection. HIV medicine. 5(2): 105–9.