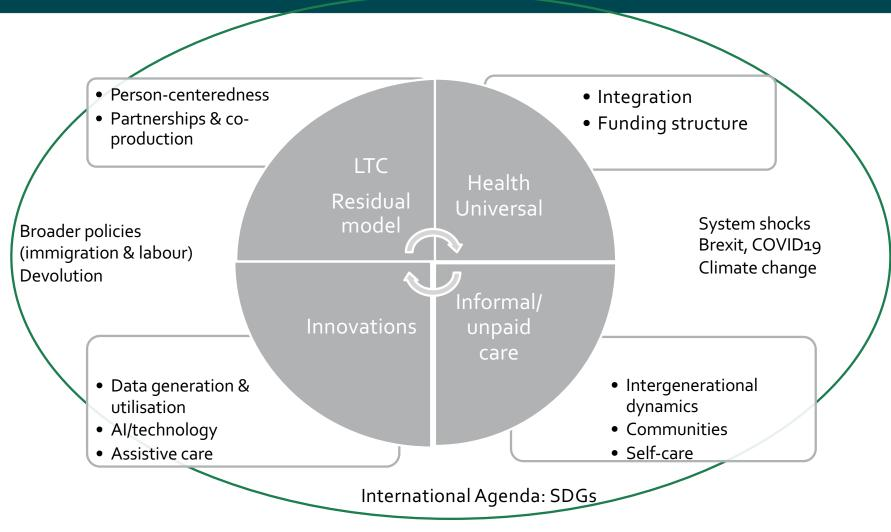
Enhancing the UK Long-Term Care Workforce in the UK: International Learning from ASSERT and ASCK-WELL Projects

Professor Shereen Hussein
London School of Hygiene and Tropical Medicine
United Kingdom
Shereen.Hussein@LSHTM.ac.uk



Social Care Policies in the UK





The UK social care workforce



In adult social care in 2022/23 there were

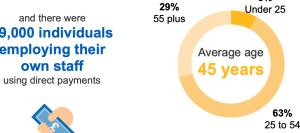
an estimated 1.635m filled posts

equivalent to an estimated 1.52m people working in these posts

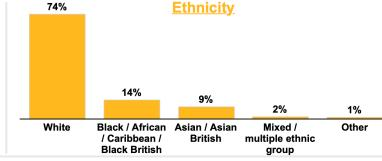
working for 18,000 organisations

39,000 establishments

and there were 69,000 individuals employing their own staff



Age

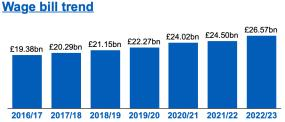


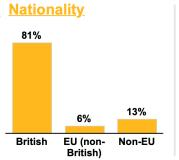
Economic contribution

The economic contribution of adult social care to the economy in England in 2022/23 was

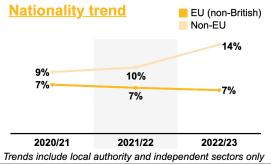
£55.7 billion







8%





Motivations to join the sector

Working conditions

Wellbeing at work

Task & role expansion

Care quality

Gender

Image source: Skills for Care (2023)

@DrShereeHussein





- ➤ Drawing on two current studies: The Adult Social care Staff Evaluation of Reforms to Training (ASSERT) And the Social Care worK-related quality of life (ASCK-WELL)
- The complex and dynamic nature of social care and related policies and their implications on the care workforce
- > Evaluating the new social care reforms
- Developing a scale to support enhancing the wellbeing of care workers

The Adult Social care Staff Evaluation of Reforms to Training (ASSERT)













PI Co-I Prof Shereen Prof Nicholas Hussein Mays

Co-l Prof Richard Grieve

Co-I Dr David Lugo Palacios

Co-l Dr Mirza Lalani

Researcher Meherunissa Hamid



This study is funded by the NIHR Policy Research Programme [Developmental Phase for A Mixed-Methods Evaluation of Adult Social Care Workforce Reforms, NIHR206541]

The views expressed in this presentation are views expressed are of the ASSERT team members and are not necessarily those of the NIHR or the Department of Health and Social Care

Adult Social Care Workforce Reforms



- In 2023, the UK government proposed <u>Adult Social Care Workforce reforms in England to address recruitment and retention issues</u>
- Focus on workforce training and upskilling.

Reforms comprise:

- > New Care Certificate as a standardised and recognised qualification,
- Funding for training and qualifications for the workforce
- Structured Care Workforce Pathway
- Digital Skills Passport to reduce training repetition
- Delegated Principles
- This study examines the purpose of the reforms and the prospective challenges associated with their implementation.

Methods



- Mixed-method preliminary study.
 - Scoping evidence review (literature and policy documents)
 - Semi-structured interviews with national policymakers and NGO representatives.
- Consolidated Framework for Implementation (CFIR) model was used as a conceptual framework.
 - Domains: Inner setting, Outer Setting, Process, Intervention Characteristics, and Individual Characteristics
- Short-term, formative research to inform the co-design of a more comprehensive mixed method evaluation of the workforce reforms later in 2024.

CFIR domain	Semi-structured interviews (England focused)	Rapid review (high income countries)
Intervention characteristics	 Design of the reforms - concerns regarding access for migrant workers, those with English as a second language and PAs/live-in carers Reforms are an improvement on existing approaches e.g. Digital Skills Passport increases portability; standardised Care Certificate 	Role of training in staff retention and job satisfaction, associated with elevated morale, reduced burnout and increased service longevity.
Outer setting	 Sector wide issues - lack of pay uplift and risk of staff mobility to the NHS 	 Sector wide issues - lack of funding, staff shortages
Inner setting	 Organisation preparedness for implementation – disparities according to sized employers and settings; resource capacity and infrastructure 	 Capacity within organisations to deliver interventions is a significant barrier to effective implementation of these sorts of complex changes in long-term care settings
Individual characteristics	 Engagement from sector; relies on employers with innovative leaders in to facilitate policy adoption 	
Implementation process	 Reforms are voluntary – no regulatory lever could hinder adoption 	 Potential positive relationship between training and enhanced care quality in care. Difficulty in translating knowledge to behaviour change were noted

Key Findings



- Training may improve quality of care for the client as well as staff wellbeing.
- > Local level factors influencing effectiveness:
 - Disparity between organisation size and setting. Large organisations have established career pathways and HR support and care homes have registered managers and nurses on site which makes for a more conducive environment for training
 - Training accessibility and applicability disparity
- ➤ National level factors influencing effectiveness:
 - Need for addressing pay and mobility of staff for training to be effective.
 - Political change, policy direction and lack of national level funding. Inhibit progress
- > Currently shaping the design of longitudinal (2- years) care-control evaluation

Developing a validated scale for Adult Social Care work-related quality of life (ASCK-WELL)

Shereen Hussein, Sarah Smith, Mirza Lalani, Karolina Gerlich, Nadra Ahmed, Fiona Lerigo, John Correa



A collaboration between:
London School of Hygiene & Tropical Medicine
The Care Workers Charity,
& The National Care Association





ASCK-WELL Study- Research Team





PI Professor Shereen Hussein LSHTM



Co-I Dr Sarah Smith Associate Professor LSHTM



Co-l Dr Mirza Lalani Assistant Professor LSHTM



Co-l Karolina Gerlich CEO Care Workers Charity



Co-I Nadra Ahmed, CBE Chairman National Care Association



Dr Fiona Lerigo Research Fellow LSHTM



John Correa Project Support LSHTM

This study is funded by the NIHR Research for Social Care [Developing a validated scale for Adult Social Care worK-related quality of life (ASCK-WELL), NIHR205165]. March 2024 – March 2026

The views expressed in this presentation are views expressed are of the ASCK-WELL team members and are not necessarily those of the NIHR or the Department of Health and Social Care.

Why Care Workers' Wellbeing is Important

- * Recruitment & retention
 - Attracting talents
 - Productivity
- Quality of care & users' satisfaction



ASK-WELL Advisory Group & Project Team Members



People with lived experience

- Lynne Linehan
- Kinga Milankovics
- Brian Grover

Social Care and Relevant Stakeholders













Funder (NIHR- RfSC)



International research



UNIVERSITY OF JYVÄSKYLÄ

To be Invited

- 2 care workers
- IMPACT Centre

Research Team







@DrShereeHussein

Advisory Group Terms of Reference



Objectives:

- To provide advice to the project team on all appropriate aspects of the project
- To consider the progress of the project and advise on new information of relevance to the research question
- To provide expert input and guidance to support the project team.

Engagement:

- Provide feedback on updates and outputs from the researchers
- Advise on methodological / analytical challenges and on the interpretation of results
- Advise on risks and opportunities
- Identify opportunities for knowledge mobilisation and support knowledge mobilisation activities.

Meetings:

- We plan to meet four times over the course of the project (March 24 March 26)
- The first meeting is planned around September 2024

ASCK-WELL Aims and Methods



AIMS

- RO1: Finalise a conceptual framework to describe care workrelated quality of life (CWRQoL)
- ➤ RO2: Develop questionnaire items to reflect every component of the final conceptual framework
- RO3: Establish the extent to which the new instrument is psychometrically (scientifically) robust
- RO4: Develop a practical implementation plan to improve the utility and uptake of the new instrument

METHODS

- > A mixed-method design
- Qualitative group and cognitive interviews to finalise the conceptual framework, questionnaire wording, and structure.
- Both modern Rasch-based and classical psychometric methods
- ➤ A work-strand of engagement with regular communications and three roundtable discussions to co- develop an impact logic model (to utilise the tool in practice)

Previous work: Initial conceptual framework



2 sub-domains: 1 -Job security; 2 - Having enough money to meet needs
3 sub-domains (6 items) : 1- Burnout/exhaustion (3 items); 2- Satisfaction/motivations (2 items); 3- Impact of clients' loss (1 item)
4 sub-domains: Physical injuries; Adequate equipment to do work; Physical health (aches & pains); Impact on health behaviour (sleep, diet)
5 sub-domains (11 items): 1- Sufficient staffing (1 item); 2- Management & supervision (3 items); 3- Working environment (2 items); 4- Training & Development (4 items); 5 — Pay & Benefits (1 item)
4 sub-domains (16 items): 1- Time (4 items); 2- Relations (5 items); 3- Tasks & Responsibilities (5 items); 4- Care client's needs (2 items)
2 sub-domains (5 items): 1- Feeling valued and respected by (4 items); 2- Professional identity
3 sub-domains: 1- Work limits out of work activities; 2- Positive mood from work improves personal life; 3- Negative work-related thoughts stays out of work

@DRSHEREEHUSSEIN

Societal recognition of care work

Care Organisation

Nature of Care Work

Characteristics

Professional identity

Valued

Staffing

Management & Supervision

Environment

Training & Development

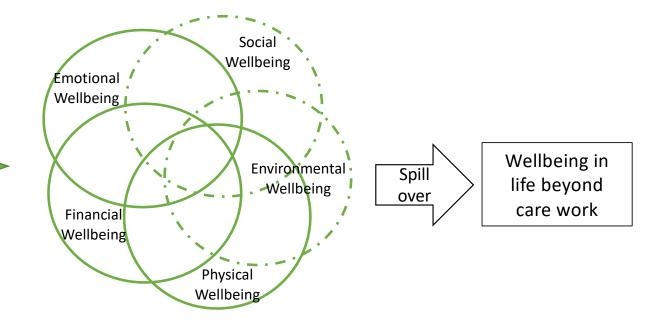
Pay & Benefits

Time

Relations

Tasks

Clients' needs

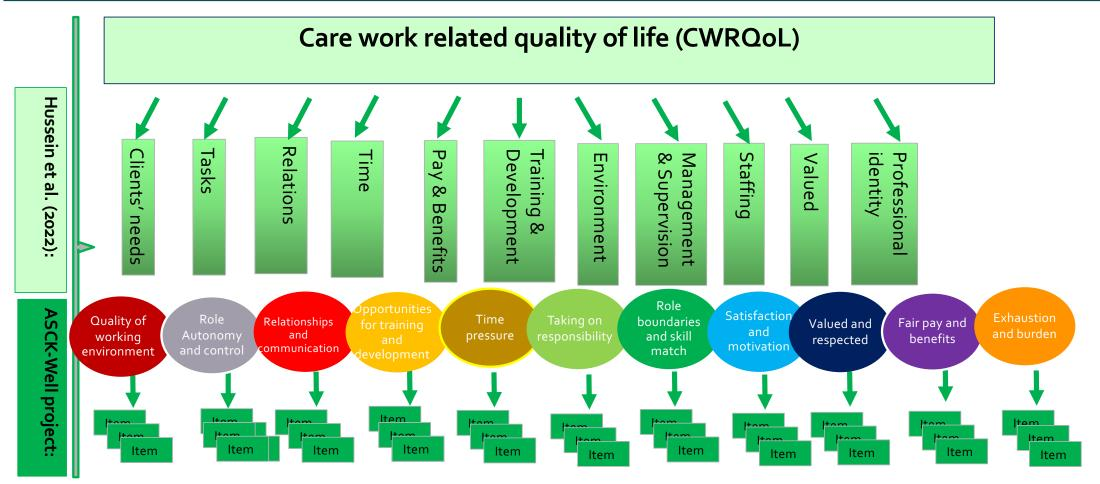


Source: Hussein et al. (2022)

@DrShereeHussein

Where are we now? Finalising conceptual framework and developing items





Qualitative phase



- Refining of conceptual framework to ensure content validity of instrument
 - Exploring already identified domains in more detail
 - 4-5 group interviews
 - Identifying and addressing any gaps
 - Thematic analysis
- One to one mapping (cognitive interviews) from components of conceptual framework to items on questionnaire
 - Pre-testing (item clarity, no ambiguities, response options and time frame understood as intended)





- Round table discussions to co-produce a tailored impact logic model to enhance the utility of the ASCK-WELL instrument (months 1-4)
- Actively employ the logic model to enhance uptake (leads: NA/CG, months 11-12 then 21-23)
- Co-produce a user manual (collaborating with SfC, months 21-23)

INPUTS	ACTIVITIES	OUTPUTS	OUTCOMES	IMPACT
A validated ASCK- WELL scale & co- produced user manual	Group discussion, presentations & coproduction activities. Steps to convey the scale's purpose. Identify opportunities for scale's utility.	Co-produced blogs, articles, practice & academic presentations. An accessible guide to employers & stakeholders	A fully utilised valid instrument tailored to the diverse needs of the sector. Applied in practice and research.	A sector able to design adequate interventions. Improved workers' QoL at work Improved recruitment & retention. Improved care quality.

Psychometric methods – why it matters



- Paradigm shift from classical test theory to modern psychometric methods (based on Rasch measurement theory or item response theory)
- Classical psychometric methods produces problematic scores because:
 - potentially imprecise and inaccurate
 - not truly interval
 - not "invariant" making understanding and interpretation impossible
 - cannot be used at the individual level (and therefore not useful to a clinician)
 - not helpful/meaningful to the respondent (care worker)
 - conceptual framework is not always retained
- Using Rasch based psychometric methods:
 - potentially produces scores that are accurate, precise, invariant, truly interval, can be used with individual care workers and meaningfully interpreted

Psychometric phase



- Rasch-based psychometric analyses will determine how robust the new instrument is by addressing the following questions:
 - do the response categories work as intended?
 - do the items map out a continuum from high levels to low levels of CWRQoL?
 - do the items work together?
 - do the responses to one item bias responses to another item?
 - is the performance of items stable across relevant groups (do the items perform in a similar way irrespective of gender, age or work setting (home care vs care homes) of the respondent)?
- Initial analysis to identify any likely anomalies solutions/new wording for problem items generated through focus groups with care workers
- Full field test to establish final measurement properties of the instrument and responsiveness (sensitivity to change)

Project timeline



Research workstrands and tasks			2024										2025											
	1	2	3	4	5	6	7	8	9	10	11	12	1	2	3	4	5	6	7	8	9	10	11 1	
Workstrand 1: Content validity																								
Task 1 - Finalising the conceptual framework																								
Task 2 - Developing questionnaire items																								
Workstrand 2 : Initial Instrument Evaluation																								
Task 1 - Initial psychometric evaluation of item																								
Task 2 - Resolution of anomalies																								
Write up (WS 1&2)																								
Workstrand 3: Final psychometric evaluation of the new																								
scale																								
Task 1 - Item fit, validity, reliability and stability																								
Task 2 - Responsiveness analysis																								
Workstrand 4: Applying activities of the impact logic																								
model																								
Task 1 - Developing an impact logic model																								
Task 2 - Applying activities of the impact logic model																								
Task 3 - Co-producing an instrument user manual																								
Write up (WS 3&4)																								
				(a)	DrSh	ereel	lusse	ein																

ASCK WELL Current Progress



- Ethics approvals granted
- Conceptual framework being finalised

Next steps

- Group interviews to resolve ambiguities (June)
- Draft items based on 1-1 mapping with conceptual framework (July)
- Cognitive interviews to pilot instrument (July)
- Data collection for psychometric evaluation (August)

Policy Pialogue & Impact



QUALITY OF LIFE AT WORK

What it means for the adult social care workforce in England and recommendations for actions

FEBRUARY 2022

Authors Ann-Marie Towers, Sinead Palmer, Nadia Brookes, Sarah Markham, Helen Salisbury, Barbora Silarova, Petra Mäkelä, Shereen Hussein

Practice Guide

Health and Social Care Committee @ @CommonsHealth · Apr 20 ··· We have commissioned our Expert Panel to evaluate the Government's progress in achieving its commitments made regarding the health and social care workforce in England.



Government commitments made in the area of the health and social care workforce

National & Int.
policy









REVIEW ARTICLE



Understanding and measuring the work-related quality of life among those working in adult social care: A scoping review

Barbora Silarova PhD¹ | Nadia Brookes PhD¹ | Sinead Palmer MSc¹ | Ann-Marie Towers MSc² | Shereen Hussein PhD¹

Journal Articles





an Open Access Journal by MDP

Developing a Scale of Care Work-Related Quality of Life (CWRQoL) for Long-Term Care Workers in England

Shereen Hussein; Ann-Marie Towers; Sinead Palmer; Nadia Brookes; Barbora Silarova; Petra Mäkelä

Int. J. Environ. Res. Public Health 2022, Volume 19, Issue 2, 945

Future research capitalizing on ASCK-Well



- > Utilise the final scale in research & practice
 - relationship between CWRQoL and key outcomes (for the workforce and care delivery)
 - impact of different workforce interventions, including support initiatives
 - impact of policy reforms on CWRQoL (SC & broader policy, e.g. immigration & employment)
- > International comparative studies
 - > from month 12 of ASCK-Well, we can start to develop collaborations for cross —cultural evaluation of the instrument

Implications: a dynamic policy landscape



- 1. Equitable access to training and development for those working in diverse care settings, thereby addressing the career pathways of all social care workers.
- 2. Workforce development initiatives need to be adapted to the social care sector's unique features.
- 3. Need for research to track the long-term effects of these reforms and inform future policy adaptations.
- 4. The devolved nature of care policies results in some variations at the four nation level- however, UK broader policies (esp. immigration and labour) limit the autonomy of change
- 5. Social Care reforms intersect with other policy reforms to affect care workforce change
- 6. Care workers have limited influence on policy dynamics but are the most affected, with potential implication on their wellbeing and the quality of care they provide
- 7. Need a comprehensive strategy actively involving all stakeholders

International learning



- Policies can be driven by change and drive change not always planned or anticipated
- The significance importance of context, status of care work and its evolving nature
- Care markets are not free markets the power of state commissioning / the limited power of workers and users
- > Care policies can not be isolated from broader (intersecting) policies and other mega trends (demography, mobility and technology)
- > The balance between local (tailored) and central decision power and authority
- > Funding sources, structure & allocation
- Training and career development are important aspects but can not be isolated from the working conditions and pay across the sector
- > Inequalities and diversity- differentiated impacts

Thank you for listening

Happy to respond to questions

Shereen.Hussein@LSHTM.ac.uk
@DrShereeHussein

