## **BMJ Open Quality**

# Effectiveness of quality improvement collaboratives in UK surgical settings and barriers and facilitators influencing their implementation: a systematic review and evidence synthesis

Eleanor Atkins,<sup>1,2</sup> Panagiota Birmpili <sup>6</sup>,<sup>1,2</sup> Liz Glidewell,<sup>3</sup> Qiuju Li,<sup>1,4</sup> Amundeep S Johal,<sup>1</sup> Sam Waton,<sup>1</sup> Jon R Boyle,<sup>5</sup> Arun D Pherwani,<sup>6</sup> Ian Chetter,<sup>2</sup> David A Cromwell<sup>1,4</sup>

**To cite:** Atkins E, Birmpili P, Glidewell L, *et al.* Effectiveness of quality improvement collaboratives in UK surgical settings and barriers and facilitators influencing their implementation: a systematic review and evidence synthesis. *BMJ Open Quality* 2023;**12**:e002241. doi:10.1136/bmjoq-2022-002241

➤ Additional supplemental material is published online only. To view, please visit the journal online (http://dx.doi.org/10. 1136/bmjoq-2022-002241).

Received 27 December 2022 Accepted 14 March 2023



© Author(s) (or their employer(s)) 2023. Re-use permitted under CC BY-NC. No commercial re-use. See rights and permissions. Published by BMJ.

For numbered affiliations see end of article.

#### **Correspondence to**

Eleanor Atkins; eleanor.atkins@nhs.net

### ABSTRACT

**Background** High-quality surgical care is vital to deliver the excellent outcomes patients deserve following surgical treatment. Quality improvement collaboratives (QICs) are based on a multicentre model for improving healthcare. They are increasingly used but their effectiveness in the context of surgical services is unclear. This review assessed effectiveness of QICs in National Health Service (NHS) surgical settings, and identified factors that influenced implementation.

Methods A systematic search of MEDLINE and EMBASE, as well as grey literature, was conducted in January 2022 to identify evaluations of QICs in NHS surgical settings. Data were extracted on the intervention, setting, study results and factors that were identified as facilitators or barriers. These were coded using the Consolidated Framework for Implementation Research (CFIR). The quality of study reports was assessed using Quality Improvement Minimum Criteria Set.

Results Fifteen reports on 10 QICs met inclusion criteria. The evaluations used study designs of different strength, with one using a stepped-wedge randomised controlled trial (RCT). Eight studies reported the QIC had been successful in achieving their principal aims, which covered a mix of patient outcomes and process indicators. The study based on the RCT found the QIC was not successful (no improvement in patient outcomes). Each article reported a range of facilitators and barriers to effectiveness of implementation of the QIC, which were spread across the CFIR domains (intervention, outer setting, inner setting, individuals and process). There were few barriers reported in the intervention domain that related to the QIC. There was no clear relationship between numbers of facilitators and barriers reported and effectiveness.

**Conclusions** Studies have reported QICs to be effective in increasingly complex contexts, but their results must be treated with caution. The evaluations often used weak study designs and the quality of reports was variable. Evaluation with strong study design should be integral to future QICs.

PROSPERO registration number CRD42022324970.

### WHAT IS ALREADY KNOWN ON THIS TOPIC

⇒ There is increasing use of quality improvement collaboratives (QICs) to improve the process of care and the outcomes of patients who have surgery in the UK, but there is little evidence on the extent to which they are effective, or what features of a QIC may contribute to this. Previous reviews in different contexts have shown mixed results.

### WHAT THIS STUDY ADDS

⇒ This systematic review of studies evaluating QICs in the UK surgical setting uses well-evidenced theory, the Consolidated Framework for Implementation Research, to identify facilitators and barriers to effectiveness.

## HOW THIS STUDY MIGHT AFFECT RESEARCH, PRACTICE OR POLICY

⇒ The evidence synthesis highlighted that QICs can be effective in the UK surgical setting, but interpretation is hampered by weak study designs and a poor quality of reporting. The authors provide recommendations for future QICs in the surgical context, both for participants and QIC developers.

#### **BACKGROUND**

Surgical care can always be improved. Time and money, as well as patient lives, can be wasted by not providing care of the best quality. In the National Health Service (NHS), quality is defined as care that is safe, effective and provides a positive experience for the people that need it. The General Medical Council states in Good Medical Practice that doctors have an overriding duty to take part in systems of quality assurance and improvement, and the four UK and Ireland Surgical Royal Colleges recommend surgeons are committed to quality improvement (QI) as a core part of clinical duties. There are many different approaches used to improve



quality in healthcare, and the evidence for these techniques continues to evolve, with none as yet being recognised as superior.<sup>4</sup>

QI collaboratives (QICs) are one such approach. They are based on a multiorganisational model for shared learning in order to improve patient outcomes and have been used in medicine and surgery since the late 1980s.<sup>5</sup> Evaluations of their effectiveness have reported mixed results, but this has not prevented them being adopted worldwide. The majority of QICs described in the literature have been implemented in medical specialties, and few are from the UK. Wells et al suggested in their review that 'collaboratives reporting success generally addressed relatively straightforward aspects of care'. Delivery of surgical care is an example of a moderately complex process of care<sup>8</sup> and examining the effectiveness of OICs in a surgical setting could provide insight into whether and how collaboratives could be effective beyond simple care processes.

Previous systematic reviews have found effectiveness of QICs is highly dependent on context, which is typically defined as 'anything external to the intervention that may act as a barrier or facilitator to its implementation, or its effects'. Ontext can be modified by factors related to the healthcare setting, the project itself and organisational characteristics. The procedural aspect of the surgical specialties leads to a specific context for QI in surgery, with care pathways needing to negotiate the complex tension of managing capacity when having to provide rapid access to theatres alongside planned activity.

There is a burgeoning trend of QICs being carried out in UK surgery, and in the current resource-limited environment, exploration of whether ongoing investment should be made in this QI approach is warranted. The aim of this review was to examine the evidence on whether QICs are effective in improving the delivery of surgical services in the UK and to explore facilitators and barriers to effective implementation of QICs. Focus on a single healthcare system aimed to limit the degree of heterogeneity in the care process, given the importance of context in influencing the success and failure of QICs.

## METHODS Search strategy

This systematic review was registered with PROSPERO (CRD42022324970) and the protocol prepared using the Cochrane Effective Practice and Organisation of Care's (EPOC) Protocol and Review Templates for Intervention Reviews and Qualitative Evidence Synthesis. <sup>13</sup> <sup>14</sup> The Preferred Reporting Items for Systematic Reviews and Meta-Analyses (PRISMA) checklist can be seen in online supplemental additional file 1. Relevant reports were identified by searching two databases (MEDLINE and EMBASE) from inception to 7 January 2022. Search strategies were developed with the help of an information specialist and contained Medical Subject Headings

and keywords related to "surgery", "UK" and "quality improvement collaborative". These can be seen in online supplemental additional file 2. Grey literature searches were carried out on www.opengrey.eu, www.pdq-evidence. org and www.epistemonikos.org. Reports written for the Health Foundation 'Scaling up', 'Closing the Gap' and 'Spreading Improvement' programmes were reviewed for inclusion. Reference lists of all included studies were screened for additional studies that would merit inclusion, as were relevant systematic reviews.

## **Inclusion criteria and study selection**

Our definition of a QIC was a prospectively planned QI project with the involvement of a number of sites over a specified time period, which had a defined patient group who received surgical treatment and a defined set of improvement outcomes. Studies involving any surgical specialty, carried out in the NHS, with the same expert team leading the project across multiple sites were eligible for inclusion. Other common features of QICs described in the literature are listed in table 1. $^{9\,11}$  The study used broad inclusion criteria in order to incorporate multicentre QI programmes, which deviated from previous descriptions of QIC in the literature 9 11 but retained the spirit of collaboration, to reflect real life practice. The review excluded studies which evaluated the comparative effectiveness of different devices or surgical interventions, or education/training programmes for surgical staff. The review focused on primary evaluations and excluded conference abstracts, reviews, editorials and guidelines. Two members of the review team independently screened the titles and abstracts to determine suitability for full text review. Full texts of potentially eligible reports were then obtained, and independently assessed against inclusion criteria by the same two reviewers. Any disagreements were resolved by discussion, with a third reviewer involved when required, to determine inclusion.

## Data extraction and quality assessment

Data were recorded in a previously piloted Microsoft Excel spreadsheet template. One reviewer extracted data from reports concerning half of the QICs, and one reviewer extracted data from the other half. Each then reviewed and checked the other's extractions for accuracy. Any discrepancies were resolved by discussion, with a third reviewer consulted when required. Data extracted on the study and the attributes of the QIC included: study aim, study design, process and outcome measures, the pre-existing care pathway, details of the structures of the QI intervention, the planned QI processes and those that actually took place, the intervention outcomes and the effectiveness barriers and facilitators. Each quantitative or mixed-methods report including quantitative analysis was scored against the QI-Minimum Criteria Set (QI-MCS), a tool for critical appraisal of QI publications which scores quality on a scale from 0 (poor quality) to 16 (high quality).15



Table 1 Key features for definition of a quality improvement collaborative				
Feature	Description of key feature	Criteria for key feature		
Essential				
Multicentre	An approach that involves teams from a planned no of different sites	At least three sites contribute from start to end of the project		
QI objective/need for improvement	Evidence that provides the rationale for the QI intervention and which informs the objective	An explanation of the problem, reasons or assumptions that were used to develop the project and reasons why the project was expected to work		
Outcome measures	A defined set of outcome measures. These could focus on structure, process or (patient) outcome quality indicators	Data on measures are collected at two or more points in time to show a change (from baseline)		
Expert team	QI facilitation by an expert team by providing sites with training in QI theory and methods	Sites have at least two sessions with the expert team during the planning and intervention phases of project		
Optional				
Networking among sites	Structured activities where teams come together to share learning, methods, ideas and experiences	Sites have at least two networking sessions/activities to share knowledge and experiences.		
Data sharing	A model for improvement where data is fed back and informs small scale change within the individual teams	A description of data sharing methods		
QI, quality improvement.				

## **Data synthesis**

The effectiveness of each included QIC was assessed according to the aim of the study. A QIC was deemed effective if there was an improvement in a process or patient outcome indicator that aligned with specified study objectives. Due to heterogeneity of indicators of effectiveness, meta-analysis was not possible.

In order to explore reasons for the success or failure in achieving the collaborative objectives, the Consolidated Framework for Implementation Research (CFIR)<sup>16</sup> was used. All reports relating to each QIC, including quantitative, qualitative and mixed-methods reports, were coded, and factors could be suggested by study authors or identified by participants as part of a qualitative process. The CFIR is a collection of constructs grouped within five domains (intervention, outer setting, inner setting, individuals and process) that influence implementation of interventions. For every study, each construct of the CFIR was coded as +1 (facilitator), -1 (barrier), 0 (neither facilitator nor barrier) or X (both a facilitator and barrier). 17 It has been previously noted that the CFIR does not contain constructs relevant to teams, which are an important part of QICs. For this reason, Rogers et al's constructs related to teams<sup>18</sup> were used alongside the CFIR in our coding strategy. This could be related to either the expert team, or the participating site team. Factors related to the effectiveness of implementation presented in each report were mapped to individual CFIR constructs. As before, one reviewer coded the reports concerning half of the QICs, and one reviewer coded the other half. Each reviewer then reviewed the other's coding for accuracy. Any discrepancies were resolved by consensus, with a third reviewer

when required. All reviewers are experienced in QI and the two primary coders have a clinical background.

## **RESULTS**

The search was conducted on 7 January 2022 and retrieved 823 unique citations, which underwent screening. Forty citations and three reports identified in grey literature searches were retrieved for full-text review. Following full-text assessment, 15 reports were selected for inclusion in the review. Those not included are listed in online supplemental additional file 3. Figure 1 demonstrates the PRISMA flow chart.

## **Study characteristics**

The 15 selected reports described 10 QICs in UK surgical contexts. Table 2 gives a summary of the included studies, presented according to quality of study design, then type of surgery (elective or emergency). The primary aim of five QICs was to improve patient outcome indicators such as mortality or length of stay. <sup>19–23</sup> Four QICs had primary aims to improve process indicators: two related to time to surgery,<sup>24</sup> <sup>25</sup> and one related to having a booked 'to come in' date for surgery<sup>26</sup> and one looking at implementation of a monitoring device.<sup>27</sup> The one remaining QIC had a broad aim of 'providing... care of the highest quality',<sup>28</sup> and looked for changes in a set of patient outcome and process measures. All studies reported process indicators, with eight reporting patient outcome indicators <sup>19–24 27 28</sup> (table 2).

There was heterogeneity in the design of the studies. Four used uncontrolled before-and-after designs, 19 20 24 27

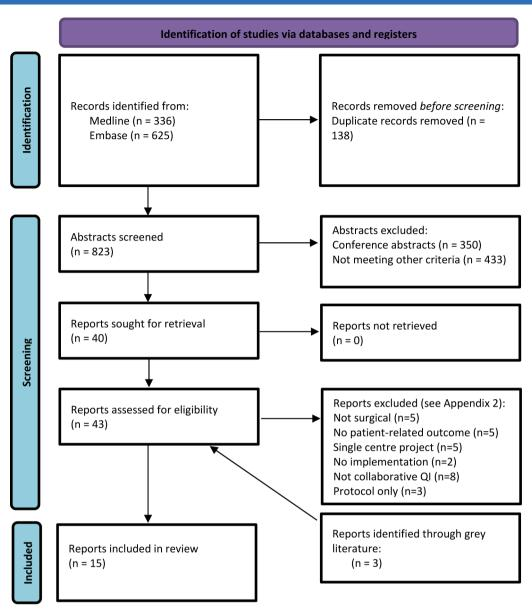


Figure 1 PRISMA flow diagram.

with a historical cohort acting as a comparison group. Four studies used an interrupted time series design, with three using population-level data as a control<sup>23 26 28</sup> and one uncontrolled.<sup>21</sup> One study used a controlled cohort evaluation design, again using population-level data (excluding participant sites) as a control,<sup>25</sup> and one was a steppedwedge cluster randomised controlled trial (RCT).<sup>22</sup> Four studies met criteria for inclusion in a Cochrane Effective Practice and Organisation of Care (EPOC)<sup>29</sup> review.<sup>21–23</sup> 25 Nine studies documented the duration of the QIC intervention which ranged from 5 weeks (the shortest duration of the stepped-wedge cluster RCT) to 2 years. The numbers of centres included in the collaboratives ranged from 3 to 93. The number of expert team-led sessions varied from 2 to 16 across the QICs. QI methods used included Plan–Do–Study–Act cycles, <sup>19–22</sup> <sup>28</sup> lean-based QI methodology, <sup>24</sup> driver diagrams, <sup>21</sup> human factors <sup>24</sup> and systems analysis, <sup>21</sup> and the care bundle approach. <sup>20</sup>

Data sources for the process and patient outcome indicators included national databases such as KH07 Central Returns, <sup>26</sup> national administrative hospital data (Hospital Episode Statistics), <sup>19</sup> <sup>22</sup> <sup>23</sup> <sup>25</sup> national clinical registries the National Emergency Laparotomy Audit, <sup>21</sup> <sup>22</sup> the National Hip Fracture Database <sup>28</sup> and the National Vascular Database, <sup>19</sup> as well as locally collected data. <sup>20</sup> <sup>24–28</sup>

An expert team leading the collaborative was a defining key feature of a QIC in this review. Eight studies described at least one attribute of at least one member of the expert team, including expertise, <sup>24</sup> <sup>28</sup> <sup>30</sup> job role <sup>19</sup> <sup>21</sup> <sup>23</sup> and employing organisation. <sup>26</sup> <sup>27</sup> Multidisciplinary QI teams were described in seven studies, <sup>19</sup> <sup>-22</sup> <sup>24</sup> <sup>25</sup> <sup>27</sup> <sup>30</sup> and in the remainder the composition of the team was not discussed. Patient involvement was described in four studies. <sup>19</sup> <sup>23</sup> <sup>28</sup> <sup>30</sup>

Networking opportunities generated by the QIC for the participating sites were described by all but one study.<sup>24</sup> These opportunities were generally organised by the

Table 2 Summary c	Summary of included QICs						
Main publication author (year)	Surgical condition	Study design (meets EPOC inclusion criteria Y/N)	Study aim	No of intervention sites	Outcome indicators	Process indicators	Other indicator
Peden (2019) <sup>22 30–32 34</sup>	Emergency laparotomy	Stepped-wedge cluster RCT (Y)	Reduce postoperative mortality	93, split into 15 clusters	90-day/180-day mortality, postoperative LOS, 180-day readmission	Adherence to 10 metrics	ı
Bamber (2019) <sup>25 33</sup>	Emergency laparoscopic cholecystectomy	Controlled cohort evaluation (Y)	Reduce time to emergency cholecystectomy	13, 1 withdrew	1	8-day surgery rate	I
McNaney (2011) <sup>23</sup>	Elective surgery	Controlled interrupted time series (Y)	Reduce postoperative length of stay (LOS)	15, 1 withdrew	LOS, readmission, patient-reported outcome measures for hip and knee replacements	Day of surgery admission	Adoption of full implementation, patient experience
Aggarwal (2019) <sup>21</sup>	Emergency laparotomy	Uncontrolled interrupted time series $(Y)$	Reduce postoperative mortality	28	Risk-adjusted and crude in- hospital mortality, LOS	Adherence to 6 metrics in care bundle	I
Tadd (2019) <sup>28</sup>	Hip fracture	Controlled interrupted time series (N)	Improve care via guidance implementation	6 recruited, 2 not included in analysis	30-day mortality, LOS, readmission rate	Adherence to 23 metrics	Return to own home
McLeod (2003) <sup>26</sup>	Elective day case surgery	Controlled interrupted time series (N)	Increase proportion of patients with a 'to come in date'	24 (varying numbers in different analyses)	I	Proportion of patients with booked admission date, did not attends, proportion waiting ≥6 months	ı
Potgieter (2012) <sup>19</sup>	Elective abdominal aortic aneurysm repair	Uncontrolled before-and-after study (N)	Reduce postoperative mortality	90, split into 12 regions	In-hospital mortality, LOS	Turn down rates	Case ascertainment
Kuper (2011) <sup>27</sup>	Emergency and elective surgery	Uncontrolled before-and-after study (N)	Implement intraoperative oesophageal Doppler monitoring	ಣ	LOS, postoperative stay, readmission rate, reoperation rate, inpatient mortality, oesophageal trauma, pulmonary oedema	Use of Doppler monitors	Volume/type of iv fluids, perioperative change in stroke volume, use of invasive monitoring
Huddart (2015) <sup>20</sup>	Emergency laparotomy	Uncontrolled before-and-after study (N)	Reduce postoperative mortality	4	P-POSSUM risk-adjusted and crude 30-day mortality, in-hospital mortality	Adherence to 7 metrics in care bundle	1
Feinberg (2018) <sup>24</sup>	Surgery for right iliac fossa pain	Uncontrolled before-and-after study (N)	Eliminate delay in operative management	4	Incision to discharge, LOS, 30-day readmission	Compliance with Royal College of Surgeons guidelines on time to surgery, admission to booking, booking to incision	1
EPOC, Effective Practice and Organisation of Cacollaboratives; RCT, randomised controlled trial.	and Organisation of Cadomised controlled trial.	EPOC, Effective Practice and Organisation of Care; P-POSSUM, Portsmouth Physiological and Operative Severity Score for the enUmeration of Mortality and morbidity; QICs, quality improvement collaboratives; RCT, randomised controlled trial.	iological and Oper	ative Severity Score for	r the enUmeration of Mortality	and morbidity; QICs, qualit	y improvement

BMJ Open Qual: first published as 10.1136/bmjoq-2022-002241 on 10 April 2023. Downloaded from http://bmjopenquality.bmj.com/ on May 19, 2023 by guest. Protected by copyright.

expert team, and did not occur organically. There was no description of the structure or content of any networking activities undertaken by any of the QICs, but learning from other teams' experiences at meetings between QI teams was described by four studies. <sup>20 22 26 27</sup>

Data sharing between collaborative sites was described by three studies.  $^{19\,21\,28}$  Feedback of data to individual sites was reported in six studies.  $^{19-21\,25\,27\,28}$ 

## **Quality assessment**

A quality assessment of the quantitative report of the 10 included QICs was carried out using the QI-MCS. <sup>15</sup> The QI-MCS scores typically ranged from 11 to 13 (table 3). The reports identified from the grey literature <sup>19 23 28</sup> were of poorer quality than those published in peer-reviewed journals.

Poorly reported domains included organisational characteristics (where reports had to list at least two organisational characteristics), penetration/reach (where reports had to describe the number of eligible units that actually participated) and the type of study design. The best reported domains were spread, data source, organisational readiness (where at least one barrier or facilitator is reported), organisational motivation and intervention description (describing one specific change in detail).

## **Effectiveness of QICs in UK surgical settings**

Effectiveness of the QICs was assessed according to the primary indicator most relevant to the aim stated by the study (table 4). This was not always the prespecified outcome reported by the study. If there were a number of different indicators related to the aim of the collaborative reported, the one reported first by the study is described (eg, risk-adjusted mortality vs unadjusted mortality, where both are reported). Where there was no p value reported in the study for that outcome, we used the conclusion of the study authors to reflect what exists in the literature.

Facilitators and barriers to QIC effectiveness are summarised in table 5. All reports related to each QIC, whether quantitative, qualitative or mixed methods, were coded if they contained information on factors affecting effectiveness of its implementation. Two of the five reports relating to the Enhanced Peri-Operative Care for Highrisk patients trial contained no description of facilitators or barriers. <sup>31</sup> <sup>32</sup>

Numbers of facilitators and barriers reported per QIC ranged from 1 to 28. Just one report presented key influences on success according to a framework (normalisation process theory). <sup>33</sup> More facilitators than barriers were reported throughout (106 of 158, 67.1%). There was no obvious correlation between numbers of facilitators and barriers reported and the measured effectiveness of the QICs. The key facilitators and barriers in each domain for QICs in UK surgery are described below.

## Intervention characteristics

Facilitators and barriers related to the intervention were described by eight studies. Interventions which contained

	Organi- sational motivation	Inter- vention rationale	Inter- vention description	Organi- sational characteristics	Imple- mentation	Study design	Com- parator	Data source Timing	Timing	Adherence/ Health fidelity outcom	Health outcomes	Organi- sational readiness	Penetration/ Sustain- reach ability	Sustain- ability	Spread	Spread Limitations	Total (max possible=16)
McLeod (2003) <sup>26</sup>	-	0	-	0	-	0	-	-	-	0	0	-	0	-	-	0	0
Kuper (2011) <sup>27</sup>	-	-	-	-	-	-	-	-	0	-	-	-	0	0	-	-	13
McNaney (2011) <sup>23</sup>	-	0	0	0	0	0	-	-	0	-	-	-	0	-	-	0	8
Potgieter (2012) <sup>19</sup>	-	-	-	0	-	0	0	-	0	-	-	-	0	-	-	0	10
Huddart (2015) <sup>20</sup>	-	-	-	0	-	0	-	-	-	-	-	-	0	-	-	-	13
Standards for QUality Improvement Reporting Excellence 2.0 guidelines $^{41}$ published (2016)	y Improvement	Reporting E	xcellence 2.0 gu	uidelines <sup>41</sup> publishec	1 (2016)												
Feinberg (2018) <sup>24</sup>	0	-	-	1	1	1	0	1	1	1	1	-	0	0	1	1	12
Aggarwal (2019) <sup>21</sup>	-	-	-	0	-	0	-	-	-	-	-	0	0	0	-	-	7
Peden (2019) <sup>22</sup>	-	-	-	0	-	-	0	-	-	-	-	-	0	0	-	-	12
Tadd (2019) <sup>28</sup>	-	-	-	0	-	0	0	-	-	-	-	-	0	-	-	0	1
Bamber (2019) <sup>25</sup>	-	-	-	0	-	-	0	-	-	0	0	-	-	-	-	-	12



Table 4 Effectiveness of quality improvement collaboratives (ordered by study quality)

Main publication author (year)	Study aim	Primary indicator (italics represent process indicators)	Results (intervention vs comparator)	Effective/ ineffective
Peden (2019) <sup>22</sup>	Reduce postoperative mortality	90-day mortality	Mortality 16% vs 16% (p=ns)	Ineffective
Bamber (2019) <sup>25</sup>	Reduce time to emergency cholecystectomy	8-day surgery rate	8-day rate 14.6% vs 9.4% (no p value)	Effective
McNaney (2011) <sup>23</sup>	Reduce postoperative length of stay	Length of stay	No numbers reported (no p value)	Ineffective
Aggarwal (2019) <sup>21</sup>	Reduce postoperative mortality	Crude in-hospital mortality	Mortality 8.3% vs 9.8% (no p value)	Effective
Tadd (2019) <sup>28</sup>	Improve care via guidance implementation	30-day mortality	Mortality 5.8% vs 9.2% (p<0.001)	Effective
McLeod (2003) <sup>26</sup>	Increase proportion of patients with a 'to come in date'	Proportion of patients with booked admission date	Dates for 66.2% vs 51.1% (p<0.001)	Effective
Potgieter (2012) <sup>19</sup>	Reduce postoperative mortality	In-hospital mortality	Mortality 2.4% vs 7.5% (no p value)	Effective
Kuper (2011) <sup>27</sup>	Implement intraoperative oesophageal Doppler monitoring	Use of Doppler monitors	Doppler used 65% vs 11% (no p value)	Effective
Huddart (2015) <sup>20</sup>	Reduce postoperative mortality	Risk-adjusted 30-day mortality	Mortality 9.6% vs 15.6% (p=0.003)	Effective
Feinberg (2018) <sup>24</sup>	Eliminate delay in operative management	Compliance with Royal College of Surgeons guidelines on time to surgery	Breach 3.5% vs 13.7% (p=0.00)	Effective

a degree of flexibility were described as having a greater chance of being successful, 25 26 28 and this adaptability of the intervention was useful in meeting the needs of diverse sites. 19 22 An evidence-based intervention was welcomed by QI teams, <sup>21</sup> <sup>22</sup> <sup>30</sup> <sup>34</sup> but where the evidence was not perceived to be strong by clinicians, <sup>25</sup> <sup>27</sup> implementation was a challenge. Quality of the design and presentation of the intervention to the implementing teams helped to motivate clinicians and influenced engagement with the programme, <sup>19 22 33</sup> but where the assembly of the intervention was in conflict with clinician expectation, this acted as a barrier to change. 21 28

## **Outer setting**


Outer setting constructs were powerful facilitators for QI across six studies that described them as such. The backing of Royal Colleges, specialty associations and national initiatives 19 23 33 were effective drivers for change. However, broader external pressures led to service reorganisation and fiscal instability in one study, which did not support change efforts.<sup>30</sup> Other strong facilitators were: (1) the collaboration between clinicians which often led to the exchange of ideas, sharing of good practice and a sense of community beyond one's own organisation 19 28 33 and (2) the competitive pressure of having data shared within the collaborative. 19 21 28


## **Inner setting**

The inner setting was the domain factors affecting QIC implementation were mapped to most frequently. Resource availability appeared to be key, specifically with regard to time for staff to participate in QI activities, <sup>22</sup> <sup>24-26</sup> <sup>28</sup> <sup>30</sup> <sup>33</sup> financial resource <sup>19</sup> <sup>23</sup> <sup>26-28</sup> <sup>30</sup> and human resource.<sup>24</sup> <sup>26</sup> <sup>28</sup> <sup>30</sup> Members of one collaborative used sharing of local data to encourage the provision of extra resource. 19


The presence or absence of organisational leadership engagement was also important for the success of individual sites within the collaborative; support from senior leadership helped to overcome financial issues<sup>27</sup> and embed change, <sup>19</sup> but lack of leadership engagement was seen as a barrier to performance by several other studies. 24 26 30

Studies found structural characteristics of involved organisations had a significant bearing on the success of the intervention, especially as a barrier with regard to units facing service reorganisation. 19 26 Other challenges related to the relative priority of the intervention within the organisation, with other improvement targets focused on, to the detriment of the QIC. <sup>28 33 34</sup> Studies did not typically highlight specific aspects of the surgical setting, such as theatres, surgical or anaesthetic departments as barriers or facilitators, but one did describe a locally challenged emergency department as a barrier to improvement in a related process indicator.<sup>28</sup>





BMJ Open Qual: first published as 10.1136/bmjoq-2022-002241 on 10 April 2023. Downloaded from http://bmjopenquality.bmj.com/ on May 19, 2023 by guest. Protected by copyright.



### **Individuals**

Characteristics of individuals were the only domain to have more barriers than facilitators mapped to it. Positive beliefs about the intervention were important as a facilitator, <sup>19</sup> <sup>22</sup> <sup>23</sup> <sup>34</sup> but negative beliefs acted as a barrier to QIC effectiveness, even if positive beliefs were coexistent. <sup>25–27</sup> <sup>33</sup> Reluctance to change usual ways of working, specifically in relation to clinicians, was described as a barrier for two QICs. <sup>26</sup> <sup>27</sup>

## **Process**

All 10 studies reported factors coded to the process domain. It was clear that engagement was a strong facilitator when present, and a barrier when absent. <sup>24 25</sup> Engagement was achieved in different ways for different QICs, and for some clinical opinion leaders in anaesthetist, specialist nurse and surgeon roles were important. <sup>19 23 26</sup> Some referenced clinical champions as a specific role to increase engagement, <sup>23 24 27</sup> and others used patients and their stories as external change agents to motivate staff. <sup>19 23 28 33</sup> Data collection and feedback was recognised as an important enabler of QI evaluation, <sup>19-21 23 28</sup> and lack of data was a common barrier to improvement, usually because of inadequate resources to support data collection. <sup>28 30 33</sup>

### **Teams**

Eight studies reported factors relevant to QI teams at participating QIC sites. Instability of the team was a frequently reported barrier to effectiveness, with team members leaving,<sup>24</sup> absence of surgical specialty leads<sup>30</sup> or lack of management continuity<sup>26</sup> all implicated. Teamwork and positive culture, however, were universal facilitators when present, while their absence was not reported as a barrier. In some cases, QICs led to improved multidisciplinary team working across all members of the surgical team, by providing a common language for discussions between surgeons and anaesthetists, 34 increasing perceived value of team members<sup>23</sup> and changing ways of working between ward, surgical, anaesthetic, theatre and therapy teams.<sup>28</sup> Strong teams led to effective QI in several QICs. <sup>19</sup> <sup>23</sup> <sup>26</sup> <sup>28</sup> <sup>33</sup> No factors relating to the expert team were discussed.

Not all of the facilitators and barriers coded in the reports were associated with the collaborative method for QI. Constructs in the outer setting were most likely to be associated with QIC participation, and facilitators and barriers in the inner setting and process domains would have been relevant to many other approaches to QI.

## **DISCUSSION**

There are an increasing number of published studies on QICs<sup>7</sup> and there have been relevant protocols for QICs introduced into surgical services recently published. 35–37 However, we currently have a limited understanding of whether (and how) QICs are effective in improving care for surgical patients, with their less simple care processes. Most studies in this review reported that QICs

were effective in improving both process indicators and patient outcome indicators that reflected primary aims of the collaboratives. However, consistent with previous less context-specific reviews, <sup>7 38</sup> there are various reasons why the study results must be treated with caution. The study designs were not uniformly robust, with only 5 of the 10 studies incorporating a contemporaneous control group in order to adjust for secular trends in process or outcome indicators, and only 1 of these was an RCT. Only 4 of the 10 studies met criteria for inclusion in an EPOC review. The other reports used historical data as a baseline, and are therefore more susceptible to bias and confounding. We suspect that it is not a coincidence that the two studies that reported QICs as ineffective in achieving their primary aim used study designs with contemporaneous controls, and met EPOC criteria.

The collaboratives themselves were a heterogeneous set of interventions, and differed in relation to: the numbers of sites included, the duration of the intervention, the measurement of effect, types of indicators reported and their comparators. The statistical significance was not reported for the change in the primary process or outcome indicator in 5 of 10 QICs and 1 report<sup>23</sup> relied on graphs alone to demonstrate change over time rather than giving a numerical result. Another report<sup>21</sup> described a significant effect in the second year after the implementation of the intervention only.

The description of interventions in the reports was limited and reproduction elsewhere would prove difficult. Similar issues with reporting of the content of the intervention have been seen in reviews of OICs, 38 as well as in other non-drug interventions. <sup>39</sup> Resources that offer a framework for intervention descriptions such as the Template for Intervention Description and Replication (TIDieR) checklist could be used to improve intervention

reporting. 40 The quality of reporting according to scoring on the QI-MCS was variable, and notably poorer in the non-peer-reviewed grev literature.

Half of the QICs included in this review were published prior to the publication of the Standards for QUality Improvement Reporting Excellence (SQUIRE 2.0) guidelines<sup>41</sup> in 2016, which describe 19 items that should be used when reporting formal studies of QI. This may have contributed to the poor quality of reports. In addition, the Medical Research Council recommends process evaluation as an essential part of the design and testing of complex interventions, and provides guidance on how to carry them out. 10 Just two QICs in our review had process evaluations published. 30 33 Only one published a protocol<sup>42</sup> and few reports indicated any differences between the planned and delivered intervention. Limitations in reporting of the QICs meant that specific intervention components could not be linked to structure, process or outcome indicators, and evaluation according to Donabedian's model<sup>43</sup> of care quality could not take place. Paucity of descriptions of current care processes leaves the authors unable to draw conclusions on how effective QICs are at different levels of complexity within surgical care, but we know surgical care is more complex than other specialties<sup>8</sup> and our findings could, therefore, be generalisable to other less simple care processes. Reporting future QICs according to SQUIRE 2.0 guidelines and the TIDieR checklist, incorporating process evaluation into the design of QICs, and publishing intervention protocols would allow more in-depth evaluation of what contributes to the effectiveness of OICs.

Using the CFIR to map facilitators and barriers to effectiveness of implementation of QICs in UK surgery highlights the importance of constructs within the inner stetting as both facilitators and barriers to implementation

Participating centres	QIC developers		
Process	Plan	ning	Evaluation
Engage local leadership	Use a robust study desig inclusion criteria)	n (meeting EPOC	Report according to TIDieR checklist and SQUIRE 2.0 guidelines
Maximise available resource (time, financial, human)	Secure credible support specialty associations	from national bodies /	Publish a prospective protocol and include a process evaluation
Create a stable team, promoting teamwork and	Consider criteria for inclusion in the collaborative to promote effectiveness	ightarrow Available resource	Consider a theory-informed examination of facilitators and barriers
positive culture		→ Engaged leadership	to effectiveness
		→ Structural characteristics	

Figure 2 Recommendations for future QICs. EPOC, Effective Practice and Organisation of Care; TIDieR, Template for Intervention Description and Replication.

in moderately complex care processes. A systematic review using the same framework in QIC in stroke care found similar results. 44 Available resources and engagement of leadership were key to success in implementation, which emphasises the importance of context in QI, and has been previously found by Zamboni *et al*<sup>11</sup> and Schouten *et al*<sup>1</sup> with regard to QIC.

Many of the facilitators and barriers reported by the included QICs were not an intrinsic part of a QIC, as opposed to any other approach to QI. Facilitators that were directly related to QIC participation were mainly coded within the outer setting domain, with support from national bodies and specialty organisations being helpful, as well as networking with other QIC participants and the peer pressure associated with data benchmarking. Only two barriers related to QIC participation were reported, due to inadequate leadership by expert team-nominated regional leads and included site characteristics. The paucity of barriers associated specifically with QIC participation may indicate that participation has a universally positive impact on the QI objective, and any barriers to improvement are specific to the participating sites.

Our recommendations for future QI interventions fall into two halves (figure 2), for researchers planning and evaluating QICs, and those in the participating centres implementing the intervention.

## Strengths and limitations

This systematic review and evidence synthesis combined a thorough database review and a grey literature search, but it is possible that relevant studies may not have been included. This risk was minimised by reviewing reference lists of previous systematic reviews and included articles, as well as a comprehensive grey literature search focusing on QI funding reports. Studies were included that did not meet all the criteria in the literature for QIC, in order to maximise inclusion despite poor reporting of these criteria and gain learning where possible. Most included reports showed a positive effect from the QIC, and may, therefore, be subject to a publication bias. Studies dating back to 2003 were included, and the relevance of the earliest studies to the current NHS context could be debated. However, the methodology of QICs has not changed over this time, and frameworks used have not evolved. 45 Facilitators and barriers to effectiveness in the current context are likely to have been captured in the more recent reports.

## **CONCLUSION**

The evidence base regarding the effectiveness of QICs in UK surgery, a moderately complex care process, is limited. This review highlights that, while 8 of the 10 UK surgical QICs reported the QIC method was effective, the quality of the studies was poor and these positive results must be treated with caution. QICs do carry benefits for participants in terms of credibility associated with being part of a project endorsed by a national body or specialty

organisation. Future QICs in complex care processes should ensure that the limitations are not repeated, with publication of protocols, robust study design including a contemporaneous control group and reporting and evaluation of both process and content of the intervention. In order to overcome barriers to effective implementation, inner setting constructs of the CFIR should be considered when selecting collaborators. Specifically, it is crucial to secure organisational leadership engagement and adequate dedicated resources.

#### **Author affiliations**

<sup>1</sup>Clinical Effectiveness Unit, Royal College of Surgeons of England, London, UK <sup>2</sup>Hull York Medical School, Hull, UK

<sup>3</sup>University of York, York, UK

<sup>4</sup>Department of Health Services Research and Policy, School of Hygiene and Tropical Medicine, London, UK

<sup>5</sup>Department of Vascular Surgery, Cambridge University Hospitals, Cambridge, UK <sup>6</sup>Department of Vascular Surgery, Royal Stoke University Hospital, Stoke-on-Trent, UK

Twitter Eleanor Atkins @ellieroseatkins and Panagiota Birmpili @pennybir

**Acknowledgements** The authors would like to thank Sarah Frankham and Camila Garces-Bovett for their assistance in developing the search strategy for this systematic review.

Contributors All listed authors qualify for authorship based on making one or more substantial contributions to the intellectual content; design (EA, PB, LG, SW, ASJ, QL, JRB, ADP, IC and DAC), data acquisition (EA and PB), analysis and interpretation of data (EA, PB, LG and DAC). All authors participated in drafting of the manuscript (EA, PB, LG and DAC) and critical revisions of the manuscript (EA, PB, LG, SW, ASJ, QL, JRB, ADP, IC and DAC. All authors read and approved the final manuscript. EA takes responsibility as guarantor.

**Funding** EA and PB are in receipt of research fellowships jointly funded by the Royal College of Surgeons and the Circulation Foundation.

Competing interests None declared.

Patient and public involvement Patients and/or the public were not involved in the design, or conduct, or reporting, or dissemination plans of this research.

Patient consent for publication Not applicable.

Provenance and peer review Not commissioned; externally peer reviewed.

Data availability statement Data are available upon request.

Supplemental material This content has been supplied by the author(s). It has not been vetted by BMJ Publishing Group Limited (BMJ) and may not have been peer-reviewed. Any opinions or recommendations discussed are solely those of the author(s) and are not endorsed by BMJ. BMJ disclaims all liability and responsibility arising from any reliance placed on the content. Where the content includes any translated material, BMJ does not warrant the accuracy and reliability of the translations (including but not limited to local regulations, clinical guidelines, terminology, drug names and drug dosages), and is not responsible for any error and/or omissions arising from translation and adaptation or otherwise.

Open access This is an open access article distributed in accordance with the Creative Commons Attribution Non Commercial (CC BY-NC 4.0) license, which permits others to distribute, remix, adapt, build upon this work non-commercially, and license their derivative works on different terms, provided the original work is properly cited, appropriate credit is given, any changes made indicated, and the use is non-commercial. See: http://creativecommons.org/licenses/by-nc/4.0/.

#### ORCID iD

Panagiota Birmpili http://orcid.org/0000-0002-0108-1733

### REFERENCES

- 1 National Quality Board. A shared commitment to quality for those working in health and social care systems; 2021.
- 2 General Medical Council. Good medical practice. GMC, 2013.



- 3 The Royal College of Surgeons of England. *Good surgical practice*. London: The Royal College of Surgeons of England, 2014.
- 4 Jones B, Kwong E, Warburton W. Quality improvement made simple: what everyone should know about healthcare quality improvement. 2021.
- 5 Quinton HB, Kasper JF, O'ConnorGT, et al. A regional intervention to improve the hospital mortality associated with coronary artery bypass graft surgery. The Northern New England cardiovascular disease study group. JAMA 1996;275:11.
- 6 Improvement collaboratives in health care: evidence scan [The Health Foundation]. 2014. Available: https://www.health.org.uk/ publications/improvement-collaboratives-in-health-care
- Wells S, Tamir O, Gray J, et al. Are quality improvement collaboratives effective? A systematic review. BMJ Qual Saf 2018:27:226–40.
- 8 Ergina PL, Cook JA, Blazeby JM, et al. Challenges in evaluating surgical innovation. *Lancet* 2009;374:1097–104.
- 9 Schouten LMT, Hulscher MEJL, van Everdingen JJE, et al. Evidence for the impact of quality improvement collaboratives: systematic review. BMJ 2008;336:1491–4.
- 10 Moore GF, Audrey S, Barker M, et al. Process evaluation of complex interventions: medical research council guidance. BMJ 2015;350:h1258.
- 11 Zamboni K, Baker U, Tyagi M, et al. How and under what circumstances do quality improvement collaboratives lead to better outcomes? A systematic review. *Implement Sci* 2020;15:27.
- 12 Kaplan HC, Provost LP, Froehle CM, et al. The model for understanding success in quality (MUSIQ): building a theory of context in healthcare quality improvement. BMJ Qual Saf 2012:21:13–20.
- 13 Glenton C, Bohren MA, Downe S, et al. EPOC qualitative evidence syntheses: protocol and review template v1.2; 2021.
- 14 Effective Practice Organisation of Care. EPOC protocol template: @ zenodo\_org. 2021. Available: https://zenodo.org/record/5106282/ files/epoc\_protocol\_template.pdf
- 15 Hempel S, Shekelle PG, Liu JL, et al. Development of the Quality Improvement Minimum Quality Criteria Set (QI-MQCS): a tool for critical appraisal of quality improvement intervention publications. BMJ Qual Saf 2015:24:796–804.
- 16 Damschroder LJ, Aron DC, Keith RE, et al. Fostering implementation of health services research findings into practice: a consolidated framework for advancing implementation science. *Implement Sci* 2009:4:50.
- 17 CFIR rating rules. n.d. Available: https://cfirguide.org/wp-content/ uploads/2019/08/ratingrules10-29-14.pdf
- 18 Rogers L, De Brún A, McAuliffe E. Development of an integrative coding framework for evaluating context within implementation science. BMC Med Res Methodol 2020;20:158.
- 19 Potgieter R, Hindley H, Mitchell D, et al. Delivering a national quality improvement programme for patients with abdominal aortic aneurysms. The Vascular Society of Great Britain and Ireland, 2012.
- 20 Huddart S, Peden CJ, Swart M, et al. Use of a pathway quality improvement care bundle to reduce mortality after emergency laparotomy. Br J Surg 2015;102:57–66.
- 21 Aggarwal G, Peden CJ, Monammed MA, et al. Evaluation of the collaborative use of an evidence-based care bundle in emergency laparotomy. JAMA Surg 2019;154:e190145.
- 22 Peden CJ, Stephens T, Martin G, et al. Effectiveness of a national quality improvement programme to improve survival after emergency abdominal surgery (EPOCH): a stepped-wedge cluster-randomised trial. Lancet 2019;393:2213–21.
- 23 McNaney N. Enhanced recovery partnership project report. Department of Health, 2011.
- 24 Feinberg J, Flynn L, Woodward M, et al. Improving emergency surgical care for patients with right iliac fossa pain at a regional scale: a quality improvement study using the supported champions implementation strategy. Int J Surg 2018;57:105–10.
- 25 Bamber JR, Stephens TJ, Cromwell DA, et al. Effectiveness of a quality improvement collaborative in reducing time to surgery

- for patients requiring emergency cholecystectomy. *BJS Open* 2019:3:802–11
- 26 McLeod H, Ham C, Kipping R. Booking patients for hospital admissions: evaluation of a pilot programme for day cases. BMJ 2003;327:1147.
- 27 Kuper M, Gold SJ, Callow C, et al. Intraoperative fluid management guided by oesophageal Doppler monitoring. BMJ 2011;342:bmj.d3016.
- 28 Tadd W. Scaling up for safety: standardising the lessons learnt from HipQIP. Royal College of Physicians, 2019.
- 29 Mowatt G, Grimshaw JM, Davis DA, et al. Getting evidence into practice: the work of the Cochrane effective practice and organization of care group (EPOC). J Contin Educ Health Prof 2001;21:55–60.
- 30 Stephens TJ, Peden CJ, Pearse RM, et al. Correction to: improving care at scale: process evaluation of a multi-component quality improvement intervention to reduce mortality after emergency abdominal surgery (EPOCH trial). Implement Sci 2018;13:148.
- 31 Yang F, Walker S, Richardson G, et al. Cost-effectiveness of a national quality improvement programme to improve survival after emergency abdominal surgery: learning from 15,856 patients. Int J Surg 2019;72:25–31.
- 32 Stephens TJ, Peden CJ, Haines R, et al. Hospital-level evaluation of the effect of a national quality improvement programme: time-series analysis of registry data. BMJ Qual Saf 2020;29:623–35.
- 33 Stephens TJ, Bamber JR, Beckingham IJ, et al. Understanding the influences on successful quality improvement in emergency general surgery: learning from the RCS chole-quic project. *Implement Sci* 2019;14:84.
- 34 Martin GP, Kocman D, Stephens T, et al. Pathways to professionalism? Quality improvement, care pathways, and the interplay of standardisation and clinical autonomy. Sociol Health Illn 2017;39:1314–29.
- 35 Scrimshire AB, Booth A, Fairhurst C, et al. Scaling up quality improvement for surgical teams (QIST)-avoiding surgical site infection and anaemia at the time of surgery: protocol for a cluster randomised controlled trial. *Trials* 2020;21:234.
- 36 Wagstaff D, Moonesinghe SR, Fulop NJ, et al. Qualitative process evaluation of the perioperative quality improvement programme (PQIP): study protocol. BMJ Open 2019;9:e030214.
- 37 Taylor J, Wright P, Rossington H, et al. Regional multidisciplinary team intervention programme to improve colorectal cancer outcomes: study protocol for the Yorkshire Cancer Research Bowel Cancer Improvement Programme (YCR BCIP). BMJ Open 2019:9:e030618.
- 38 Nadeem E, Olin SS, Hill LC, et al. Understanding the components of quality improvement collaboratives: a systematic literature review. Milbank Q 2013;91:354–94.
- 39 Hoffmann TC, Erueti C, Glasziou PP. Poor description of nonpharmacological interventions: analysis of consecutive sample of randomised trials. BMJ 2013;347:f3755.
- 40 Hoffmann TC, Glasziou PP, Boutron I, et al. Better reporting of interventions: template for intervention description and replication (TIDieR) checklist and guide. BMJ 2014;348:bmj.g1687.
- 41 Ogrinc G, Davies L, Goodman D, et al. SQUIRE 2.0 (Standards for QUality Improvement Reporting Excellence): revised publication guidelines from a detailed consensus process. BMJ Qual Saf 2016:25:986–92.
- 42 Pearse R. Protocol 13PRT/7655: enhanced perioperative care for high-risk patients (EPOCH) trial (ISRCTN80682973) [*The Lancet*]. 2013. Available: https://www.thelancet.com/protocol-reviews/13PRT-7655
- 43 Donabedian A. Evaluating the quality of medical care. 1966. Milbank Q 2005;83:691–729.
- 44 Lowther HJ, Harrison J, Hill JE, et al. The effectiveness of quality improvement collaboratives in improving stroke care and the facilitators and barriers to their implementation: a systematic review. Implement Sci 2021;16:95.
- 45 The breakthrough series: IHI's collaborative model for achieving breakthrough improvement [IHI Innovation Series White Paper]. 2003.