BMJ Open Agreement between self-reported and researcher-measured height, weight and blood pressure measurements for online prescription of the combined oral contraceptive pill: an observational study

Hannah McCulloch , ¹ Alessandra Morelli , ¹ Caroline Free, ² Jonathan Syred, ¹ Riley Botelle , ¹ Paula Baraitser , ^{3,4}

To cite: McCulloch H, Morelli A, Free C, et al. Agreement between self-reported and researcher-measured height, weight and blood pressure measurements for online prescription of the combined oral contraceptive pill: an observational study. BMJ Open 2022;12:e054981. doi:10.1136/ bmjopen-2021-054981

Prepublication history and additional supplemental material for this paper are available online. To view these files, please visit the journal online (http://dx.doi.org/10.1136/ bmjopen-2021-054981).

Received 30 June 2021 Accepted 21 April 2022



@ Author(s) (or their employer(s)) 2022. Re-use permitted under CC BY. Published by BMJ.

For numbered affiliations see end of article.

Correspondence to

Hannah McCulloch: hrmcculloch@gmail.com

ABSTRACT

Objective(s) To compare agreement between selfreported height, weight and blood pressure measurements submitted to an online contraceptive service with researcher-measured values and document strategies used for self-reporting.

Design An observational study.

Setting An online sexual health service which provided the combined oral contraceptive pill, free of charge, to users in Southeast London, England.

Participants Between August 2017 and August 2019, 365 participants were recruited.

Primary and secondary outcome measures The primary outcome, for which the study was powered, was the agreement between self-reported and researchermeasured body mass index (BMI) and blood pressure measurements, compared using kappa coefficients. Secondary measures of agreement included sensitivity, specificity and Bland Altman plots. The study also describes strategies used for self-reporting and classifies their clinical appropriateness.

Results 327 participants fully described their process of blood pressure measurement with 296 (90.5%) classified as clinically appropriate. Agreement between self-reported and researcher-measured BMI was substantial (0.72 (95% CI 0.42 to 1.0)), but poor for blood pressure (0.06 (95% CI -0.11 to 0.23)). Self-reported height and weight readings identified 80.0% (95% Cl 28.4 to 99.5) of individuals with a researcher-measured high BMI (≥than 35 kg/m²) and 9.1% (95% CI 0.23 to 41.3) of participants with a researchermeasured high blood pressure (≥140/90 mm Hg). Conclusion In this study, while self-reported BMI was

found to have substantial agreement with researchermeasured BMI, self-reported blood pressure was shown to have poor agreement with researcher-measured blood pressure. This may be due to the inherent variability of blood pressure, overdiagnosis of hypertension by researchers due to 'white coat syndrome' or inaccurate self-reporting. Strategies to improve self-reporting of blood pressure for remote prescription of the combined pill are needed.

STRENGTHS AND LIMITATIONS OF THIS STUDY

- ⇒ This is the first study to observe self-reporting of blood pressure and body mass index to obtain the combined oral contraceptive pill in a healthy population of reproductive age.
- ⇒ We compared blood pressure and body mass index measurements self-reported by users online with researcher-measured readings, taken on average 20 days later.
- ⇒ This study's assumption that researcher measurements reflect true blood pressure is problematic; however, clinicians taking single measures of blood pressure is standard practice in contraceptive provision.
- ⇒ We recognise the potential for self-selection bias in recruitment, where users who may have estimated their blood pressure during their order might have been unwilling to participate, and for healthy user effect since the majority of participants had previous experience of taking the pill.

INTRODUCTION

In the United Kingdom (UK), 29.5% of sexually active women of reproductive age use oral contraceptives. While contraception is available free of cost in the UK, research has found that 37.0% of women have difficulty accessing contraceptive services.²

Online sexual health services, offering tests for sexually transmitted infections ordered online and posted home, with self-taken samples posted to laboratories and results communicated remotely, have become part of the UK sexual health economy. Online services increase access to testing, including among those who have never tested before.³⁴

Online services might facilitate access to contraception, enabling users to order



oral contraception with remote prescribing and postal delivery.⁵ Remote prescription of the combined oral contraceptive (COC) requires a medical history and self-reported height, weight and blood pressure (BP). The accuracy of these biometric measurements is important to ensure appropriate, safe prescription.

The UK and WHO medical eligibility criteria (UKMEC/WHOMEC) classify all contraceptive contraindications on a scale of 1–4.⁶⁷ A classification of 1 or 2 implies that benefits of COC use outweigh the risks, while a classification of 3 or 4 suggests that risks of use outweigh benefits. A body mass index (BMI) equal to or greater than 35 kg/m² or a BP consistently above 140/90 mm Hg would be classified as UKMEC 3 or 4.

We studied a UK-based, online contraceptive service, SH:24, which provided COC via post after an online medical history and self-reported height, weight and BP. We aimed to compare self-reported BMI and BP measurements with measurements taken by researchers.

MATERIALS AND METHODS

Setting SH:24

SH:24 provided online sexual health services free to the residents of five areas of South East London, areas with poor sexual and reproductive health (SRH) indicators, between January 2017 and August 2019. SH:24 is an NHS-commissioned service, registered with the UK Quality Care Commission and compliant with the General Medical Council guidance on remote prescribing. SH:24 was advertised through online media, and signposting from clinics.

Data collection

Users who ordered the COC were invited to a research visit within 18 weeks of ordering. At the visit, height and weight were measured. BP was measured with the participant sitting down having rested for 10 min, with the arm supported at heart level. Two cuff sizes were available, dependent on participant's arm circumference. Participants were asked to refrain from talking and crossing their legs during the measurements. Three readings were taken at 10-min intervals using a clinically validated, automated sphygmomanometer (Omron M6). During this research visit, participants completed two surveys, documenting demographic information and strategies used to obtain their self-reported measurements.

Data analysis

To compare self-reported with researcher-measured values, we report Kappa coefficients, as well as sensitivity, specificity, positive predictive value (PPV) and negative predictive value (NPV), of BP and BMI. The mean of the BP readings was used as the researcher-measured reading. Self-reported and researcher-measured BPs were classified as either UKMEC 1 and 2 or UKMEC 3 and 4. We have chosen to report sensitivity, specificity,

PPV and NPV of both BMI and BP, although we recognise that since data collection was completed, guidance has changed such that BP readings as measured by our researchers are no longer the 'gold standard' for diagnosing hypertension. ¹³ Limitations of using researcher measurements as the 'true' BP value are considered the discussion.

The primary outcome, for which the study was powered, was the kappa coefficient for self-reported versus researcher-measured BMI and BP. Three hundred and sixty-five participants were needed to achieve 90% power to detect a true kappa value in a test of a null hypothesis (H0): Kappa=0.7 versus an alternative hypothesis (H1): Kappa \geq 0.9. This was based on a significance level of 0.05, ¹⁴ and a prevalence of UKMEC 3 and 4 BP and BMI of 7.5%, which was estimated from contraceptive consultations at a local sexual health service in one of the study areas of South East London.

We used paired t-tests to calculate mean differences between self-reported and researcher-measured weight, height and BMI, systolic and diastolic BP readings. We report Pearson's correlation coefficients for the level of correlation and present Bland-Altman plots with mean differences and 95% limits of agreement, defined as $\pm 1.96 \times$ (SD of the difference). Analyses were completed using STATA (V.15) and Bland Altman plots were created using SPSS (V.24).

Participants were asked to describe how they obtained height, weight and BP measurements for their order. We classified these processes as clinically appropriate or inappropriate. Clinically appropriate was defined as a reading taken with a BP measurement device, or taken at a clinical location or pharmacy, or a manual reading taken by someone with the appropriate technical skill, within 12 months prior to ordering.

Public and patient involvement (PPI)

Patients and the public participated in the identification of the importance of the research question for this study and the nested qualitative study. 15 Nationally significant PPI, endorsed by the UK Faculty of Sexual and Reproductive Health Care, found that among the general population 'research to evaluate which interventions increase uptake and continuation rates of effective contraceptive methods' was the top priority for UK academic contraceptive research. 16 Reflecting this, ahead of developing the study protocol, the research team conducted their own PPI prioritisation exercise with two focus groups of contraceptive service users, which identified research into online service delivery as a priority. The logic model for the intervention was similarly produced with involvement from patients and the public including interviews with 21 stakeholders.⁵ Intervention development involved over 100 sexual health service users through a process of humancentred design.

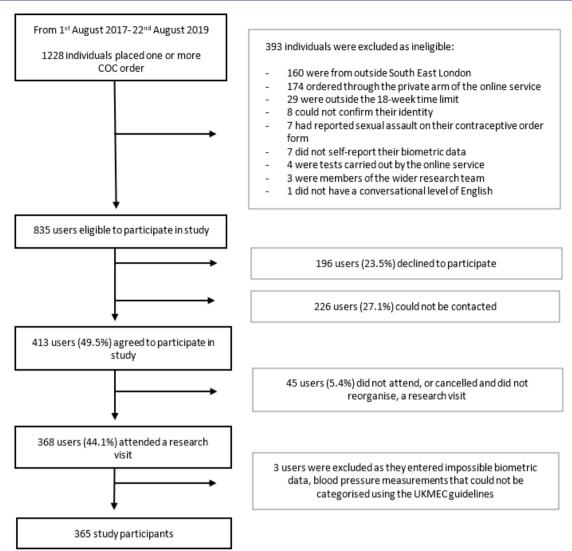


Figure 1 Recruitment flow chart for study participants

RESULTS Participants

Between August 2017 and August 2019, 1228 individuals ordered COC online, of which 835 were eligible for the study and 368 (44.1%) attended a research visit (figure 1). Median time between COC order and visit was 20 days (IQR: 14–30).

Participants had a mean age of 24 years, the majority (221/365, 60.6%) were White British and 86.6% (316/365) had higher educational qualifications. Almost all (351/365, 96.2%) had used COC before, 74.3% (271/365) had not ordered COC online before, and 87.9% (321/365) were prescribed the COC after a full assessment of medical eligibility. Eligible users who participated in the study were similar to those who did not although the proportion of new users was higher among non-participants (table 1).

Strategies used to obtain measurements

The majority of participants (93.4%, 341/365) reported feeling confident self-reporting height, weight and BP, while 6.6% (24/365) did not. Of 365 participants, 327

provided data on their process of BP measurement that made classification of clinical appropriateness possible, and 90.5% of these (296/327) reported processes that were clinically appropriate (online supplemental material A).

Half of participants (50.1%, 181/361) measured their weight at home, 31.0% (112/361) reported a measurement from a clinic, 3.3% (12/361) from a pharmacy, 14.7% (53/361) from non-clinical setting, such workplace, gym or university, and 0.8% (3/361) participants reported estimating their weight measurements.

Agreement between BP and BMI readings

Based on researcher-measured figures, the prevalence of UKMEC 3 and 4 BMI and BP was 1.4% (5/356) and 3.0% (11/365), respectively. Kappa statistics suggest that the agreement between self-reported and researcher-measured BMI data was substantial (0.72 (95% CI 0.42 to 1.00)), but agreement between self-reported and researcher-measured BP was poor (0.06 (95% CI –0.11 to 0.23)). Two-by-two tables from which agreement was derived are presented in online supplemental material B

ole 1 Sociodemographic characteristics, contraceptive and online service use of population and sample Eligible population Non-participants					
	n=835, %*	n=470, %	Study participants	n=365, %	
Sociodemographic characteristics					
Age (years)* mean	24.9	24.9	24.8	0.55†	
18–19	86 (10.3)	57 (12.1)	29 (7.9)	0.05†	
20–24	360 (43.1)	185 (39.3)	175 (48.0)		
25–34	355 (42.5)	208 (44.3)	147 (40.3)		
35+	34 (4.1)	20 (4.3)	14 (8.8)		
Ethnicity*					
White English/Welsh/ Scottish/Northern Irish/ British/ Other	524 (62.7)	303 (64.5)	221 (60.6)	0.10†	
Black African/Caribbean/British/Other	113 (13.5)	56 (11.9)	57 (15.6)		
Asian/Asian British	86 (10.3)	53 (11.3)	33 (9.0)		
Mixed/multiple ethnic groups	76 (9.1)	34 (7.2)	42 (11.5)		
Other ethnic groups	31 (3.7)	20 (4.3)	10 (2.7)		
Not known/ prefer not to say	6 (0.72)	4 (0.85)	2 (0.55)		
Index of multiple deprivation quintile*‡					
1 (most deprived)	282 (34.2)	151 (32.7)	131 (36.2)	0.44†	
2	335 (40.7)	187 (40.5)	148 (40.9)		
3	155 (18.8)	89 (19.2)	66 (18.2)		
4	42 (5.1)	29 (6.3)	13 (3.6)		
5 (least deprived)	10 (1.2)	6 (1.3)	4 (1.1)		
Qualifications (attained or studying towards)§					
No academic qualifications			1 (0.27)		
GCSES (or equivalent level)			13 (3.6)		
AS/A Levels (or equivalent level)			34 (9.3)		
Higher education qualifications (or equivalent level)			316 (86.5)		
Not sure or other			1 (0.27)		
Employment status§					
Employed			265 (72.6)		
Parent/carer			2 (0.6)		
Student			93 (25.5)		
Unemployed			5 (1.3)		
Contraceptive history and use			,		
Used oral contraception before?§					
Yes			352 (96.4)		
No			13 (3.6)		
Taken combined oral contraceptive (COC) befor	re?§		. ()		
Yes	779 (93.3)	428 (91.1)	351 (96.2)	0.003†	
No	56 (6.7)	42 (8.9)	14 (3.8)	0.000	
Reason for taking the pill?§	33 (311)	(0.0)	(0.0)		
To prevent pregnancy			302 (82.7)		
For other reasons			40 (11.0)		
To both prevent pregnancy and for other reasons			23 (6.3)		
Online service use					

Continued



Table 1 Continued

Table 1 Continued				
	Eligible populat n=835, %*	ion Non-participants n=470, %	Study participa	ants n=365, %
Ordered COC from online service before?*				
Yes			94 (25.7)	
No			271 (74.3)	
Prescribed COC from online service?				
Yes	726 (86.9)	405 (86.2)	321 (87.9)	0.45†
No	109 (13.1)	65 (13.8)	44 (12.1)	

^{*}Reported by user at time of order with the online service.

†To compare demographic information, pill and service use between eligible users who did and did not participate in the study, t-test and χ^2 test were carried out. P values are given to 2dp.

and C, full results are presented in table 2. Self-reported height and weight readings identified 80.0% (95% CI 28.4 to 99.5) of individuals with a researcher-measured BMI corresponding to UKMEC 3 or 4. Self-reported BP readings identified 9.1% (95% CI 28.4 to 99.5) of those with a researcher-measured BP corresponding to UKMEC 3 or 4. The specificity of self-reported BMI and BP measurements was high at 99.4% (95% CI 98.0 to 99.9), and 97.2% (95% CI 94.9 to 98.6), respectively. Of the 10 participants who were found to have self-reported BP UKMEC 1 or 2, but measured as a 3 or 4, 8 reported clinically appropriate BP measurement processes and two reported unclassifiable processes.

Self-reported weight was on average 1.8 kg lower (95% CI -2.4 to -1.2) and the resulting BMI on average 0.70 kg/cm² lower (95% CI -0.94 to -0.47) than researcher-measured readings. Systolic BP was 8 mm Hg higher (95% CI 7.1 to 9.6) in the self-reported data than researcher-measured data. Average differences for height were <1 mm (95% CI 0.0002 to 0.008) and for diastolic BP were <1 mm Hg (95% CI -0.54 to 1.44) (see table 3).

Bland Altman plots (figures 2–4) for BMI and systolic and diastolic BP illustrate the degree of agreement between self-reported and researched-measured values. ¹⁷ Normal distribution of the differences was verified with a histogram. Limits of agreement are wider in systolic and diastolic BP than in BMI (also see table 3). The plots show that for both BP and BMI there was no trend in differences between measurements; participants with both a high and low mean BP or BMI from self-reported and researcher measurements were found to have variable differences in self-reported and measured BP or BMI.

DISCUSSION Key findings

Self-reported BMI was found to have substantial agreement with researcher-measured BMI, unlike self-reported BP, which had poor agreement. The majority of participants undertook a clinically acceptable process in

obtaining self-reported BP. On average, participants slightly under-reported their weight and over-reported their systolic BP. Bland Altman plots showed better agreement for BMI than for systolic and diastolic BP. The plots also showed no trends or systemic variation in differences between self-reported and researcher measurements.

Where this sits within the literature

Research from Australia, Hong Kong, Finland, Malaysia, Sweden and the USA has found similar, substantial agreement for self-reported and researcher/clinician-measured weight and height for populations of all ages. 18-23 Similar to our findings, in other studies which compared both self-reported and researcher-measured BP and BMI, agreement was stronger between BMI measures than between BP measurements. 21 24 Studies comparing selfreported and researcher/clinician-measured BP have found varying levels of agreement, with higher agreement often found older populations.^{24–26} A large cohort study (n=1537) in New Zealand found kappa between self-reported and measured BP in 18-44year olds to be 0.26 (p<0.001), with a sensitivity of 18.1% and a specificity of 99.1%.²⁵ Within the same study, those aged 45–64 had an agreement of 0.49 (p<0.001), a sensitivity of 47.5%. A smaller study (n=200) of Italian women in their 50s found a kappa of 0.319 for self-reported compared with measured hypertension.²⁴ Self-measurement of BP is more accurate than clinician-measured BP for those who are hypertensive, at risk of hypertension or are pregnant, possibly because they receive support and training for correct measurement. 27-29 Self-monitoring of BP is becoming a common activity for some of these patient groups, for example, among both hypertensive and non-hypertensive pregnant women, and those who selfmonitor may have better knowledge about their BP.³⁰

Findings from a nested qualitative sample within this study reflect a difference in self-reporting BMI and BP experiences, where height and weight measurements were accessible and familiar but BP readings were not. The qualitative study showed that participants worked

[‡]Index of multiple deprivation data unavailable for 11 users.

[§]Self-reported by participant at research visit, otherwise not collected by the online service.

Table 2 Agreeme	int bet	ween self-reporte	Table 2 Agreement between self-reported and researcher-measured values	rred values				
		Prevalence of					Cohen's Kappa coefficient	Ficient
	Z	UKMEC 3 and 4 Sensitivity % (n, %) (95% CI)	Sensitivity % (95% CI)	Specificity % (95% CI)	Positive predictive value % (95% CI)	Negative predictive value % (95% CI)	Kappa coefficient (95% CI)	P value
UKMEC categorisation for BMI (1 and 2 vs 3 and 4)	365	365 5 (1.4%)	80.0 (28.4 to 99.5) %	99.4 (98.0 to 99.9) %	66.7 (22.3 to 95.7) %	99.4 (98.0 to 99.9) % 66.7 (22.3 to 95.7) % 99.7 (98.5 to 100.00) % 0.72 (0.42 to 1.00)	0.72 (0.42 to 1.00)	0.0000
Blood pressure (<140/90 vs >or= 140/90)	365	365 11 (3.0%)	9.1 (0.23 to 41.3) %	97.2 (94.9 to 98.6) % 9.1 (0.23 to 41.3) %	9.1 (0.23 to 41.3) %	97.2 (94.9 to 98.6) %	0.06 (-0.11 to 0.23)	0.1156

hard to understand and measure BP through a combination of recent/past measurements, borrowed machines, health service visits and online research. This analysis suggests the importance of the acknowledgement of work required to measure BP, evidence of credible human support and a digital interface that communicates the health benefits of accurate measurement. ¹⁵

Strengths and limitations

This is the first study of its kind to observe self-reporting of BP and BMI to obtain the COC in a young, healthy population of reproductive age. It is timely as innovative, self-care interventions for SRH become more prevalent. 31 32

We have compared self-reported and researchermeasured BP. Although, prior to contraception provision, clinicians taking single measures of BP is standard, the assumption that the measurement from the research visit reflects the true BP is problematic. BP is inherently variable, influenced by numerous extrinsic and intrinsic factors.³³ A systematic review of the sources of inaccuracy in the measurement of adult resting BP identified significant directional effects from 27 sources, resulting in a range of -23.6 to +33.0 mm Hg for systolic BP and -14.0 to +23.0 mm Hg for diastolic BP.34 While researchers employed recommended strategies to mitigate inaccuracies in BP measurement, some factors remain irremediable, for example 'white coat syndrome', whereby researcher-, or clinician-, measured BP are artificially raised due to anxiety, or natural BP variation. 35 36 Recently updated UK guidance recommends ambulatory or home BP monitoring involving multiple repeated measures over a day for ambulatory or at least 4 days for home BP monitoring to diagnose hypertension.¹³

There was potential for self-selection bias during recruitment where users who may have estimated their BP during their order might have been unwilling to participate. To mitigate this, invitation communication, while providing sufficient information on the study procedure, did not emphasise validation of measurements (online supplemental material D). The study had good uptake, with 44.1% of eligible users attending a research visit, where researchers reiterated their independence from the online service.

Almost all study participants had experience of taking COC before ordering from the online service (96.2%, 351/365), a figure that is greater than among non-responders (91.1%, 428/470, p<0.01). This suggests potential healthy user bias, in that those with more experience of COC may be more likely to agree to participate. Such experienced COC users may be less likely to have high BP or BMI, and could be more familiar with, or more aware of the importance of, strategies to obtain biometric readings for remote prescription that might be clinically appropriate.

The medium time between COC order and research visit was 20 days. This may have impacted on participants' recall of the details of recent BP measurements. This is evident in the 38 unclassifiable participant processes: 31

Table 3 Mean differences between self-reported and measured values; Pearson's correlation coefficient and Bland Altman limits of agreement

	Mea	n (SD)		Pearson's	Bland Altman	
	Self-reported values	Measured values	Mean difference (95% CI); SD	correlation coefficient	limits of agreement	
Height (m)	1.65 (0.07)	1.65 (0.06)	0.004 (0.000 to 0.008); 0.038	0.844	_	
Weight (kg)	62.7 (10.4)	64.5 (12.4)	-1.8 * (-2.4 to -1.2); 5.8	0.883	_	
Body mass index (kg/m²)	22.9 (3.6)	23.6 (4.1)	-0.70 * (-0.94 to -0.47); 2.3	0.832	- 5.2, 3.8	
Systolic blood pressure (mm Hg)	115.8 (10.4)	107.5 (9.7)	8.36* (7.1 to 9.6); 11.9	0.300	-15.4 to 32.1	
Diastolic blood pressure (mm Hg)	74.8 (8.5)	74.3 (7.4)	0.45 (-0.54 to 1.4); 9.6	0.276	-18.8, 19.7	
*P<0.05, paired t-test, difference between self-reported and measured values versus Ho: mean(diff)=0.						

participants gave the date of their most recent BP measurement between their order and visit, 7 were unclassifiable

due to limited information in their response.

There are methodological limitations that may explain the low kappa coefficient. The kappa produced, in particular for BP, should be interpreted considering the method's paradoxes and problems. The two-by-two table for BP (online supplemental material C) produced, with it's perfectly symmetrically unbalanced marginal totals, satisfies both paradoxes outlined by Feinstein and Cicchetti, which, in addition to the low prevalence of researchermeasured high BMI and BP, perhaps provides an additional factor explaining the low kappa in light of high percentage agreement.

Meaning and mechanism

Explanations for our findings include the natural variability of BP, white coat syndrome, or inaccurate

Difference between self-reported and measured BMI 10.00 15.00 45.00 Mean of self-reported and measured BM

Figure 2 Bland Altman plot of the differences between self-reported and researcher-measured body mass index (BMI) compared with the mean self-reported and researchermeasured BMI. The central line represents the mean difference between self-reported and researcher-measured BMI. The upper and lower boundaries represent the 95% limits of agreement.

self-measurement or reporting. 35 36 Although our quantitative data do not allow us to explore whether our findings are due to the natural variability of BP or to inaccurate self-measurement or reporting, our qualitative research provides some insights. 15 Participants shared both experiences of white coat syndrome at previous consultations, and, in relation to their online COC order, difficulties obtaining a new BP measurement, remembering values from a recent reading, and difficulties interpreting or uploading readings, as well as a single participant who recounted misreporting despite a known high BP.

While BP limits of agreement are comparable to biologically plausible ranges established when estimating the impact of sources of inaccuracy,³⁴ the clinically relevant factor for remote COC prescription is not the magnitude of these limits, but whether they shift BP from a noncontraindication to a contraindication. Nevertheless, at

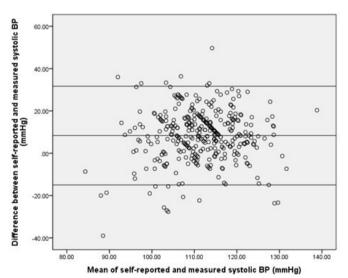


Figure 3 Bland Altman plot of the differences between selfreported and researcher-measured systolic blood pressure (BP) compared with the mean self-reported and researchermeasured systolic BP. The central line represents the mean difference between self-reported and researcher-measured systolic BP. The upper and lower boundaries represent the 95% limits of agreement.

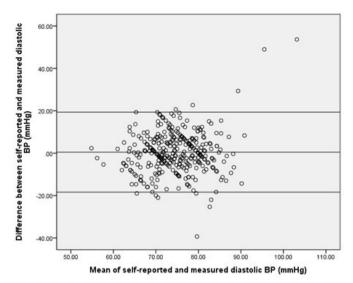


Figure 4 Bland Altman plot of the differences between self-reported and researcher-measured diastolic blood pressure (BP) compared with the mean self-reported and researcher-measured diastolic BP. The central line represents the mean difference between self-reported and researcher-measured diastolic BP. The upper and lower boundaries represent the 95% limits of agreement.

their widest, such limits would trigger clinical concern and might initiate a conversation about process and accuracy of measurement.

The difference in findings for BP and BMI might reflect differences in familiarity with their measurement. Fifty years ago, accurate equipment for measuring weight were rare in households and most people did not know their current weight. BP monitors are now transitioning from a technology predominantly available in healthcare settings to one that is increasingly available at home. Strategies to increase accuracy of reporting could focus on improving understanding of BP and access to measurement.

IMPLICATIONS AND RECOMMENDATIONS FOR ONLINE CONTRACEPTIVE SERVICES

This study's key findings, understood in the context of findings from the nested qualitative study, ¹⁵ have implications for both online and face-to-face contraceptive services. In order to maximise the benefits and minimise the risks of the online provision of COC, a self-care intervention, service providers need to take an active role in creating a 'safe and supportive enabling environment' for those seeking to obtain an online COC prescription. This includes acknowledging their responsibility in supporting users to self-report accurate biometric readings. ³¹ ³⁸

In response to the findings, in collaboration with the study team, SH:24, the service evaluated in this study, redesigned their online COC clinical pathway. This was completed through a process of user-centred design. The design process suggested innovations that include: building skills for self-monitoring in face-to-face care when BP is measured by clinicians; providing home BP

monitors with support to use them; improved online information on the importance of BP measurements and consequences of inaccurate reporting; credible clinical support as required; issuing a short supply for the first COC order with information on how to obtain a BP measurement. These strategies may improve the accuracy of BP reporting and we recommend further research to evaluate them.

CONCLUSIONS

Online contraceptive services provide a convenient alternative for oral contraception users which may improve uptake and continuation.^{5 40} Accuracy of self-reported height, weight and BP is important to ensure appropriate, safe COC prescription online, since BMI and BP may contraindicate use.^{6 7}

While self-reported BMI was found to have substantial agreement with researcher-measured BMI, self-reported BP was shown to have poor agreement with researcher-measured BP. These differences may be due to the natural variability of BP, white coat syndrome, methodological limitations associated with kappa or by inaccurate self-measurement and reporting.

As online contraceptive services are increasingly prevalent and self-measured BP has been shown to be valid in other populations, strategies to improve BP self-measurement for remote prescription of COC are needed.

Author affiliations

¹King's Centre for Global Health and Health Partnerships, King's College London Faculty of Life Sciences and Medicine, London, UK

²Department of Population Health, London School of Hygiene and Tropical Medicine Faculty of Epidemiology and Population Health, London, UK

³Sexual Health, King's College Hospital, London, UK

⁴Clinical and Evaluation, SH:24 CIC, London, UK

Acknowledgements We thank all users of the online service who took part in this study. We thank SH:24 for collaborating on the project, in particular the clinical team, designers and data analyst at the online service for their support with recruitment and data collection.

Contributors HM contributed to data collection, led the data analysis, and drafted the manuscript. AM contributed to data collection and data analysis and commented on the manuscript. CF and JS contributed to the conception and design of the study, contributed to data analysis and commented on the manuscript. RB contributed to data collection and commented on the manuscript. PB, Principal Investigator, responsible for the work and conduct of the study, led the conception and design of the study, oversaw data collection, contributed to data analysis and commented on the manuscript.

Funding This report is independent research funded by the National Institute for Health Research (Research for Patient Benefit Programme, PB-PG-0815-20009).

Disclaimer The views expressed in this publication are those of the author(s) and not necessarily those of the NIHR or the Department for Health and Social Care. The sponsor, King's College Hospital, was not involved in study design, data collection, analysis, or interpretation of data.

Competing interests Since completion of this study, HM has worked at the online service on a different research project. PB is clinical director of the online service studied and is one of the prescribers within this service. AM has also been employed by the online service as a bank clinical support midwife. This work is part of a process of research on innovation at SH:24 where all innovation is the subject of research to ensure that learning is shared widely. SH:24 is a 'not for profit' organisation that provides health services to the National Health Service and



sharing learning through innovation and research is one of the principles of the organisation.

Patient and public involvement Patients and/or the public were involved in the design, or conduct, or reporting, or dissemination plans of this research. Refer to the Methods section for further details.

Patient consent for publication Consent obtained directly from patient(s)

Ethics approval This study involves human participants and was approved by The East Midlands – Leicester Research Ethics Committee granted ethical approval to the project, 'Evaluation of online provision of oral contraceptives to measure: accuracy of self-reported height, weight and blood pressure; essential information transfer and user experience', on 6 June 2017. The reference for the ethical approval is 17/EM/0181. Participants gave informed consent to participate in the study before taking part.

Provenance and peer review Not commissioned; externally peer reviewed.

Data availability statement Data are available upon reasonable request. The anonymised dataset is available from the authors on request.

Supplemental material This content has been supplied by the author(s). It has not been vetted by BMJ Publishing Group Limited (BMJ) and may not have been peer-reviewed. Any opinions or recommendations discussed are solely those of the author(s) and are not endorsed by BMJ. BMJ disclaims all liability and responsibility arising from any reliance placed on the content. Where the content includes any translated material, BMJ does not warrant the accuracy and reliability of the translations (including but not limited to local regulations, clinical guidelines, terminology, drug names and drug dosages), and is not responsible for any error and/or omissions arising from translation and adaptation or otherwise.

Open access This is an open access article distributed in accordance with the Creative Commons Attribution 4.0 Unported (CC BY 4.0) license, which permits others to copy, redistribute, remix, transform and build upon this work for any purpose, provided the original work is properly cited, a link to the licence is given, and indication of whether changes were made. See: https://creativecommons.org/licenses/by/4.0/.

ORCID iDs

Hannah McCulloch http://orcid.org/0000-0001-5006-967X Alessandra Morelli http://orcid.org/0000-0002-9803-2136 Riley Botelle http://orcid.org/0000-0002-3052-5698 Paula Baraitser http://orcid.org/0000-0002-3354-6494

REFERENCES

- 1 French RS, Gibson L, Geary R. Changes in the prevalence and profile of users of contraception in Britain 2000–2010: evidence from two national surveys of sexual attitudes and lifestyles. BMJ Sex Reprod Health 2020
- 2 Royal College of Obstetricians and Gynaecologists. Better for Women: Improving the health and wellbeing of girls and women [Internet], 2019. Available: https://www.rcog.org.uk/en/news/ campaigns-and-opinions/better-for-women/
- 3 Wilson E, Baraitser P, Free C. Does internet-accessed STI (e-STI) testing increase testing uptake for Chlamydia and other STIs among a young population who have never tested? secondary analyses of data from a randomised controlled trial. Sex Transm Infect [Internet]. 2019.
- 4 Wilson E, Free C, Morris TP, et al. Internet-accessed sexually transmitted infection (e-STI) testing and results service: a randomised, single-blind, controlled trial. PLoS Med 2017;14:e1002479.
- 5 Rezel-Potts E, Free C, Syred J, et al. Expanding choice through online contraception: a theory of change to inform service development and evaluation. BMJ Sex Reprod Health 2020;46:108-115
- 6 Faculty of Sexual and Reproductive Healthcare. Uk medical eligibility criteria for contraceptive use: UKMEC 2016, 2019.
- 7 World Health Organisation. Medical Eligibility Criteria for Contraceptive Use [Internet], 2015. Available: https://www.who.int/ reproductivehealth/publications/family_planning/Ex-Summ-MEC-5/ en/
- 8 SH:24. Programme overview [Internet]. Available: https://sh24.org.uk/
- 9 Public Health England. Sexual and Reproductive Health Profiles [Internet], 2020. Available: https://fingertips.phe.org.uk/profile/ sexualhealth/data#page/0/gid/8000057/pat/6/par/E12000007/ati/ 102/are/E09000028 [Accessed 04 Mar 2020].

- 10 Lambeth Southwark and Lewisham Public Health Departments. Lambeth, Southwark and Lewisham Sexual and Reproductive Health Strategy 2019–24 [Internet]. London, 2019. https://www.lambeth.gov. uk/sites/default/files/yh-lsl-sexual-health-strategy_0.pdf
- 11 General Medical Council. Good practice in prescribing and managing medicines and devices [Internet], 2013. https://www.gmc-uk.org/ Prescribing_guidance.pdf_59055247.pdf
- 12 Topouchian J, Agnoletti D, Blacher J, et al. Validation of four devices: Omron M6 comfort, Omron HEM-7420, Withings BP-800, and Polygreen KP-7670 for home blood pressure measurement according to the European Society of hypertension international protocol. Vasc Health Risk Manag 2014;10:33–44.
- 13 National Institute for Health and Care Excellence. Hypertension in adults: diagnosis and management [Internet], 2022. https://www.nice. org.uk/guidance/ng136
- 14 Sim J, Wright CC. The kappa statistic in reliability studies: use, interpretation, and sample size requirements. *Phys Ther* 2005;85:257–68.
- 15 Baraitser P, McCulloch H, Morelli A, et al. How do users of a 'digital-only' contraceptive service provide biometric measurements and what does this teach us about safe and effective online care? A qualitative interview study. BMJ Open 2020;10:e037851.
- 16 Faculty of Sexual & Reproductive Healthcare (FSRH). Collaboration, Choice, Care: The Contraception Priority Setting Partnership (PSP) [Internet], 2018. Available: https://www.fsrh.org/documents/fsrh-contraception-psp-report-2018-jla/ [Accessed 29 Jun 2021].
- 17 Giavarina D. Understanding Bland Altman analysis. Biochem Med 2015;25:141–51.
- 18 Davies A, Wellard-Cole L, Rangan A, et al. Validity of self-reported weight and height for BMI classification: a cross-sectional study among young adults. Nutr. 2020;71:110622.
- 19 Dahl AK, Hassing LB, Fransson EI, et al. Agreement between selfreported and measured height, weight and body mass index in old age--a longitudinal study with 20 years of follow-up. Age Ageing 2010;39:445–51.
- 20 Tuomela J, Kaprio J, Sipilä PN, et al. Accuracy of self-reported anthropometric measures - Findings from the Finnish Twin Study. Obes Res Clin Pract 2019;13:522–8.
- 21 Murphy G, Snetselaar L, Myers E, et al. Self-Reported health parameters compared with clinician measurements: methods in practice-based research. J Public Health Manag Pract 2014;20:513–22.
- 22 Olfert MD, Barr ML, Charlier CM, et al. Self-Reported vs. measured height, weight, and BMI in young adults. Int J Environ Res Public Health 2018;15:2216.
- 23 Kee CC, Lim KH, Sumarni MG, et al. Validity of self-reported weight and height: a cross-sectional study among Malaysian adolescents. BMC Med Res Methodol 2017;17:85.
- 24 Villarini M, Acito M, Gianfredi V, et al. Validation of self-reported anthropometric measures and body mass index in a Subcohort of the DianaWeb population study. Clin Breast Cancer 2019;19:e511–8.
- 25 Taylor A, Dal Grande E, Gill T, et al. Comparing self-reported and measured high blood pressure and high cholesterol status using data from a large representative cohort study. Aust N Z J Public Health 2010;34:394–400.
- 26 Ning M, Zhang Q, Yang M. Comparison of self-reported and biomedical data on hypertension and diabetes: findings from the China health and retirement longitudinal study (CHARLS). BMJ Open 2016;6:e009836.
- 27 McManus RJ, Wood S, Bray EP, et al. Self-Monitoring in hypertension: a web-based survey of primary care physicians. J Hum Hypertens 2014;28:123–7.
- 28 Hinton L, Tucker KL, Greenfield SM, et al. Blood pressure self-monitoring in pregnancy (BuMP) feasibility study; a qualitative analysis of women's experiences of self-monitoring. BMC Pregnancy Childbirth 2017;17.
- 29 Tucker KL, Taylor KS, Crawford C, et al. Blood pressure self-monitoring in pregnancy: examining feasibility in a prospective cohort study. BMC Pregnancy Childbirth 2017;17:442.
- 30 Tucker KL, Hodgkinson J, Wilson HM, et al. Current prevalence of self-monitoring of blood pressure during pregnancy: the bump survey. J Hypertens 2021;39:994–1001.
- 31 Narasimhan M, Allotey P, Hardon A. Self care interventions to advance health and wellbeing: a conceptual framework to inform normative guidance. *BMJ* 2019;365:l688.
- World Health Organization (WHO). Who consolidated guideline on self-care interventions for health: sexual and reproductive health and rights, 2020. Available: https://apps.who.int/iris/bitstream/handle/ 10665/325480/9789241550550-eng.pdf?ua=1
- 33 Pickering TG. Blood pressure variability and ambulatory monitoring. Curr Opin Nephrol Hypertens 1993;2:380–94.

BMJ Open: first published as 10.1136/bmjopen-2021-054981 on 24 May 2022. Downloaded from http://bmjopen.bmj.com/ on July 13, 2022 at London School of Hygiene and Tropical Medicine. Protected by copyright.

- 34 Kallioinen N, Hill A, Horswill MS, et al. Sources of inaccuracy in the measurement of adult patients' resting blood pressure in clinical settings: a systematic review. J Hypertens 2017;35:421–41.
- 35 McGrath BP. Ambulatory blood pressure monitoring and white coat hypertension: saving costs. *Med J Aust* 2002;176:571–2.
- 36 Turner MJ, van Schalkwyk JM. Blood pressure variability causes spurious identification of hypertension in clinical studies: a computer simulation study. *Am J Hypertens* 2008;21:85–91.
- 37 Feinstein AR, Cicchetti DV. High agreement but low kappa: I. The problems of two paradoxes. J Clin Epidemiol 1990;43:543–9.
- 38 Ferguson L, Fried S, Matsaseng T, et al. Human rights and legal dimensions of self care interventions for sexual and reproductive health. BMJ 2019;365:l1941.
- 39 Baraitser P, McCulloch H, Shather Z, et al. Supporting blood pressure measurement prior to online prescription of the combined oral contraceptive. BMJ Sex Reprod Health 2021;47:157–8.
- 40 Rezel-Potts E, Palmer MJ, Free C, et al. A cohort study of the service-users of online contraception. BMJ Sex Reprod Health 2020;46:287–93.

Supplementary material

A. Process of BP measurement and examples from free text answers

Process of blood pressure	Example
measurement	
Unclassifiable	 I have a blood pressure monitor at home (date given between order and research visit) "My blood pressure was measured by a colleague at work (12 days before order) "[South East London Clinic] (date given between order and research visit)" "I have a nurse at my office that offer blood pressure testing so I used the facilities provided to check (date given between order and research visit)"
	- "I visited the pharmacy stand in boots. They took me to a private room and took my blood pressure for me (date given between order and research visit)"
Clinically appropriate	 "From my GP when I was first prescribed the pill (3 months before order)" "The nurse in the clinic took my blood pressure (same day as order)" "Inherited blood pressure machine from relative with long term illness who no longer needed it. Used this at home to obtain measure (4 days before order) "I visited my aunts house to get my blood pressure reading since she has a machine at home (day before order) "I went to my local pharmacy where they had a self checker machine that calculated my blood pressure, weight and height (same day as order)"
Clinically inappropriate	 "At the GP before getting a repeat prescription of the pill, which was measured normally (18 months before order)" "A bupa nurse came into my place of work and offered a health check. My blood pressure was taken there (2 years before order) "I looked up what a healthy blood pressure would be on NHS website and put in that blood pressure when on the sh:24 website" "Estimated. Had a blood pressure machine but feel I did not use it correctly" "Googled healthy blood pressure"

B. Self-reported and researcher-measured BMI

		Measured BMI		
		UKMEC 1&2	UKMEC 3&4	Total
		<35.0 kg/m	> or= 35 kg/m	
Self-	UKMEC 1&2	358	1	359
reported	<35.0 kg/m			
вмі	UKMEC 3&4	2	4	6
	> or= 35 kg/m			
	Total	360	5	365

C. Self-reported and researcher-measured BP

		Researcher-meas	ured blood pressure (mml	Hg)
		< 140/90	> or = 140/90	Total
Self-	<140/90	344	10	354
reported blood	> or= 140/90	10	1	11
pressure (mmHg)	Total	354	11	365

D. SMS invitation message

"Hello. SH:24 are working with King's College Hospital to improve contraception services. King's would like to invite you to take part in their research - they will thank you for your time with £45. The research would involve meeting a member of the King's team to allow them to check your height, weight and blood pressure. You will also be asked to complete a short questionnaire (this should take no more than 40 mins in total). Text back NO if you don't want to receive a call back from the King's research team. Thanks, SH:24"