#### Incidence of retinoblastoma has increased: results from 40 European countries

2

1

- 3 Andrew W Stacey, MD<sup>1</sup>, Richard Bowman, FRCOphth<sup>2,3</sup>, Allen Foster, FRCOphth<sup>2</sup>, Tero T. Kivelä,
- 4 MD<sup>4</sup>, Francis L Munier, MD<sup>5</sup>, Nathalie Cassoux, MD, PhD<sup>6</sup>, Ido Didi Fabian, MD<sup>2,7</sup> for the Global
- 5 Retinoblastoma Study Group
- 6 Global Retinoblastoma Study Group
- 7 Lamis Al Harby, MD<sup>8</sup>, Silvia Alarcón Portabella, MD<sup>9</sup>, Donjeta B Alia, MD<sup>10</sup>, Charlotta All-
- 8 Eriksson, MD, PhD<sup>11</sup>, Romanzo Antonino, MD<sup>12</sup>, Nicholas J Astbury, FRCS FRCOphth<sup>2</sup>, Julia
- 9 Balaguer, MD, PhD<sup>13</sup>, Walentyna Balwierz, MD<sup>14</sup>, Honorio Barranco, MD, PhD<sup>13</sup>, Covadonga
- 10 Bascaran, MD MSc<sup>2</sup>, Maja Beck Popovic, MD<sup>15</sup>, Eva M Biewald, MD<sup>16</sup>, Nadia Bobrova, MD<sup>17</sup>,
- Norbert Bornfeld, MD<sup>16</sup>, Bénédicte G Brichard, MD, PhD<sup>18</sup>, Sharon Blum, MD<sup>7</sup>, Michael Capra,
- 12 FRCPI<sup>19</sup>, Guilherme Castela, MD<sup>20</sup>, Jaume Català-Mora, MD, PhD<sup>21</sup>, Guillermo L Chantada, MD<sup>21</sup>,
- Violeta S Chernodrinska, MD, PhD<sup>22</sup>, Krzysztof Cieslik, MD<sup>23</sup>, Codruta Comsa, MD<sup>24</sup>, Maria G
- 14 Correa Llano, MD<sup>21</sup>, Monika Csóka, MD, PhD<sup>25</sup>, Patrick De Potter, MD, PhD<sup>18</sup>, Laurence
- Desjardins, MD<sup>26</sup>, Monica D Dragomir, MD, PhD<sup>24</sup>, Ana Fernández-Teijeiro, MD, PhD<sup>27</sup>, David
- García Aldana, MD<sup>28</sup>, Pernille A Gregersen, MD<sup>29</sup>, Nir Gomel, MD<sup>30</sup>, Theodora Hadjistilianou,
- 17 MD<sup>31</sup>, Stanislava Hederova, MD<sup>32</sup>, Marlies Hummlen, MD<sup>33</sup>, Kristina Husakova, MD<sup>32</sup>, Russo
- 18 Ida, MD<sup>12</sup>, Vesna R Ilic, MD<sup>34</sup>, Helen Jenkinson, MD, PhD<sup>35</sup>, Noa Kapelushnik, MD<sup>7</sup>, Tamar
- 19 Kardava, PhD<sup>36</sup>, Naama Keren-Froim, B.Med.Sc.<sup>37</sup>, Tomas Kepak, MD<sup>38</sup>, Zaza Khotenashvili,
- 20 MD<sup>36</sup>, Artur Klett, MD, PhD<sup>39</sup>, Dalia Krivaitiene, MD, PhD<sup>40</sup>, Slobodanka Latinović, MD, PhD<sup>41</sup>,
- 21 Livia Lumbroso, MD<sup>26</sup>, Lesia Lysytsia, MD<sup>42</sup>, Erika Maka, MD<sup>25</sup>, Nieves Martín Begue, MD, PhD<sup>9</sup>,
- 22 Edoardo Midena, MD, PhD<sup>43</sup>, Annette C Moll, MD, PhD<sup>44</sup>, Gabriela Murgoi, MD<sup>24</sup>, Larisa
- Naumenko, , MD, PhD<sup>45</sup>, Vladimir Neroev, MD, PhD<sup>46</sup>, Marina Nikitovic, MD, PhD<sup>34</sup>, Andrzej
- Olechowski, MD<sup>23</sup>, Ruzanna Papyan, MD<sup>47</sup>, Raffaele Parrozzani, MD, PhD<sup>43</sup>, Manoj V Parulekar,
- 25 MS, FRCOphth<sup>35</sup>, Katarzyna Pawinska-Wasikowska, MD, PhD<sup>14</sup>, Sanja Perić, MD, PhD<sup>48</sup>, Pavel
- Pochop, MD, PhD<sup>49</sup>, Vladimir G Polyakov, MD<sup>50</sup>, M. Ashwin Reddy, FRCOphth<sup>51</sup>, Petra Ritter-
- 27 Sovinz, MD<sup>52</sup>, Svetlana Saakyan, MD, PhD<sup>46</sup>, Mandeep S Sagoo, FRCS (Ed)<sup>53</sup>, Sonsoles San
- 28 Román Pacheco, MD<sup>54</sup>, Stefan Seregard, MD, PhD<sup>11</sup>, Sónia Silva, MD<sup>20</sup>, Tetyana Sorochynska,
- MD, PhD<sup>17</sup>, Christina Stathopoulos, MD<sup>6</sup>, Branka Stirn Kranjc, MD, PhD<sup>55</sup>, Karel Svojgr, MD,
- PhD<sup>56</sup>, Gevorg Tamamyan, MD, PhD<sup>47</sup>, Alketa Tandili, MD, PhD<sup>10</sup>, Bekim Tateshi, MD, PhD<sup>57</sup>,
- Manca Tekavcic Pompe, MD, PhD<sup>55</sup>, Steen F Urbak, MD, PhD<sup>58</sup>, Tatiana L Ushakova, MD<sup>50</sup>,
- 32 Sandra Valeina, MD<sup>59</sup>, Milo van Hoefen Wijsard, MD<sup>44</sup>, Nevyana V Veleva-Krasteva, MD, PhD<sup>22</sup>,
- 33 Maris Viksnins, MD<sup>59</sup>, Werner Wackernagel, MD<sup>60</sup>, Charlotte Wolley Dod, MD<sup>9</sup>, Vera A
- Yarovaya, MD<sup>61</sup>, Andrey A Yarovoy, MD, PhD<sup>61</sup>, Katsiaryna Zhilyaeva, MD<sup>45</sup>, Marcia Zondervan,
- 35 MBA<sup>2</sup>

36

37

### Affiliations:

```
<sup>1</sup>Department of Ophthalmology, University of Washington, Seattle, WA, US, <sup>2</sup>International
```

- 39 Centre for Eye Health, London School of Hygiene & Tropical Medicine, London,
- 40 UK, <sup>3</sup>Ophthalmology Department, Great Ormond Street Children's Hospital, London, UK, <sup>4</sup>Ocular
- 41 Oncology Service, Department of Ophthalmology, University of Helsinki and Helsinki University
- 42 Hospital, Helsinki, Finland, <sup>5</sup>Jules-Gonin Eye Hospital, Fondation Asile de Aveugles, University of
- Lausanne, Lausanne, Switzerland, <sup>6</sup>Institut curie, université de Paris medicine Paris V Descartes,
- Paris, France, <sup>7</sup>Goldschleger Eye Institute, Sheba Medical Center, Tel Hashomer, Tel-Aviv
- 45 University, Tel-Aviv, Israel 8The Royal London Hospital, Barts Health NHS Trust, and Moorfields
- 46 Eye Hospital NHS Foundation Trust, London, UK, <sup>9</sup>Department of Pediatric Ophthalmology,
- 47 Hospital Vall d'Hebron, Barcelona, Spain, <sup>10</sup>University Hospital Centre "Mother Theresa", Tirana,
- 48 Albania, <sup>11</sup>St Erik Eye Hospital, Stockholn, Sweden, <sup>12</sup>Bambino Gesù IRCCS Children's Hospital,
- 49 Rome, Italy, <sup>13</sup>Pediatric Oncology Unit, Hospital Universitario y Politécnico La Fe, Valencia,
- 50 Spain, <sup>14</sup>Institute of Pediatrics, Jagiellonian University Medical College, Childrens University
- Hospital of Krakow, Krakow, Poland, <sup>15</sup>Unit of Pediatric Hematology-Oncology, University
- Hospital CHUV, Lausanne, Switzerland, <sup>16</sup>University Hospital Essen, Department of
- Ophthalmology, University Duisburg-Essen, Essen, Germany, <sup>17</sup>The Filatov Institute of Eye
- diseases and Tissue Therapy, Odessa, Ukraine, <sup>18</sup>Cliniques Universitaires Saint-Luc, Brussel,
- 55 Belgium, <sup>19</sup>Our Lady's Children's Hospital, Dublin, Ireland, <sup>20</sup>Centro Hospital Universitário de
- 56 Coimbra, University of Coimbra, Coimbra, Portugal, <sup>21</sup>Hospital Sant Joan de Déu, Barcelona,
- 57 Spain, <sup>22</sup>Eye Clinic, University Hospital "Alexandrovska", Department of Ophthalmology,
- Medical University, Sofia, Bulgaria, <sup>23</sup>Department of Ophthalmology, The Children's Memorial
- Health Institute, Warsaw, Poland, <sup>24</sup>Oncology Institute "Prof. Dr. Al. Trestioreanu" Bucharest,
- Romania, <sup>25</sup>Semmelweis University Budapest, Budapest, Hungary, <sup>26</sup>Institut curie, Paris, France,
- 61 <sup>27</sup>Hospital Universitario Virgen Macarena, Sevilla, Spain, <sup>28</sup>Servicio Andaluz de Salud (SAS),
- 62 Sevilla, Spain, <sup>29</sup>Department of Clinical Genetics, and Centre for Rare Disorders, Aarhus
- 63 University Hopspital, Aarhus, Denmark, <sup>30</sup>Division of Ophthalmology, Tel Aviv Sourasky Medical
- 64 Center, Sackler Faculty of Medicine, Tel-Aviv University, Tel-Aviv, Israel, <sup>31</sup>Retinoblastoma
- referral center, University of Siena, Siena, Italy, <sup>32</sup>University Childrens' Hospital, Bratislava,
- 66 Slovakia, <sup>33</sup>Eye Department, Oslo university hospital, Oslo, Norway, <sup>34</sup>Institute for Oncology and
- 67 Radiology, Belgrade, Serbia, <sup>35</sup>Birmingham Children's Hospital Eye Department, Birmingham
- 68 Women's and Children's NHS Foundation Trust, Birmingham, UK, <sup>36</sup>Ophthalmology Department,
- 69 Central Children's Hospital of Georgia, Tbilisi, Georgia, <sup>37</sup>Sackler Faculty of Medicine, Tel-Aviv
- 70 University, Tel-Aviv, Israel, <sup>38</sup>University Hospital Brno, Masaryk University and ICRC/St. Anna
- 71 University Hospital, Brno, Czech Republic, <sup>39</sup>East Tallinn Central Hospital, Tallinn, Estonia,
- 72 <sup>40</sup>Chidren's Ophthalmology Department, Chidren's Hospital of Vilnius, University Hospital
- 73 Santaros Clinic, Vilnius, Lithuania, <sup>41</sup>Clinical Center Of Vojvodina University Eye Clinic, Eye
- Research Foundation Vidar Latinović, Novi Sad, Serbia, <sup>42</sup>The Okhmatdyt National Children's
- Hospital, Kiev, Ukraine, <sup>43</sup>Department of Ophthalmology, University of Padova, Padova, Italy,
- 76 <sup>44</sup>Department of Ophthalmology, Amsterdam UMC, Vrije Universiteit Amsterdam, Cancer
- 77 Center Amsterdam, Amsterdam, Netherlands, <sup>45</sup>N.N. Alexandrov National Cancer Centre of
- 78 Belarus, Minsk, Belarus, <sup>46</sup>Moscow Helmholtz Research Institute of Eye Diseases, Moscow,

```
Russia, <sup>47</sup>Yerevan State Medical University, Department of Oncology and Pediatric Cancer and
 79
       Blood Disorders Center of Armenia, Hematology Center after R.H. Yeolyan, Yerevan, Armenia,
 80
       <sup>48</sup>University Hospital Centre Zagreb, Zagreb, Croatia, <sup>49</sup>Department of Ophthalmology for
 81
       Children and Adults, 2nd Faculty of Medicine, Charles University in Prague and Motol University
 82
 83
       Hospital, Prague, Czech Republic, <sup>50</sup>Head and Neck Tumors Department, SRI of Pediatric
 84
       Oncology and Hematology of N.N. Blokhin National Medical Research Center of Oncology of
       Russian Federation, and Medical Academy of Postgraduate Education, Moscow, Russia, 51The
 85
       Royal London Hospital, Barts Health NHS Trust, and Moorfields Eye Hospital NHS Foundation
 86
       Trust, London, UK, <sup>52</sup>Department of Pediatrics and Adolescent Medicine, Division of Pediatric
 87
       Hematology/Oncology, Medical University of Graz, Graz, Austria, 53NIHR Biomedical Research
 88
       Centre for Ophthalmology at Moorfields Eye Hospital and UCL Institute of Ophthalmology and
 89
       London Retinoblastoma Service, Royal London Hospital, London, UK, <sup>54</sup>Pediatric Hemato-
 90
       Oncology, Hospital Universitario Infantil La Paz, Madrid, Spain, <sup>55</sup>Univ. Medical Centre Ljubljana,
91
       Univ. Eye Hospital Ljubljana, Ljubljana, Slovenia, <sup>56</sup>Department of Pediatric Hematology and
92
       Oncology, 2nd Faculty of Medicine, Charles University in Prague and Motol University Hospital,
93
       Prague, Czech Republic, <sup>57</sup>University Eye Clinic, Skopje, Macedonia, <sup>58</sup>Department of
 94
       ophthalmology, Aarhus University Hospital, Aarhus, Denmark, <sup>59</sup>Children's Clinical University
 95
       Hospital, Riga, Latvia, <sup>60</sup>Department of Ophthalmology, Medical University Graz, Graz, Austria,
 96
 97
       <sup>61</sup>S.Fyodorov Eve Microsurgery Federal State Institution, Moscow, Russia
 98
99
100
       Funding Support: None
101
       No conflicting relationship exists for any author
102
103
       Word Count: 991
       Running Head: The incidence of retinoblastoma in Europe
104
       Key Words: Retinoblastoma, Incidence, Genetic, Familial, Fitness
105
106
       Correspondence to:
107
       Andrew W. Stacey MD
108
       Department of Ophthalmology
109
110
       University of Washington
111
       Seattle, Washington, USA
112
       Email: awstacey@uw.edu
       Phone: +1 206 744 3225
113
```

## Report

Retinoblastoma is the most common intraocular malignancy. Its incidence has been reported between 1 case in 15,000 – 18,000 live births, or about 12, 6, or 4 cases per 1 million children under the age of 5, 10, or 15 years, respectively. <sup>1,2</sup> The aim of this study was to estimate the incidence of retinoblastoma across European countries within a one-year time frame. Data were collected through an international, multicenter, one-year cross-sectional analysis that has been previously described in detail.<sup>3</sup> Briefly, retinoblastoma treatment centers reported all new cases of retinoblastoma that were diagnosed between January 2017 and December 2017. The final analysis involved only those countries who described their data as "likely complete".

Two methods were used to estimate the incidence rate of retinoblastoma, the "live-birth" method and the "age-cohort". Country population estimates and birth rates were retrieved from the World Bank Population Prospects and the United Nations database for 2017.

127 The formula used to calculate the live-birth incidence rate in each country was:

Incidence (livebirth) = 
$$\frac{\# Retinoblastoma\ cases\ in\ 2017}{Population\ in\ 2017\ \times Crude\ Birth\ Rate\ in\ 2017}$$

The formula used to calculate the age-cohort incidence rate (per 1 million children aged <5 years) is shown below:

Incidence (agecohort) = 
$$\frac{\# Retinoblastoma\ cases\ in\ 2017}{Population\ Estimate\ age\ < 5\ years\ in\ 2017} \times 1\ Million$$

Bootstrap sampling was used to estimate the distribution of each incidence rate. Linear regression analysis was conducted to identify factors that may affect the country-level incidence rate, including the following variables: age at diagnosis, proportion of bilateral cases, proportion of familial cases, proportion male, and per capita gross domestic product (GDP) for the year 2017 (World Bank database). Summary data were calculated for each country and European region (North, South, East, West). An alpha level of 0.05 was used. From the original 40 countries (with 517 retinoblastoma patients), 24 countries were identified as representing "likely complete" national-level data, and all 294 patients from these 24 countries were included in the analysis (**Table 1**). The number of live births for the year 2017 was calculated for each country and region (Table 1). The combined data resulted in a live-birth incidence rate of 1 in 13,915 (CI: 12,315 - 15,150), or 7.2 per 100,000, live births in Europe. The analysis was repeated with the United Nations population data and similar outcomes were seen for each country and overall (1 in 13,844 live births, CI: 12,309 - 15,083). The highest live-birth incidence was seen in Northern Europe (1 in 12,907 live births) whereas the lowest incidence rate was seen in Southern Europe (1 in 17,177 live births, map in Figure 1, available at www.aaojournal.org). The combined age-cohort incidence rate was 14.1 per million children <5 years old (CI: 12.9 -15.9), and 4.6 per million children <15 years old (CI: 4.1 – 5.2, **Table 1**). The age-cohort results were used in a linear regression analysis (full details in Table 2, available at www.aaojournal.org). There was no significant relationship between incidence rate and country GDP. The only variable that resulted in a significant association with incidence rate was

133

134

135

136

137

138

139

140

141

142

143

144

145

146

147

148

149

150

151

152

the proportion of familial cases (p=0.002), which showed an increasing relationship between the proportion of familial cases presenting and the incidence rate within that country. A similar trend was present for the countries grouped by region (scatter plots demonstrated in **Figure 2**, **available at www.aaojournal.org**).

The incidence rates calculated in this study – 1 in 13,844 live births or 14.1 and 4.6 per 1 million children under age 5 and 15 years, respectively – are higher than those previously reported.

While some studies have suggested stable incidence rates over many years through the early 2000s, <sup>1,2,4</sup> recent national data from Finland documented an increase from approximately 1 in 16,700 to 1 in 12,500 live births from 1990 to 2014. The increase in Finland was not evident when familial retinoblastoma was excluded. Our study supports the conclusion that, even wider in Europe, the incidence of retinoblastoma has increased in recent decades because of an increasing number of familial patients.

Improvements in treatments in higher income countries are leading to less visual impairment<sup>6</sup>, better eye preservation, and better survival. This has led to a reduction in the coefficient of selection, increased fitness, and an increased percentage of familial retinoblastoma in high-income countries.<sup>3</sup> As the percentage of familial cases increases, the overall incidence of retinoblastoma should increase. The results of this study document this increase throughout Europe.

One important finding from these data comes from two large countries included in the study whose completeness could not be verified: Italy and Germany. These countries reported high numbers of cases with the combined incidence for Italy (31 cases) and Germany (65 cases),

corresponding to 1 in 12,900 live births. If the data from the two largest countries with potential missing data were included in the study, they would further support the higher than previously reported incidence rate estimate, even though their results may be underestimates of their true incidence rates. In this study, Russia was the country with the largest number of patients (84) that was not included in the main analysis, but those data are known to be incomplete due to non-participation of some centers outside the capital, Moscow.

Limitations of this study include its method of data collection and its short duration. The latter limitation introduces bias and variability into the results, because the incidence rate of this rare cancer is not constant from one year to the next. However, the number of new cases used for this analysis (294 patients from 24 countries) is robust and larger than the number used for the recent 50 year-long analysis of incidence in Finland (213 patients) and 40 year-long analysis in

## **Conclusion:**

Sweden (291 patients).<sup>2,5</sup>

Current data from European countries demonstrate a higher estimate of the incidence of retinoblastoma than what has been reported for previous time periods. The incidence of retinoblastoma has likely increased because of improved survival, reproductive capabilities, and confidence of survivors of heritable retinoblastoma. To the best of our knowledge, the increased frequency of carriers of germline *RB1* pathogenic variants in Europe illustrates for the first time the selection relaxation effect of therapeutic intervention for a lethal disorder, after only a few generations.

#### References

- 1. Broaddus E, Topham A, Singh AD. Incidence of retinoblastoma in the USA: 1975–2004. Br J
- 198 Ophthalmol 2009;93:21–23.
- 2. Seregard S, Lundell G, Svedberg H, Kivelä T. Incidence of retinoblastoma from 1958 to 1998 in
- Northern Europe: Advantages of birth cohort analysis. Ophthalmology 2004;111:1228–1232.
- 3. Fabian ID, Abdallah E, Abdullahi SU, et al. Global Retinoblastoma Presentation and Analysis
- by National Income Level. JAMA Oncol 2020. Available at:
- 203 https://jamanetwork.com/journals/jamaoncology/fullarticle/2761957 [Accessed March 5,
- 204 2020].
- 4. MacCarthy A, Birch JM, Draper GJ, et al. Retinoblastoma in Great Britain 1963-2002. Br J
- 206 Ophthalmol 2009;93:33-37.
- 5. Nummi K, Kivelä TT. Retinoblastoma in Finland, 1964-2014: incidence and survival. Br J
- 208 Ophthalmol 2020.
- 6. Stacey AW, Clarke B, Moraitis C, et al. The Incidence of Binocular Visual Impairment and
- 210 Blindness in Children with Bilateral Retinoblastoma. Ocul Oncol Pathol 2019;5:1–7.

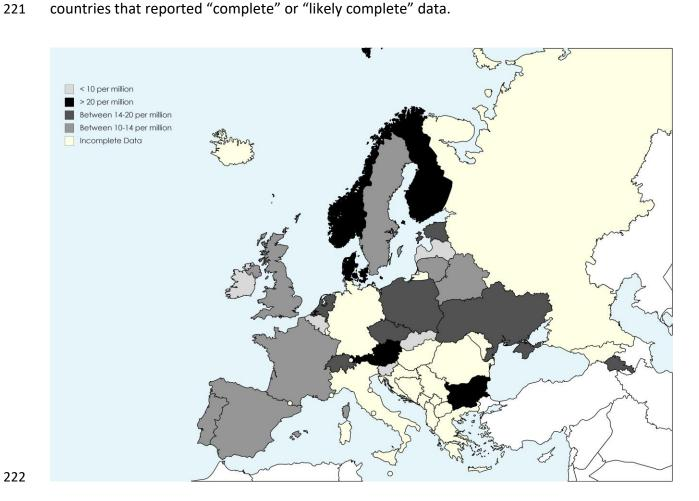
East         Bulgaria         7         63684         9098         9087         22.4         10.7           Poland         28         402533         14376         13385         15.5         5.0           Armenia         3         42105         14035         13902         14.1         5.0           Czech Republic         8         114420         14302         13901         15.0         4.9           Ukraine         34         421413         12394         12569         14.7         4.9           Belarus         6         102581         17097         18648         10.4         4.8           Slovakia         2         58200         29100         28544         7.2         2.4           Georgia         2         -         -         -         -         -         -           Hungary         5         -         -         -         -         -         -         -           Hungary         5         -         -         -         -         -         -         -         -         -         -         -         -         -         -         -         -         -         -         - <th>Incidence per million children &lt;15 years (WORLD BANK)</th> <th>Incidence per million children age &lt;15 years (United Nations)</th> <th>Incidence per million children age &lt;5 years (United Nations)</th> <th>Live birth per one new diagnosis (United Nations)</th> <th>Live births per one new diagnosis (World Bank)</th> <th>Calculated births (World Bank)</th> <th>New patients reported in 2017</th> <th>Country</th> <th>European Region</th>	Incidence per million children <15 years (WORLD BANK)	Incidence per million children age <15 years (United Nations)	Incidence per million children age <5 years (United Nations)	Live birth per one new diagnosis (United Nations)	Live births per one new diagnosis (World Bank)	Calculated births (World Bank)	New patients reported in 2017	Country	European Region
Armenia   3   42105   14035   13902   14.1   5.0	10.8	10.7	22.4	9087	9098	63684	7	Bulgaria	East
Czech Republic         8         114420         14302         13901         15.0         4.9           Ukraine         34         421413         12394         12569         14.7         4.9           Belarus         6         102581         179970         18648         10.4         3.8           Slovakia         2         58200         2910         28544         7.2         2.4           Georgia         2         58200         2910         28544         7.2         2.4           Moldova         3         -         -         -         -         -         -           Romania         8         -         -         -         -         -         -           Russian Federation         84         -         -         -         -         -         -           Russian Federation         84         -         -         -         -         -         -         -         -         -         -         -         -         -         -         -         -         -         -         -         -         -         -         -         -         -         -         -         -         -	5.0	5.0	15.5	13385	14376	402533	28	Poland	
	5.0	5.0	14.1	13902	14035	42105	3	Armenia	
Belarus	4.9	4.9	15.0	13901	14302	114420	8	Czech Republic	
Slovakia   2   58200   29100   28544   7.2   2.4     Georgia   2   7   7   7   7   7     Hungary   5   7   7   7   7   7     Moldova   3   7   7   7   7   7     Romania   8   7   7   7   7   7     Russian   Russian   84   7   7   7   7     TOTAL   190   1204935   13692   13496   14.6   5.2     North   Denmark   10   61109   6111   6120   35.0   10.6     Norway   9   56464   6274   6511   29.9   9.6     Finland   7   50125   7161   7362   24.4   7.8     Estonia   1   13833   13833   13662   14.9   4.7     Lithuania   2   28567   14283   14699   13.2   4.8     Lithuania   2   28567   14283   14699   13.2   4.8     Lithuania   1   20782   20782   20988   9.9   3.3     Ireland   2   62015   31008   30963   5.9   1.9    TOTAL   90   1161628   12907   13170   16.3   5.8    South   Portugal   5   86523   17305   16124   11.9   3.6     Spain   23   391383   17017   17272   11.3   3.4    Slovenia   1   20251   20251   20185   9.5   3.2    Albania   3   7   7   7   7   7   7   7   7    Greece   4   7   20251   20251   20185   9.5   3.2    Halbania   3   7   7   7   7   7   7   7   7    Kosovo   2   7   7   7   7   7   7   7   7    Kest   Austria   9   87976   9775   9736   21.2   7.2	4.9	4.9	14.7	12569	12394	421413	34	Ukraine	
Georgia   2	3.8	3.8	10.4	18648	17097	102581	6	Belarus	
Hungary   S   S   S   S   S   S   S   S   S	2.4	2.4	7.2	28544	29100	58200	2	Slovakia	
Hungary   S   S   S   S   S   S   S   S   S	-	-	-	-	-		2	Georgia	
Moldova   Romania   Roma	-	-	_	-	-	-	5	=	
Romania Russian Pederation         84         -         -         -         -         -         -         -         -         -         -         -         -         -         -         -         -         -         -         -         -         -         -         -         -         -         -         -         -         -         -         -         -         -         -         -         -         -         -         -         -         -         -         -         -         -         -         -         -         -         -         -         -         -         -         -         -         -         -         -         -         -         -         -         -         -         -         -         -         -         -         -         -         -         -         -         -         -         -         -         -         -         -         -         -         -         -         -         -         -         -         -         -         -         -         -         -         -         -         -         -         -         -         -         -<	-	-	-	-	-	_			
Russian Federation         84         -         -         -         -         -         -         -         -         -         -         -         -         -         -         -         -         -         -         -         -         -         -         -         -         -         -         -         -         -         -         -         -         -         -         -         -         -         -         -         -         -         -         -         -         -         -         -         -         -         -         -         -         -         -         -         -         -         -         -         -         -         -         -         -         -         -         -         -         -         -         -         -         -         -         -         -         -         -         -         -         -         -         -         -         -         -         -         -         -         -         -         -         -         -         -         -         -         -         -         -         -         -         -         -	-	-	-	-	-	_			
North   Denmark   10   61109   6111   6120   35.0   10.6     Norway   9   56464   6274   6511   29.9   9.6     Finland   7   50125   7161   7362   24.4   7.8     Estonia   1   13833   13833   13662   14.9   4.7     Lithuania   2   28567   14283   14699   13.2   4.8     Sweden   7   115664   15103   12.7   4.3     Latvia   1   20782   20782   20988   9.9   3.3     Ireland   2   62015   31008   30963   5.9   1.9     TOTAL   90   1161628   12907   13170   16.3   5.8     South   Portugal   5   86523   17305   16124   11.9   3.6     Spain   23   391383   17017   17272   11.3   3.4     Slovenia   1   20251   20251   20185   9.5   3.2     Albania   3         -     Sosnia and Herzegovina   1   20251   20251   20185   9.5   3.2     Greece   4         -   -     Italy   31       -   -   -     Kosovo   2       -   -   -     Italy   31   1   -     -   -   -   -     Kosovo   2     -   -   -   -     Malta   1   -     -   -   -   -     Morth Macedonia   1   2     -   -   -   -     Serbia   9   87976   9775   9736   21.2   7.2									
North         Denmark         10         61109         6111         6120         35.0         10.6           Norway         9         56464         6274         6511         29.9         9.6           Finland         7         50125         7161         7362         24.4         7.8           Estonia         1         13833         13833         13662         14.9         4.7           Lithuania         2         28567         14283         14699         13.2         4.8           United Kingdom         51         753071         14766         15103         12.7         4.3           Sweden         7         115664         16523         16823         12.0         4.0           Latvia         1         20782         20988         9.9         3.3           Ireland         2         62015         31008         30963         5.9         1.9           TOTAL         90         1161628         12907         13170         16.3         5.8           South         Portugal         5         86523         17305         16124         11.9         3.6           Spain         23         391383         170	-	-	-	-	-	-	84	Federation	
Norway	5.2	5.2	14.6	13496	13692	1204935	190	TOTAL	
Finland         7         50125         7161         7362         24.4         7.8           Estonia         1         13833         13833         13662         14.9         4.7           Lithuania         2         28567         14283         14699         13.2         4.8           United Kingdom         51         753071         14766         15103         12.7         4.3           Sweden         7         115664         16523         16823         12.0         4.0           Latvia         1         20782         20782         20988         9.9         3.3           Ireland         2         62015         31008         30963         5.9         1.9           TOTAL         90         1161628         12907         13170         16.3         5.8           South         Portugal         5         86523         17305         16124         11.9         3.6           Spain         23         391383         17017         17272         11.3         3.4           Slovenia         1         20251         20251         20185         9.5         3.2           Albania         3         -         - <td>10.5</td> <td>10.6</td> <td>35.0</td> <td>6120</td> <td>6111</td> <td>61109</td> <td>10</td> <td>Denmark</td> <td>North</td>	10.5	10.6	35.0	6120	6111	61109	10	Denmark	North
Estonia	9.7	9.6	29.9	6511	6274	56464	9	Norway	
Lithuania         2         28567         14283         14699         13.2         4.8           United Kingdom         51         753071         14766         15103         12.7         4.3           Sweden         7         115664         16523         16823         12.0         4.0           Latvia         1         20782         20782         20988         9.9         3.3           Ireland         2         62015         31008         30963         5.9         1.9           TOTAL         90         1161628         12907         13170         16.3         5.8           South         Portugal         5         86523         17305         16124         11.9         3.6           Spain         23         391383         17017         17272         11.3         3.4           Slovenia         1         20251         20251         20185         9.5         3.2           Albania         3         -         -         -         -         -         -           Bosnia and Herzegovina         3         -         -         -         -         -         -         -         -         - </td <td>7.8</td> <td>7.8</td> <td>24.4</td> <td>7362</td> <td>7161</td> <td>50125</td> <td>7</td> <td>Finland</td> <td></td>	7.8	7.8	24.4	7362	7161	50125	7	Finland	
United Kingdom         51         753071         14766         15103         12.7         4.3           Sweden         7         115664         16523         16823         12.0         4.0           Latvia         1         20782         20782         20988         9.9         3.3           Ireland         2         62015         31008         30963         5.9         1.9           TOTAL         90         1161628         12907         13170         16.3         5.8           South         Portugal         5         86523         17305         16124         11.9         3.6           Spain         23         391383         17017         17272         11.3         3.4           Slovenia         1         20251         20251         20185         9.5         3.2           Albania         3         -         -         -         -         -         -           Bosnia and Herzegovina         1         -         -         -         -         -         -           Greece         4         -         -         -         -         -         -           Kosovo         2	4.7	4.7	14.9	13662	13833	13833	1	Estonia	
Sweden         7         115664         16523         16823         12.0         4.0           Latvia         1         20782         20782         20988         9.9         3.3           Ireland         2         62015         31008         30963         5.9         1.9           TOTAL         90         1161628         12907         13170         16.3         5.8           South         Portugal         5         86523         17305         16124         11.9         3.6           Spain         23         391383         17017         17272         11.3         3.4           Slovenia         1         20251         20251         20185         9.5         3.2           Albania         3         -         -         -         -         -         -           Bosnia and Herzegovina         3         -         -         -         -         -         -         -           Croatia         1         -         -         -         -         -         -         -         -         -         -         -         -         -         -         -         -         -         -         -<	4.8	4.8	13.2	14699	14283	28567	2	Lithuania	
Latvia         1         20782         20782         20988         9.9         3.3           Ireland         2         62015         31008         30963         5.9         1.9           TOTAL         90         1161628         12907         13170         16.3         5.8           South         Portugal         5         86523         17305         16124         11.9         3.6           Spain         23         391383         17017         17272         11.3         3.4           Slovenia         1         20251         20251         20185         9.5         3.2           Albania         3         -         -         -         -         -         -           Bosnia and Herzegovina         3         -         -         -         -         -         -         -         -         -         -         -         -         -         -         -         -         -         -         -         -         -         -         -         -         -         -         -         -         -         -         -         -         -         -         -         -         -	4.4	4.3	12.7	15103	14766	753071	51	United Kingdom	
Ireland   2   62015   31008   30963   5.9   1.9     TOTAL   90   1161628   12907   13170   16.3   5.8     South   Portugal   5   86523   17305   16124   11.9   3.6     Spain   23   391383   17017   17272   11.3   3.4     Slovenia   1   20251   20251   20185   9.5   3.2     Albania   3   -   -   -   -   -     Bosnia and Herzegovina   3   -   -   -   -     Croatia   1   -   -   -   -   -     Greece   4   -   -   -   -     Italy   31   -   -   -   -     Kosovo   2   -   -   -     Malta   1   -   -   -   -     North Macedonia   1   -   -   -     Serbia   9   -   -   -     TOTAL   84   498156   17177   17174   11.3   3.9    West   Austria   9   87976   9775   9736   21.2   7.2	4.0	4.0	12.0	16823	16523	115664	7		
Ireland   2   62015   31008   30963   5.9   1.9     TOTAL   90   1161628   12907   13170   16.3   5.8     South   Portugal   5   86523   17305   16124   11.9   3.6     Spain   23   391383   17017   17272   11.3   3.4     Slovenia   1   20251   20251   20185   9.5   3.2     Albania   3   -   -   -   -   -     Bosnia and Herzegovina   3   -   -   -   -     Croatia   1   -   -   -   -   -     Greece   4   -   -   -   -     Italy   31   -   -   -   -     Kosovo   2   -   -   -     Malta   1   -   -   -   -     North Macedonia   1   -   -   -     Serbia   9   7   -   -     TOTAL   84   498156   17177   17174   11.3   3.9    West   Austria   9   87976   9775   9736   21.2   7.2	3.3	3.3	9.9	20988	20782	20782	1	Latvia	
South         Portugal         5         86523         17305         16124         11.9         3.6           Spain         23         391383         17017         17272         11.3         3.4           Slovenia         1         20251         20251         20185         9.5         3.2           Albania         3         -         -         -         -         -         -           Bosnia and Herzegovina         3         -         -         -         -         -         -           Croatia         1         -         -         -         -         -         -           Greece         4         -         -         -         -         -         -           Italy         31         -         -         -         -         -         -           Kosovo         2         -         -         -         -         -         -           Malta         1         -         -         -         -         -         -           North Macedonia         1         -         -         -         -         -         -           TOTAL         84         <	1.9	1.9		30963	31008	62015	2	Ireland	
South         Portugal         5         86523         17305         16124         11.9         3.6           Spain         23         391383         17017         17272         11.3         3.4           Slovenia         1         20251         20251         20185         9.5         3.2           Albania         3         -         -         -         -         -         -           Bosnia and Herzegovina         3         -         -         -         -         -         -           Croatia         1         -         -         -         -         -         -           Greece         4         -         -         -         -         -         -           Italy         31         -         -         -         -         -         -           Kosovo         2         -         -         -         -         -         -           Malta         1         -         -         -         -         -         -           North Macedonia         1         -         -         -         -         -         -           TOTAL         84         <	5.8	5.8	16.3	13170	12907	1161628	90	TOTAL	
Spain         23         391383         17017         17272         11.3         3.4           Slovenia         1         20251         20251         20185         9.5         3.2           Albania         3         -         -         -         -         -         -         -           Bosnia and Herzegovina         3         -         -         -         -         -         -         -         -         -         -         -         -         -         -         -         -         -         -         -         -         -         -         -         -         -         -         -         -         -         -         -         -         -         -         -         -         -         -         -         -         -         -         -         -         -         -         -         -         -         -         -         -         -         -         -         -         -         -         -         -         -         -         -         -         -         -         -         -         -         -         -         -         -         -         -	3.6	3.6			17305	86523	5	Portugal	South
Slovenia   1   20251   20251   20185   9.5   3.2     Albania   3   -   -   -   -   -   -     Bosnia and Herzegovina   1   -   -   -   -   -     Croatia   1   -   -   -   -   -   -     Greece   4   -   -   -   -   -     Italy   31   -   -   -   -   -     Kosovo   2   -   -   -   -   -     Malta   1   -   -   -   -   -     North Macedonia   1   -   -   -   -   -     Serbia   9   -   -   -   -   -     TOTAL   84   498156   17177   17174   11.3   3.9    West   Austria   9   87976   9775   9736   21.2   7.2	3.4							=	South
Albania   3   -   -   -   -   -   -   -   -     -	3.2	3.2					1	•	
Herzegovina   3	-			-	-	_			
Croatia   1   -   -   -   -   -   -   -     -							2	Bosnia and	
Greece         4         -         -         -         -         -         -         -         -         -         -         -         -         -         -         -         -         -         -         -         -         -         -         -         -         -         -         -         -         -         -         -         -         -         -         -         -         -         -         -         -         -         -         -         -         -         -         -         -         -         -         -         -         -         -         -         -         -         -         -         -         -         -         -         -         -         -         -         -         -         -         -         -         -         -         -         -         -         -         -         -         -         -         -         -         -         -         -         -         -         -         -         -         -         -         -         -         -         -         -         -         -         -         -         -         - <td>-</td> <td>-</td> <td>-</td> <td>-</td> <td>-</td> <td>-</td> <td>3</td> <td>Herzegovina</td>	-	-	-	-	-	-	3	Herzegovina	
Italy         31         -         -         -         -         -         -         -         -         -         -         -         -         -         -         -         -         -         -         -         -         -         -         -         -         -         -         -         -         -         -         -         -         -         -         -         -         -         -         -         -         -         -         -         -         -         -         -         -         -         -         -         -         -         -         -         -         -         -         -         -         -         -         -         -         -         -         -         -         -         -         -         -         -         -         -         -         -         -         -         -         -         -         -         -         -         -         -         -         -         -         -         -         -         -         -         -         -         -         -         -         -         -         -         -         - <td>-</td> <td>-</td> <td>-</td> <td>-</td> <td>-</td> <td>-</td> <td>1</td> <td>Croatia</td>	-	-	-	-	-	-	1	Croatia	
Kosovo         2         -         -         -         -         -           Malta         1         -         -         -         -         -           North Macedonia         1         -         -         -         -         -           Serbia         9         -         -         -         -         -           TOTAL         84         498156         17177         17174         11.3         3.9           West         Austria         9         87976         9775         9736         21.2         7.2	-	-	-	-	-	-	4	Greece	
Malta     1     -     -     -     -     -       North Macedonia     1     -     -     -     -     -       Serbia     9     -     -     -     -     -       TOTAL     84     498156     17177     17174     11.3     3.9       West     Austria     9     87976     9775     9736     21.2     7.2	-	-	-	-	-	-	31	Italy	
North Macedonia         1         -         -         -         -         -         -         -         -         -         -         -         -         -         -         -         -         -         -         -         -         -         -         -         -         -         -         -         -         -         -         -         -         -         -         -         -         -         -         -         -         -         -         -         -         -         -         -         -         -         -         -         -         -         -         -         -         -         -         -         -         -         -         -         -         -         -         -         -         -         -         -         -         -         -         -         -         -         -         -         -         -         -         -         -         -         -         -         -         -         -         -         -         -         -         -         -         -         -         -         -         -         -         -         -	-	-	-	-	-	-	2	Kosovo	
Serbia         9         -         -         -         -         -         -         -         -         -         -         -         -         -         -         -         -         -         -         -         -         -         -         -         -         -         -         -         -         -         -         -         -         -         -         -         -         -         -         -         -         -         -         -         -         -         -         -         -         -         -         -         -         -         -         -         -         -         -         -         -         -         -         -         -         -         -         -         -         -         -         -         -         -         -         -         -         -         -         -         -         -         -         -         -         -         -         -         -         -         -         -         -         -         -         -         -         -         -         -         -         -         -         -         -         - <td>-</td> <td>-</td> <td>-</td> <td>-</td> <td>-</td> <td>-</td> <td>1</td> <td>Malta</td>	-	-	-	-	-	-	1	Malta	
TOTAL         84         498156         17177         17174         11.3         3.9           West         Austria         9         87976         9775         9736         21.2         7.2	-	-	-	-	-	-	1	North Macedonia	
West Austria 9 87976 9775 9736 21.2 7.2	-	-	-	-	-	-	9	Serbia	
	3.9	3.9	11.3	17174	17177	498156	84	TOTAL	
Netherlands 16 169600 10600 10725 18.1 5.7	7.2	7.2	21.2	9736	9775	87976	9	Austria	West
1001010100 10 10000 10710 1011	5.7	5.7	18.1	10725	10600	169600	16	Netherlands	
Switzerland 7 87054 12436 12466 16.0 5.6	5.6	5.6	16.0	12466	12436	87054	7	Switzerland	
France 49 762263 15556 14867 12.9 4.2	4.0		12.9	14867	15556	762263	49	France	
Belgium 6 119439 19907 20694 9.4 3.1	3.1	3.1						Belgium	
Andorra 1	-		-	-				<del>-</del>	
Germany 65	-	-	-	-	-	-	65		
TOTAL 153 1226331 14096 13783 14.1 4.8	4.7	4.8	14.1	13783	14096	1226331	153	· · ·	
<b>OVERALL</b> 517 4091051 7913 13844 14.1 4.6	4.6	4.6	14.1	13844	7913	4091051	517		OVERALL

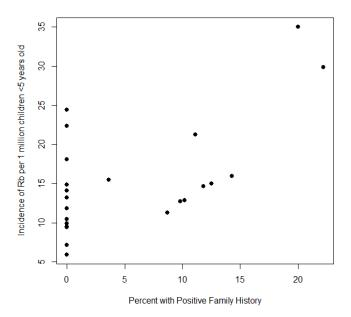
214

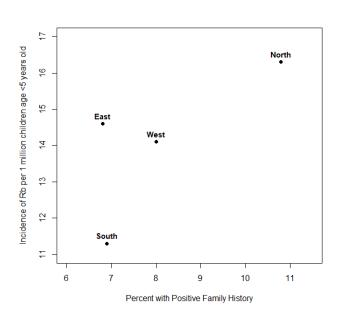
Table 2: Linear regression analysis of potential predictors of higher incidence rate of retinoblastoma in 24 European countries that reported "likely complete" data for 2017

European Region	Country	Incidence per million children < 5 years	Mean age of presentation (months)	Proportion with positive family history	Proportion bilateral disease	Proportion males	GDP/Capita 2017 (US\$)
East	Bulgaria	22.4	17.4	0	0.36	0.55	8228
	Poland	15.5	20.4	0	0.21	0.71	13863
	Czech Republic	15.0	12.5	0.13	0.13	0.63	20368
	Ukraine	14.7	19.6	0.12	0.24	0.47	2640
	Armenia	14.1	18.6	0	0.00	0.67	3937
	Belarus	10.4	18.2	0	0.00	0.50	5728
	Slovakia	7.2	31.9	0	0.00	0.50	17605
	Total	14.6	19.1	0.07	0.21	0.58	
	Denmark	35.0	25.3	0.20	0.40	0.50	56308
	Norway	29.9	33.0	0.22	0.22	0.78	75505
	Finland	24.4	30.2	0	0.14	0.57	45703
	Netherlands	18.1	19.6	0	0.44	0.50	48223
	Estonia	14.9	13.1	0	0.00	1.00	19705
North	Lithuania	13.2	17.6	0	0.50	1.00	16681
	United Kingdom	12.7	18.9	0.10	0.37	0.51	39720
	Sweden	12.0	26.5		0.43	0.43	53442
	Latvia	9.9	2.4	0	0.00	0.00	15594
	Ireland	5.9	13.7	0	0.50	0.50	69331
	Total	16.3	22.1	0.11	0.34	0.54	
South	Portugal	11.9	14.1	0	1.00	0.80	21136
	Spain	11.3	17.6	0.09	0.35	0.30	28157
	Slovenia	9.5	38.9	0	0.00	1.00	23597
	Total	11.3	17.7	0.07	0.45	0.41	
West	Austria	21.2	16.4	0.11	0.33	0.56	47291
	Switzerland	16.0	11.3	0.14	0.71	0.29	80190
	France	12.9	19.8	0.10	0.35	0.57	38477
	Belgium	9.4	19.3	0	0.50	0.33	43324
	Total	14.1	18.7	0.08	0.40	0.52	
Overall	p-value		0.11	0.002	0.85	0.58	0.105

# **Figure 1:** Map depiction of retinoblastoma incidence per 1 million children <5 years old from countries that reported "complete" or "likely complete" data.







227

228