

The British Journal of Psychiatry

Lay health worker led intervention for depressive and anxiety disorders in India: impact on clinical and disability outcomes over 12 months

Vikram Patel, Helen A. Weiss, Neerja Chowdhary, Smita Naik, Sulochana Pednekar, Sudipto Chatterjee, Bhargav Bhat, Ricardo Araya, Michael King, Gregory Simon, Helena Verdeli and Betty R. Kirkwood BJP 2011, 199:459-466.

Access the most recent version at DOI: 10.1192/bjp.bp.111.092155

SupplementarySupplementary material can be found at:

Material http://bjp.rcpsych.org/content/suppl/2011/11/10/199.6.459.DC2.html http://bjp.rcpsych.org/content/suppl/2011/11/10/199.6.459.DC1.html

References This article cites 0 articles, 0 of which you can access for free at:

http://bjp.rcpsych.org/content/199/6/459#BIBL

Reprints/

permissions

To obtain reprints or permission to reproduce material from this paper, please

write to permissions@rcpsych.ac.uk

You can respond to this article at

http://bjp.rcpsych.org/ on April 3, 2012

Downloaded from

Published by The Royal College of Psychiatrists

http://bjp.rcpsych.org/cgi/eletter-submit/199/6/459



Lay health worker led intervention for depressive and anxiety disorders in India: impact on clinical and disability outcomes over 12 months

Vikram Patel, Helen A. Weiss, Neerja Chowdhary, Smita Naik, Sulochana Pednekar, Sudipto Chatterjee, Bhargav Bhat, Ricardo Araya, Michael King, Gregory Simon, Helena Verdeli, Betty R. Kirkwood

Background

Depressive and anxiety disorders (common mental disorders) are the most common psychiatric condition encountered in primary healthcare.

Aims

To test the effectiveness of an intervention led by lay health counsellors in primary care settings (the MANAS intervention) to improve the outcomes of people with common mental disorders.

Method

Twenty-four primary care facilities (12 public, 12 private) in Goa (India) were randomised to provide either collaborative stepped care or enhanced usual care to adults who screened positive for common mental disorders. Participants were assessed at 2, 6 and 12 months for presence of ICD-10 common mental disorders, the severity of symptoms of depression and anxiety, suicidal behaviour and disability levels. All analyses were intention to treat and carried out separately for private and public facilities and adjusted for the design. The trial has been registered with clinicaltrials.gov (NCT00446407).

Results

A total of 2796 participants were recruited. In public facilities, the intervention was consistently associated with strong beneficial effects over the 12 months on all outcomes. There was a 30% decrease in the prevalence of common mental disorders among those with baseline ICD-10 diagnoses (risk ratio (RR) = 0.70, 95% CI 0.53–0.92); and a similar effect among the subgroup of participants with depression (RR = 0.76, 95% CI 0.59–0.98). Suicide attempts/plans showed a 36% reduction over 12 months (RR = 0.64, 95% CI 0.42–0.98) among baseline ICD-10 cases. Strong effects were observed on days out of work and psychological morbidity, and modest effects on overall disability. In contrast, there was little evidence of impact of the intervention on any outcome among participants attending private facilities.

Conclusions

Trained lay counsellors working within a collaborative-care model can reduce prevalence of common mental disorders, suicidal behaviour, psychological morbidity and disability days among those attending public primary care facilities.

Declaration of interest

None.

Depressive and anxiety disorders are the most common psychiatric condition encountered in primary healthcare, and are the leading neuropsychiatric causes of the global burden of disease. 1,2 Despite strong evidence on the efficacy of specific treatments for depressive and anxiety disorders, notably antidepressant medication and brief structured psychological treatments, 3 up to 90% of primary care attendees with these common mental disorders in low- and middle-income countries do not receive these. 4 One major barrier to improving access to evidence-based treatments for common mental disorders is the lack of trained personnel in primary care to provide psychological treatments and case management, which are essential to facilitate recovery from these disorders.

The aim of the trial was to test the effectiveness of a lay health counsellor led collaborative stepped-care intervention for common mental disorders (the MANAS intervention) in individuals attending public and private primary healthcare facilities in Goa, India. The stepped-care model has been shown to be associated with consistently superior outcomes compared with usual care, although almost all trials are from high-income countries⁵ with the exception of one trial from Chile,⁶ and all focused only on depression. The MANAS trial sought to examine how to extend the reach of proven depression treatments to resource-poor primary care settings in two key ways: first, the intervention was designed for delivery by lay health workers; and second, it was designed to be appropriate for the full range of common anxiety and depressive disorders seen in primary care.

Earlier, we published the findings of the impact of the intervention on primary mental health outcomes (recovery from ICD-10 common mental disorders⁷) at the primary end-point of 6 months. Those analyses found that there was a modest benefit on these outcomes (risk ratio RR = 1.22, 95% CI 1.00–1.47), but also that the benefits were only evident in patients attending public facilities (RR = 1.55, 95% CI 1.02–2.35); no impact was found in people attending private facilities (RR = 0.95, 95% CI 0.74–1.22). This paper extends those findings and describes the impact of the intervention at three time points over the 12 months following trial enrolment on a wider range of outcomes, including mental health, suicidal behaviour and disability. The trial has been registered with clinicaltrials.gov (NCT00446407).

Method

Setting

The trial was conducted in Goa, a state in West India, by a consortium of organisations led by Sangath, in collaboration with the Government of Goa's Directorate of Health Services, the Voluntary Health Association of Goa, private general practitioners and the London School of Hygiene & Tropical Medicine.

Hypothesis

A collaborative stepped-care intervention led by lay health counsellors will reduce the prevalence of common mental disorders

in individuals over a 12-month period. Secondary hypotheses tested the effect of the intervention on reduction of symptom severity, suicidal behaviour and disability levels.

Design

A stratified cluster randomised design with health facility as the unit of randomisation. The trial was conducted in two consecutive phases from April 2007 to September 2009. Phase 1 involved 12 public facilities, whereas Phase 2 was conducted in 12 private facilities.

Selection of facilities and randomisation

In Phase 1, the sampling frame included all public primary healthcare facilities with the space for lay health counsellors and that were not involved in preliminary phases related to intervention development. In Phase 2, we invited the participation of private general practitioners (GPs) through letters to over 400 registered practitioners; however, as the response rate was poor the research team then visited a subsample of practitioners who had not responded. Through this process, 22 eligible facilities were identified of which 12 were randomly selected for inclusion in the trial. Details of the process of identification and stratification of facilities are described elsewhere. Facilities were randomly allocated within each stratum to either the intervention or control arm using a 1:1 allocation ratio by the trial statistician (H.W.) using the website www. randomization.com.

Participants

All primary care patients aged over 17 years were screened with the 12-item General Health Questionnaire (GHQ-12)¹¹ using a cut-off score of 5/6 to identify 'screen-positive' individuals based on psychometric properties evaluated in these settings. 10 Eligibility criteria for participation in the trial were: screening positive for common mental disorders; being resident in Goa for the subsequent 12 months; speaking Konkani, Marathi, Hindi or English; not requiring urgent medical attention; and not having difficulty with hearing, speaking or cognition that makes interviewing difficult. If the individual gave written or verbal consent, a structured clinical diagnostic interview (the Revised Clinical Interview Schedule or CIS-R)¹² (see below) was administered to provide a baseline assessment of severity and ICD-10 diagnostic categorisation. Based on these assessments, trial participants were categorised into four a priori groups for analyses: all participants (screen-positive group); the subgroup of those who screened positive who had ICD-10 diagnoses of common mental disorders (ICD-10 diagnosis group); the subgroup of those with ICD-10 common mental disorder diagnoses with the specific diagnosis of depression (depression subgroup); and the subgroup of those who screened positive who did not meet ICD-10 criteria for common mental disorders¹³ (subthreshold subgroup).

Sample size

Sample size estimates have been described in detail previously.¹³ Briefly, we assumed: a coefficient of variation of 0.2; prevalence of ICD-10 common mental disorders of 66% among participants who screened positive; follow-up of 75% at 6 months. The resulting sample of 100 participants who screened positive in 24 clusters provides over 90% power to detect a difference in recovery rates of 70% in the collaborative stepped-care arm ν . 50% in the enhanced usual care control arm, estimates based on earlier efficacy trials in Goa¹⁴ and Chile.¹⁵ The observed value of kappa was 0.08 (equivalent to an intraclass correlation coefficient of 0.03) indicating relatively little between-cluster variability within the strata.⁸

Interventions

All interventions were implemented at the individual level within clusters.

The collaborative stepped-care intervention

The intervention was developed following a systematic process that has been described previously.9 In brief, the intervention is based on a stepped-care approach that emphasises that relatively simple interventions such as psychoeducation are provided to all patients, more resource-intensive interventions are reserved for individuals who are severely ill or not responding to the simpler interventions. The collaborative approach involves three key team members: the lay health counsellor, the primary care physician and a visiting psychiatrist (clinical specialist). The lay health counsellors had non-healthcare backgrounds and underwent a structured 2-month training course. Te Each facility team was supported by a psychiatrist who visited about once a month and was also available for consultation on the phone. Each lay health counsellor acted as a case manager for participants who screened positive for common mental disorders and took overall responsibility for delivering all non-drug treatments, in collaboration with the primary care physician and the visiting psychiatrist, with the ultimate goal of a planned discharge upon recovery. Individuals could be discharged either in a planned manner (for example, recovered) or unplanned (for example, did not return despite adherence interventions).

There were four components to the intervention. First, all patients were offered psychoeducation, which involved explanation about the nature of the symptoms; the association of common mental disorders with interpersonal difficulties; the need to share emotional symptoms with the doctor and to share personal difficulties with caring family members or other key persons in their social network; strategies for symptom alleviation, for example breathing exercises for anxiety symptoms; the need for adherence to other treatments; and providing information about social/welfare agencies when required. Antidepressants were recommended for moderate or severe common mental disorders and for individuals who did not respond to psychoeducation alone on the basis of routine clinical assessments by the lay health counsellor. In the public facilities, the antidepressant of choice, fluoxetine, was provided free. In the private facilities, doctors could prescribe antidepressants of their choice, which were purchased by patients as usual. Once initiated, antidepressants were recommended for a minimum of 90 days at an adequate dose (for example, at least 20 mg per day of fluoxetine). Physicians were given training over half a day and a manual. Physicians were asked to encourage participants to meet the lay health counsellor, to avoid the use of unnecessary medications and to provide usual care for any coexisting physical health problems. Interpersonal psychotherapy delivered by the lay health counsellor was offered to participants who had moderate or severe common mental disorders, either in addition to antidepressants or as an alternative to antidepressants for those who did not respond to them. Interpersonal psychotherapy was chosen because of it demonstrated effectiveness in another low-income country, 17 and for its focus on interpersonal problems such as grief, disputes and role transitions, which were common themes in the adverse life experiences among individuals with common mental disorders in Goa.¹⁸ A minimum of six sessions were offered. Referral to a visiting psychiatrist was reserved for individuals who were unresponsive to the earlier treatments; were assessed to be at high suicide risk at any stage; had significant comorbidity with alcohol dependence; had associated significant other medical problems; posed diagnostic dilemmas; or for whom the primary care physician requested a consultation.

Control intervention - enhanced usual care

Physicians in usual care practices received screening results and were given a treatment manual prepared for primary care physicians. They were allowed to initiate treatments of their choice.

Measurement and outcomes

The mental health outcomes were assessed using the CIS-R, a structured interview for use by trained lay interviewers. ¹² The CIS-R is one of the most widely used measures of common mental disorders globally with extensive prior use in the study setting. ^{14,19,20} The disability outcomes were assessed using the 12-item WHO Disability Assessment Schedule (WHODAS II), ²¹ a brief questionnaire that has been used in Goa^{22,23} previously and has been used in the World Health Surveys. Both measures were used at each follow-up time point. Based on the trial protocol (http://clinicaltrials.gov/ct2/show/NCT00446407?term=MANAS&rank=1), the following outcomes are reported in this paper.

- (a) Prevalence of common mental disorders, computed from an algorithm that generates ICD-10 diagnoses from CIS-R responses.
- (b) Mean CIS-R score, computed from the total of the CIS-R items.
- (c) Days of no work or reduced work in previous month, computed from two WHODAS items that ask about each of these two experiences.
- (d) Any reported suicide plans or attempt, computed from two items that ask about these in the CIS-R.
- (e) WHODAS scores, computed from the total score of the 12 WHODAS scoring items.

Research assessors underwent 2 weeks' training in the use of the interview and quality assurance, including using hand-held electronic personal digital assistants to collect data.

Masking

Masking of the research assessor was maximised by: carrying out evaluations at home and by an independent research institution not associated with the intervention; randomly allocating unique participant IDs; and carrying out the primary outcome assessment prior to all other assessments.

Analyses

The primary analyses showed consistent effect modification between public and private facilities, for all outcomes.⁷ Therefore in this paper, we have stratified all analyses by facility type. Furthermore, analyses testing for effect modification by type of facility over the 12-month period showed consistent evidence of effect modification for all outcomes except suicide (online Tables DS1 and DS2), confirming our decision to present stratified results in the paper. Intention-to-treat analyses were based on cluster-level summary values for each of the outcomes, the recommended approach for cluster randomised trials with fewer than 15 clusters per arm.²⁴ The overall common mental disorders prevalence was estimated as the geometric mean of the cluster (facility) prevalences (summing across the three visits) within each arm. For suicide plans/attempts, one cluster had zero outcomes, and so the arithmetic mean of cluster suicide prevalences was estimated. For continuous outcomes, the overall means were estimated as the arithmetic mean of the cluster-level mean scores within each arm. For CIS-R scores, results are presented as the mean score and the mean percentage change in score from baseline.

Risk ratios were estimated using data from all follow-up time points (maximum of three) for which there were data. Although missing data at baseline was associated with age and gender, there was no evidence that this was associated with outcomes measured at follow-up, suggesting that the data were missing at random after conditioning on age and gender. Thus, data were not imputed, and analyses excluding missing data but adjusted for age and gender should be unbiased. Risk ratio estimation also assumed a constant effect during follow-up. To test this assumption, we used an extension of the method of Cheung et al^{25} to test evidence for a linear trend in intervention effect over time, and also tested for effect modification between the effect at 2 and 12 months respectively to assess whether the effect waned over time.

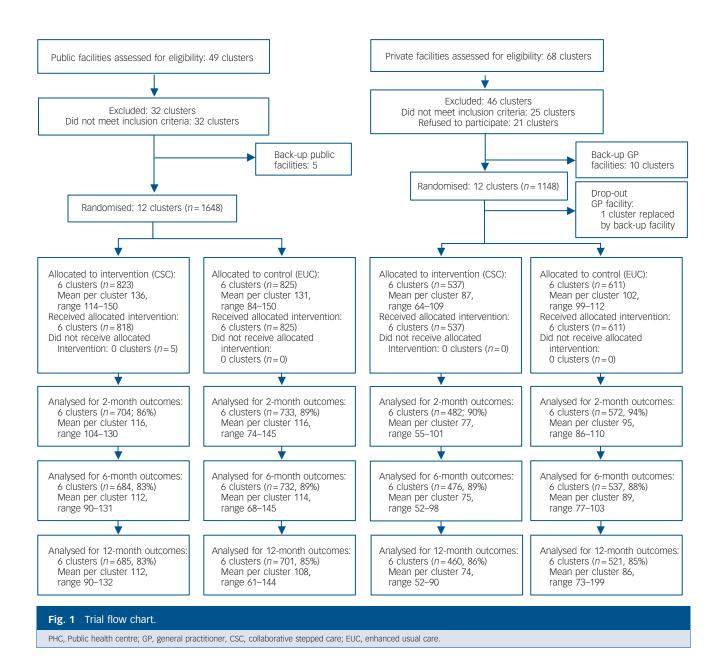
All intervention-control comparisons were adjusted for: the imbalance between arms of case type at baseline (depression, anxiety, subthreshold symptoms); age and gender, since the probability of missing data was associated with these at baseline; and within-individual correlation between visits. For binary outcomes, adjustment was done by calculating the expected number of cases at each time point in each cluster using generalised estimating equation logistic regression, adjusting for strata, case type, age and gender and within-individual correlation between visits. The total expected number of cases over the three visits in each cluster was then compared with the total observed number, and expressed as a ratio of total observed/total expected. The adjusted risk ratio (RR) was obtained as the ratio of the geometric mean of the cluster total observed/total expected ratios in the intervention arm compared with the geometric mean of the cluster ratios in the control arm. An approximate variance for the log risk ratio in each arm was obtained from the residual mean square from a two-way analysis of variance of cluster log (total observed/total expected) on stratum and study arm. A 95% confidence interval for the risk ratio was calculated from this variance using a stratified t-statistic.24 For the continuous outcomes, the analogous analysis was carried out using linear regression. Details of trial protocol approval and consent have been published previously.¹³

Results

The trial flow chart is shown in Fig. 1. The trial population was predominantly female (82%), with a mean age of 46.3 years (s.d. = 13.3). Of the 2242 (81%) with an ICD-10 diagnosis at baseline (ICD-10 diagnosis group), 774 (35%) had depression, including comorbid anxiety disorders (depression subgroup). The most common diagnosis was mixed anxiety-depressive disorder (n = 1032; 46% of all those with common mental disorders); the remaining 436 (19%) had a 'pure' anxiety disorder. In general, there was good balance between arms; although participants in the enhanced usual care arm were more likely to have depression, the proportion of those with ICD-10 diagnosis and mean CIS-R scores were similar. The proportions completing the outcome assessment were were 89% at month 2, 87% at month 6 and 85% at month 12. Overall, 2181 (78%) of all screen-positive participants were seen at all three follow-up visits. Among the primary analysis group of those with an ICD-10 diagnosis, the overall proportion with complete follow-up data was 79%. The proportion of participants with complete follow-up data was higher in the enhanced usual care arm than the collaborative stepped-care arm (80.9% ν . 76.5%, P = 0.01).

Impact on mental health outcomes

In participants attending the public facilities, there was a strong impact of the intervention on reduced prevalence of common mental disorders in all analysis groups at all three time points



(Fig. 2). The overall effect was a 30% reduction in prevalence in the ICD-10 diagnosis group between arms (P = 0.02); 24% reduction in the depression subgroup (P = 0.04); 34% reduction in the screen-positive group (P=0.03); and 57% reduction in the subthreshold subgroup (P = 0.11) (Table 1). There was no evidence that the size of the effect differed over time on a relative scale (P > 0.20 in each diagnostic group). The absolute difference in risk did appear to decrease from about 20% at 2 months to 12% at 12 months for all except those in the subthreshold subgroup, where it was 18% at each time point. However, this difference was not statistically significant (P > 0.1 in each diagnostic group). Among all those who screened positive, treatment of five individuals will avert an average of one common mental disorder case at 2 months, and treatment of seven people will avert one case at 12 months. In contrast, no impact was observed in any analysis group among participants attending private facilities.

A similar picture emerged on analyses of the impact of the intervention on severity of symptoms. In public facility participants, the CIS-R scores in the intervention arm decreased by about 50% in all but the subthreshold subgroup by 2 months, compared with a decrease of about 30% in the controls. The difference persisted

to 12 months (Fig. 3, Table 2) with no significant trend in effect over time. Again, no effect was observed in any analysis group among participants attending private facilities.

There was a generally high prevalence (14.0%) of reported suicide plans or attempts over the 12 months of follow-up, but evidence of a beneficial effect in the public facilities: 36% reduction in the ICD-10 group between arms (P=0.04) and 45% reduction in the depression group (P=0.06). Similar reductions were seen in the private facilities, but these were not significant, partly because of the smaller sample size and slightly greater variability in prevalence between clinics.

Impact on disability

In the public facilities, there was evidence of an intervention effect on disability days (no work or reduced work) reported in the previous month in all diagnostic groups (Table 3; Fig. 5), with participants in the intervention arm reporting 4–5 fewer days of disability in the previous month than those in the control arm. As with all other outcomes, there was no impact observed in private facility participants.

		Public facilities			Private facilities		
Diagnostic group at baseline	n (%)	RR (95% CI) ^a	Р	n (%)	RR (95% CI) ^a	Р	
ICD-10 diagnosis group	N = 3382	0.70 (0.53- 0.92)	0.02	N = 2487	1.18 (0.81–1.72)	0.34	
Collaborative stepped care	574 (34.9)			437 (33.5)			
Enhanced usual care	941 (53.2)			411 (30.9)			
ICD-10 depression subgroup	N = 1219	0.76 (0.59-0.98)	0.04	N = 802	1.20 (0.82–1.76)	0.31	
Collaborative stepped care	180 (42.2)			153 (42.0)			
Enhanced usual care	450 (58.1)			160 (36.1)			
Screen-positive group	N = 4239	0.66 (0.45-0.95)	0.03	N = 3048	1.13 (0.76–1.67)	0.50	
Collaborative stepped care	647 (30.6)			470 (30.4)			
Enhanced usual care	1087 (49.8)			482 (28.6)			
Subthreshold subgroup	N = 857	0.43 (0.14-1.36)	0.11	N = 561	0.63 (0.29-1.40)	0.22	
Collaborative stepped care	73 (14.7)			33 (11.0)			
Enhanced usual care	146 (32.6)			71 (16.6)			

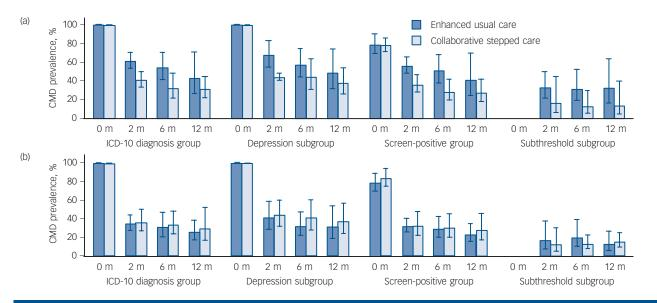


Fig. 2 Impact of the intervention on prevalence of ICD-10 common mental disorders (CMD) at 2, 6 and 12 months (m). (a) Public facilities, (b) private facilities.

There were trends towards reductions in WHODAS total disability scores observed in public facility participants, but these did not reach statistical significance (online Figs DS1 and DS2, Table DS3).

Discussion

Main findings

The MANAS collaborative stepped-care intervention led by lay health counsellors reduced the prevalence of ICD-10 common mental disorders and the severity of symptoms of depression and anxiety in individuals attending public primary healthcare facilities with a common mental disorder (defined either on the basis of a formal diagnostic interview or a screening questionnaire) and in the subgroup of individuals with depression, over a 12-month period following enrolment in the trial. The intervention also showed benefits in reduction in the risk of suicidal behaviours (plans or attempts) and disability days (days of no work or reduced work) and weaker effects on overall disability scores in these participants. Although some benefit was noted in reduction in the prevalence of ICD-10 common mental disorders, psychological morbidity scores and disability

days in those in the subthreshold subgroup, in general these were of a smaller magnitude and weaker statistical significance. Moreover, no impact was observed on any outcome, apart from a non- significant reduction in the risk of suicidal behaviours, for any diagnostic group in participants attending private primary healthcare facilities.

The findings in this paper extend in three important ways the findings of the 6-month primary end-point analyses⁸ that the intervention improved the mental health outcomes of people with common mental disorders, and that these benefits are only evident in public primary care attendees. First, they show substantial benefits sustained across the 12-month follow-up period on both clinical outcomes in individuals attending public healthcare facilities. Second, they demonstrate an overall benefit for the diagnostic subgroup of individuals with depression in these longitudinal analyses. Third, they demonstrate the impact of the intervention on suicidal behaviour and disability outcomes, both of which are important health outcomes in their own right. To the best of our knowledge, this is the first trial from a low- and middle-income country demonstrating the impact of interventions for a mental disorder on suicidal behaviours, a major public health priority in these countries.²⁶ The apparently larger

	Public facilities			Private facilities				
Diagnostic group at baseline	Baseline CIS-R score	Mean score (% change over 12 months)	Mean difference ^a (95% CI)	P	Baseline CIS-R score	Mean score (% change over 12 months)	Mean difference ^a (95% CI)	Р
ICD-10 diagnosis group			-3.90 (-7.61 to -0.19)	0.04			0.48 (-2.10 to 3.06)	0.68
Collaborative stepped care	22.20	9.67 (-57)			23.73	9.12 (-62)		
Enhanced usual care	22.69	13.85 (-39)			21.93	8.74 (-60)		
ICD-10 depression subgroup			-4.45 (-9.14 to 0.19)	0.06			-0.21 (-3.13 to 2.71)	0.87
Collaborative stepped care	26.97	11.15 (-58)			30.03	10.69 (-64)		
Enhanced usual care	26.41	15.43 (-41)			26.83	10.14 (-63)		
Screen-positive group			-3.89 (-7.80 to 0.03)	0.05			0.33 (-2.19 to 2.85)	0.77
Collaborative stepped care	19.02	8.77 (-54)			21.25	8.57 (-60)		
Enhanced usual care	19.67	12.95 (-34)			19.03	8.21 (-57)		
Subthreshold symptoms subgroup			-3.22 (-7.61 to 1.18)	0.11			-0.70 (-3.02 to 1.62)	0.51
Collaborative stepped care	7.41	5.81 (-21)			8.00	5.29 (-34)		
Enhanced usual care	6.98	8.87 (27)			7.57	5.90 (-22)		

		Public facilities			Private facilities		
Diagnostic group at baseline	Mean	Mean difference ^a (95% CI)	P	Mean	Mean difference ^a (95% CI)	Р	
ICD-10 diagnosis group		-4.43 (-8.37 to -0.48)	0.04		0.78 (-2.25 to 3.82)	0.57	
Collaborative stepped care	6.65			9.68			
Enhanced usual care	11.56			8.87			
ICD-10 depression group		-4.77 (-9.87 to 0.34)	0.06		0.34 (-2.89 to 3.57)	0.82	
Collaborative stepped care	7.35			11.01			
Enhanced usual care	12.64			9.77			
Screen-positive group		-4.57 (-8.64 to -0.50)	0.04		0.64 (-2.33 to 3.60)	0.63	
Collaborative stepped care	6.16			9.14			
Enhanced usual care	11.19			8.31			
Subthreshold symptoms group		-4.83 (-9.50 to -0.16)	0.05		-0.66 (-4.55 to 3.23)	0.71	
Collaborative stepped care	4.50			6.11			
Enhanced usual care	9.22			6.15			

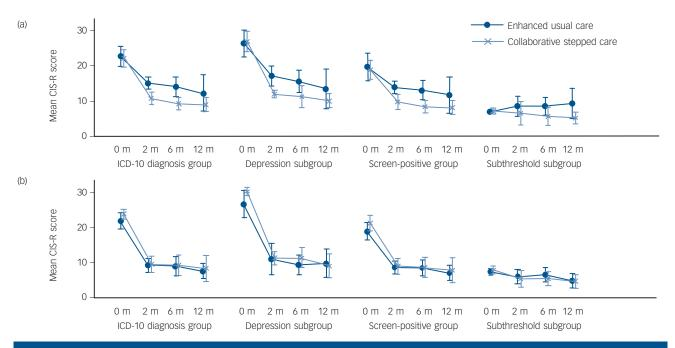


Fig. 3 Impact of the intervention on psychological morbidity (mean Revised Clinical Interview Schedule (CIS-R) score) at 2, 6 and 12 months (m). (a) Public facilities, (b) private facilities.

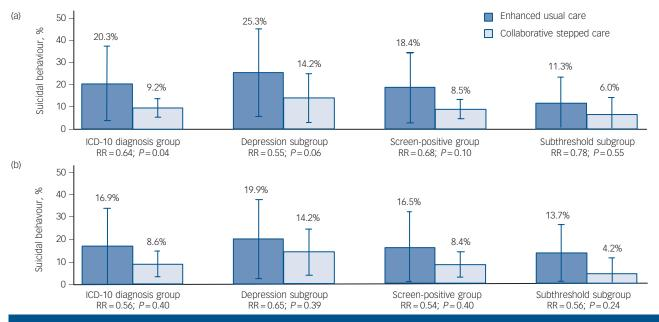


Fig. 4 Impact of the intervention on suicide attempts or plans over 12 months. (a) Public facilities, (b) private facilities.

RR, risk ratio.

absolute effects of the intervention in the short-term are in line with other trials for the treatment of common mental disorders, including those in this study setting, ^{14,27} although the difference in effect over time was not statistically significant in our study.

Process indicators for the intervention up to 6 months, which marked the maximum intervention period, were published earlier;⁸ they showed excellent uptake of the low-intensity psychoeducation component, moderate uptake of the antidepressant component and low uptake of the more intensive interpersonal psychotherapy component. It may be argued that more intensive and longer treatments, such as aggressive pharmacotherapy and structured

psychological treatments, could further increase the size and durability of the effect of the intervention.

The large difference in effect by facility type (public or private) may be attributed to at least two key factors: first, that the great difficulty we had in enroling GPs from private facilities meant that those who did participate were a non-representative, highly motivated group of practitioners committed to care for common mental disorders. Second, it is possible that the 'personalised client-centred' care that characterises such private practices²⁸ cancelled out the added value of the lay health counsellor in the intervention. Preliminary findings from in-depth interviews with

the participating practitioners supports the latter possibility. It is notable that our intervention was able to lead to outcomes in public facility attendees that were at least as good as those observed in private facility patients.

Implications

The MANAS trial is the largest such trial in psychiatry from a low-and middle-income country. Apart from the limited coverage of the high-intensity psychological treatment component of the intervention, the trial was able to achieve all its *a priori* recruitment, intervention and follow-up targets. Based on our findings, we recommend the extension of the MANAS model to public primary healthcare facilities in India. Future research should focus on promoting the development and evaluation of culturally appropriate, affordable and acceptable psychological treatments, and more aggressive and longer-term management in those individuals whose condition is refractory.

Vikram Patel, MRCPsych, PhD, FMedSci, Department of Nutrition and Public Health Intervention Research, London School of Hygiene & Tropical Medicine, UK and Sangath, Goa, India; Helen A. Weiss, PhD, MRC Tropical Epidemiology Group, London School of Hygiene & Tropical Medicine, London, UK; Neerja Chowdhary, MD, Sangath, India and London School of Hygiene & Tropical Medicine, UK; Smita Naik, BSc, Sangath, India; Sulochana Pednekar, MA, MPS, Sangath, India; Sulipto Chatterjee, MD, Sangath, India and London School of Hygiene & Tropical Medicine, UK; Bhargav Bhat, MA, Sangath, India; Ricardo Araya, MRCPsych, PhD, Division of Psychiatry, University of Bristol, UK; Michael King, FRCPsych, PhD, Department of Mental Science at Royal Free Campus, University College London Medical School, London, UK; Gregory Simon, MD, Centre for Health Studies, Group Health Cooperative, Seattle, USA; Helena Verdeli, PhD, Department of Counseling and Clinical Psychology, Teachers College, Columbia University, New York, USA; Betty R. Kirkwood, FMedSci, Department of Nutrition and Public Health Intervention Research, London School of Hygiene & Tropical Medicine, London UK

Correspondence: Vikram Patel, Sangath Centre, 841/1 Alto Porvorim, Goa 403521, India. Email: Vikram.patel@lshtm.ac.uk

First received 20 Jan 2011, final revision 17 Jul 2011, accepted 28 Jul 2011

Funding

The MANAS Project is entirely funded by a Wellcome Trust Senior Research Fellowship in Clinical Science to V.P.

Acknowledgements

We are grateful to the members of the Trial Steering and Data Monitoring & Ethics Committees for their inputs, which led to the final protocol described in this paper. We are grateful to the managements of the Directorate of Health Services, Government of Goa and of Sangath and VHAG. We are grateful to the staff of the 12 public health centres and 12 general practitioner practices.

References

- Goldberg D, Huxley P. Common Mental Disorders: A Biosocial Model. Tavistock/Routledge,1992.
- 2 Lopez DA, Mathers DC, Ezzati M, Jamison TD, Murray JLC. Global Burden of Disease and Risk Factors. Oxford University Press and The World Bank, 2006.
- 3 Patel V, Simon G, Chowdhary N, Kaaya S, Araya R. Packages of care for depression in low- and middle-income countries. *PLoS Med* 2009; 6: e1000159.
- 4 Wang PS, Aguilar-Gaxiola S, Alonso J, Angermeyer MC, Borges G, Bromet EJ, et al. Use of mental health services for anxiety, mood, and substance disorders in 17 countries in the WHO world mental health surveys. *Lancet* 2007; 370: 841–50.
- 5 Gilbody S, Whitty P, Grimshaw J, Thomas R. Educational and organizational interventions to improve the management of depression in primary care: a systematic review. JAMA 2003; 289: 3145–51.

- 6 Araya R, Rojas G, Fritsch R, Gaete J, Simon G, Peters TJ. Treating depression in primary care among low-income women in Santiago, Chile: a randomised controlled trial. *Lancet* 2003; 361: 995–1000.
- 7 World Health Organization. The ICD-10 Classification of Mental and Behavioural Disorders: Clinical Descriptions and Diagnostic Guidelines. WHO, 1992.
- 8 Patel V, Weiss H, Chowdhary N, Naik S, Pednekar S, Chatterjee S, et al. Effectiveness of an intervention led by lay health counsellors for depressive and anxiety disorders in primary care in Goa, India (MANAS): a cluster randomised controlled trial. *Lancet* 2010: 376: 2086–95
- 9 Chatterjee S, Chowdhary N, Pednekar S, Cohen A, Andrew G, Araya R, et al. Integrating evidence-based treatments for common mental disorders in routine primary care: feasibility and acceptability of the MANAS intervention in Goa, India. World Psychiatry 2008; 7: 45–53.
- 10 Patel V, Araya R, Chowdhary N, King M, Kirkwood B, Nayak S, et al. Detecting common mental disorders in primary care in India: a comparison of five screening questionnaires. *Psychol Med* 2008; 38: 221–8.
- 11 Goldberg D. GHQ-12. nferNelson, 1978.
- 12 Lewis G, Pelosi A, Araya R, Dunn G. Measuring psychiatric disorder in the community: a standardized assessment for use by lay interviewers. *Psychol Med* 1992; 22: 465–86.
- 13 Patel VH, Kirkwood BR, Pednekar S, Araya R, King M, Chisholm D, et al. Improving the outcomes of primary care attenders with common mental disorders in developing countries: a cluster randomized controlled trial of a collaborative stepped care intervention in Goa, India. *Trials* 2008; 9: 4.
- 14 Patel V, Chisholm D, Rabe-Hesketh S, Dias-Saxena F, Andrew G, Mann A. The efficacy and cost-effectiveness of a drug and psychological treatment for common mental disorders in general health care in Goa, India: a randomised controlled trial. *Lancet* 2003; 361: 33–9.
- 15 Araya R, Rojas G, Fritsch R, Gaete J, Simon G, Peters TJ. Treating depression in primary care among low-income women in Santiago, Chile: a randomised controlled trial. *Lancet* 2003: 361: 995–1000.
- 16 Chowdhary N, Chatterjee S, Patel V. Manual for Health Counselors: The Manas Programme. Sangath, 2011. (http://www.sangath.com/images/file/ Manas-health-counselor-training-manual-draft.pdf).
- 17 Verdeli H, Clougherty K, Bolton P, Speelman L, Lincoln N, Bass J, et al. Adapting group interpersonal psychotherapy for a developing country: experience in rural Uganda. World Psychiatry 2004; 2: 113–20.
- 18 Pereira B, Andrew G, Pednekar S, Pai R, Pelto P, Patel V. The explanatory models of depression in low income countries: listening to women in India. J Affect Disord 2007; 102: 209–18
- 19 Patel V, Pereira J, Mann A. Somatic and psychological models of common mental disorders in India. *Psychol Med* 1998; 28: 135–43.
- 20 Patel V, Kirkwood BR, Pednekar S, Pereira B, Barros P, Fernandes J, et al. Gender disadvantage and reproductive health risk factors for common mental disorders in women: a community survey in India. Arch Gen Psychiatry 2006; 63: 404–13.
- 21 World Health Organization. World Health Organization Disability Assessment Schedule II (WHODAS II). WHO, 2001.
- 22 Von Korff M, Ustun TB, Ormel J, Kaplan I, Simon G. Self-report disability in an international primary care study of psychological illness. *J Clin Epidemiol* 1996; 49: 297–303.
- 23 Patel V, Pereira J, Coutinho L, Fernandes R, Fernandes J, Mann A. Poverty, psychological disorder & disability in primary care attenders in Goa, India. Br J Psychiatry 1998; 171: 533–6.
- 24 Hayes R, Moulton LH. Cluster randomised trials: a practical approach. CRC Press LLC, 2009.
- 25 Cheung YB, Jeffries D, Thomson A, Milligan P. A simple approach to test for interaction between intervention and an individual-level variable in community randomized trials. *Trop Med Int Health* 2008; 13: 247–55.
- 26 Vijayakumar L, Nagaraj K, Pirkis J, Whiteford H. Suicide in developing countries (1): frequency, distribution, and association with socioeconomic indicators. *Crisis* 2005; 26: 104–11.
- 27 Rojas G, Fritsch R, Solis J, Jadresic E, Castillo C, Gonzalez M, et al. Treatment of postnatal depression in low-income mothers in primary-care clinics in Santiago, Chile: a randomised controlled trial. *Lancet* 2007; 370: 1629–37.
- 28 World Health Organization. Mental Illness in General Health Care: An International Study. John Wiley & Sons, 1995.







Data supplement

Diagnostic group at baseline	Common mental disorder prevalence	Suicide attempts/plans	
CD-10 diagnosis group			
Collaborative stepped care, n (%)	1011 (34.2)	83 (8.9)	
Enhanced usual care, n (%)	1352 (40.6)	196 (18.6)	
Risk ratio (95% CI) ^a	0.90 (0.72–1.13)	0.60 (0.26-1.37)	
P for risk ratio = 1	0.34	0.20	
P for effect modification by phase	0.01	0.82	
CD-10 depression subgroup			
Collaborative stepped care, n (%)	333 (42.1)	28 (13.9)	
Enhanced usual care, n (%)	610 (45.8)	106 (22.6)	
Risk ratio (95% CI) ^a	0.95 (0.76–1.19)	0.59 (0.32-1.11)	
P for risk ratio = 1	0.62	0.10	
P for effect modification by phase	0.03	0.73	
Screen-positive group			
Collaborative stepped care, n (%)	1117 (30.5)	96 (8.5)	
Enhanced usual care, n (%)	1569 (37.7)	225 (17.4)	
Risk ratio (95% CI) ^a	0.85 (0.66–1.09)	0.60 (0.25-1.46)	
P for risk ratio = 1	0.18	0.24	
P for effect modification by phase	0.02	0.73	
Subthreshold symptoms subgroup			
Collaborative stepped care, n (%)	106 (12.7)	13 (5.1)	
Enhanced usual care, n (%)	217 (23.5)	29 (12.5)	
Risk ratio (95% CI) ^a	0.52 (0.29–0.92)	0.66 (0.34–1.29)	
P for risk ratio = 1	0.03	0.20	
P for effect modification by phase	0.55	0.53	

	Total disability days				
Diagnostic group at baseline	Mean CIS-R score	in past 30 days	WHODAS disability scores		
ICD-10 diagnosis group					
Collaborative stepped care, n (%)	9.39 (-59.1)	8.16	16.69		
Enhanced usual care, n (%)	11.29 (-49.4)	10.21	17.11		
Mean difference (95% CI) ^a	-1.81 (-3.65 to 0.04)	-1.92 (-3.99 to 0.14)	-0.27 (-1.52 to 0.99)		
P for risk ratio = 1	0.05	0.07	0.65		
P for effect modification by phase	0.02	0.02	0.08		
ICD-10 depression subgroup					
Collaborative stepped care, n (%)	10.95 (-61.6)	9.18	17.07		
Enhanced usual care, n (%)	12.82 (-51.9)	11.20	17.68		
Mean difference (95% CI) ^a	-2.15 (-4.29 to -0.01)	-2.34 (-4.75 to 0.07)	-0.56 (-1.75 to 0.64)		
P for risk ratio = 1	0.05	0.07	0.33		
P for effect modification by phase	0.06	0.08	0.07		
Screen-positive group					
Collaborative stepped care, n (%)	8.66 (-57.0)	7.66	16.44		
Enhanced usual care, n (%)	10.58 (-45.3)	9.75	16.84		
Mean difference (95% CI) ^a	-1.90 (-3.79 to -0.01)	-2.05 (-4.11 to 0.02)	-0.28 (-1.52 to 0.95)		
P for risk ratio = 1	0.05	0.05	0.63		
P for effect modification by phase	0.03	0.02	0.08		
Subthreshold symptoms subgroup					
Collaborative stepped care, n (%)	5.55 (-27.9)	5.31	15.50		
Enhanced usual care, n (%)	7.39 (-1.5)	7.69	15.66		
Mean difference (95% CI) ^a	-2.03 (-4.04 to -0.01)	-2.73 (-5.30 to -0.15)	-0.26 (-1.39 to 0.88)		
P for risk ratio = 1	0.05	0.04	0.63		
P for effect modification by phase	0.20	0.10	0.06		

Diagnostic group at baseline	Public health centre facilities	Private general practitioner facilitie
ICD-10 diagnosis group		
Collaborative stepped care, n (%)	16.69	16.70
Enhanced usual care, n (%)	18.16	16.07
Mean difference (95% CI) ^a	-1.30 (-3.33 to 0.73)	0.79 (-1.16 to 2.73)
P	0.15	0.38
ICD-10 depression subgroup		
Collaborative stepped care, n (%)	16.90	17.23
Enhanced usual care, n (%)	18.69	16.67
Mean difference (95% CI) ^a	-1.84 (-4.33 to 0.65)	0.39 (-1.99 to 2.76)
P	0.11	0.72
Screen-positive group		
Collaborative stepped care, n (%)	16.34	16.54
Enhanced usual care, n (%)	17.80	15.85
Mean difference (95% CI) ^a	-1.28 (-3.24 to 0.68)	0.77 (-1.13 to 2.68)
P	0.14	0.37
Subthreshold symptoms subgroup		
Collaborative stepped care, n (%)	15.21	15.79
Enhanced usual care, n (%)	16.43	14.89
Mean difference (95% CI) ^a	-1.22 (-2.89 to 0.46)	0.74 (-1.05 to 2.53)
P	0.11	0.37

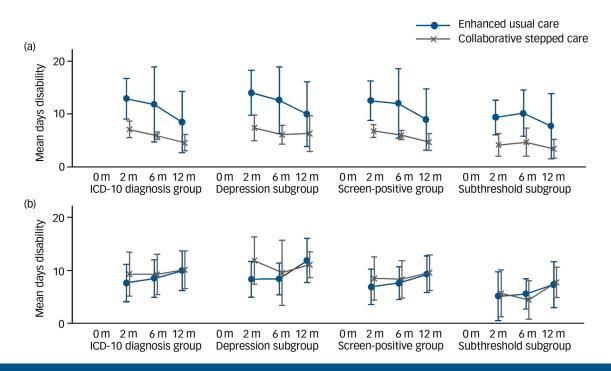


Fig. DS1 Impact of intervention on disability days (days out of or of reduced work in previous 30 days) at 2, 6 and 12 months. (a) Public facilities, (b) private facilities.

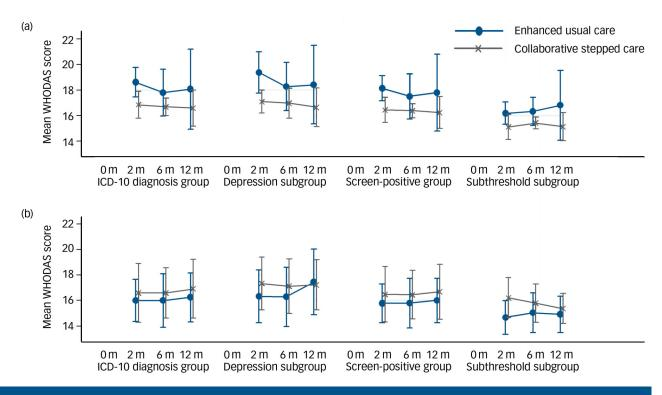


Fig. DS2 Impact of the intervention on total disability scores (World Health Organization Disability Assessment Schedule II (WHODAS)) at 2, 6 and 12 months. (a) Public facilities, (b) private facilities.



Data supplement

Diagnostic group at baseline	Common mental disorder prevalence	Suicide attempts/plans	
CD-10 diagnosis group			
Collaborative stepped care, n (%)	1011 (34.2)	83 (8.9)	
Enhanced usual care, n (%)	1352 (40.6)	196 (18.6)	
Risk ratio (95% CI) ^a	0.90 (0.72–1.13)	0.60 (0.26-1.37)	
P for risk ratio = 1	0.34	0.20	
P for effect modification by phase	0.01	0.82	
CD-10 depression subgroup			
Collaborative stepped care, n (%)	333 (42.1)	28 (13.9)	
Enhanced usual care, n (%)	610 (45.8)	106 (22.6)	
Risk ratio (95% CI) ^a	0.95 (0.76–1.19)	0.59 (0.32-1.11)	
P for risk ratio = 1	0.62	0.10	
P for effect modification by phase	0.03	0.73	
Screen-positive group			
Collaborative stepped care, n (%)	1117 (30.5)	96 (8.5)	
Enhanced usual care, n (%)	1569 (37.7)	225 (17.4)	
Risk ratio (95% CI) ^a	0.85 (0.66–1.09)	0.60 (0.25-1.46)	
P for risk ratio = 1	0.18	0.24	
P for effect modification by phase	0.02	0.73	
Subthreshold symptoms subgroup			
Collaborative stepped care, n (%)	106 (12.7)	13 (5.1)	
Enhanced usual care, n (%)	217 (23.5)	29 (12.5)	
Risk ratio (95% CI) ^a	0.52 (0.29–0.92)	0.66 (0.34–1.29)	
P for risk ratio = 1	0.03	0.20	
P for effect modification by phase	0.55	0.53	

	Total disability days				
Diagnostic group at baseline	Mean CIS-R score	in past 30 days	WHODAS disability scores		
ICD-10 diagnosis group					
Collaborative stepped care, n (%)	9.39 (-59.1)	8.16	16.69		
Enhanced usual care, n (%)	11.29 (-49.4)	10.21	17.11		
Mean difference (95% CI) ^a	-1.81 (-3.65 to 0.04)	-1.92 (-3.99 to 0.14)	-0.27 (-1.52 to 0.99)		
P for risk ratio = 1	0.05	0.07	0.65		
P for effect modification by phase	0.02	0.02	0.08		
ICD-10 depression subgroup					
Collaborative stepped care, n (%)	10.95 (-61.6)	9.18	17.07		
Enhanced usual care, n (%)	12.82 (-51.9)	11.20	17.68		
Mean difference (95% CI) ^a	-2.15 (-4.29 to -0.01)	-2.34 (-4.75 to 0.07)	-0.56 (-1.75 to 0.64)		
P for risk ratio = 1	0.05	0.07	0.33		
P for effect modification by phase	0.06	0.08	0.07		
Screen-positive group					
Collaborative stepped care, n (%)	8.66 (-57.0)	7.66	16.44		
Enhanced usual care, n (%)	10.58 (-45.3)	9.75	16.84		
Mean difference (95% CI) ^a	-1.90 (-3.79 to -0.01)	-2.05 (-4.11 to 0.02)	-0.28 (-1.52 to 0.95)		
P for risk ratio = 1	0.05	0.05	0.63		
P for effect modification by phase	0.03	0.02	0.08		
Subthreshold symptoms subgroup					
Collaborative stepped care, n (%)	5.55 (-27.9)	5.31	15.50		
Enhanced usual care, n (%)	7.39 (-1.5)	7.69	15.66		
Mean difference (95% CI) ^a	-2.03 (-4.04 to -0.01)	-2.73 (-5.30 to -0.15)	-0.26 (-1.39 to 0.88)		
P for risk ratio = 1	0.05	0.04	0.63		
P for effect modification by phase	0.20	0.10	0.06		

Diagnostic group at baseline	Public health centre facilities	Private general practitioner facilitie
ICD-10 diagnosis group		
Collaborative stepped care, n (%)	16.69	16.70
Enhanced usual care, n (%)	18.16	16.07
Mean difference (95% CI) ^a	-1.30 (-3.33 to 0.73)	0.79 (-1.16 to 2.73)
P	0.15	0.38
ICD-10 depression subgroup		
Collaborative stepped care, n (%)	16.90	17.23
Enhanced usual care, n (%)	18.69	16.67
Mean difference (95% CI) ^a	-1.84 (-4.33 to 0.65)	0.39 (-1.99 to 2.76)
P	0.11	0.72
Screen-positive group		
Collaborative stepped care, n (%)	16.34	16.54
Enhanced usual care, n (%)	17.80	15.85
Mean difference (95% CI) ^a	-1.28 (-3.24 to 0.68)	0.77 (-1.13 to 2.68)
P	0.14	0.37
Subthreshold symptoms subgroup		
Collaborative stepped care, n (%)	15.21	15.79
Enhanced usual care, n (%)	16.43	14.89
Mean difference (95% CI) ^a	-1.22 (-2.89 to 0.46)	0.74 (-1.05 to 2.53)
P	0.11	0.37




Fig. DS1 Impact of intervention on disability days (days out of or of reduced work in previous 30 days) at 2, 6 and 12 months. (a) Public facilities, (b) private facilities.




Fig. DS2 Impact of the intervention on total disability scores (World Health Organization Disability Assessment Schedule II (WHODAS)) at 2, 6 and 12 months. (a) Public facilities, (b) private facilities.