

Effectiveness of interventions to improve drinking water, sanitation, and handwashing with soap on risk of diarrhoeal disease in children in low-income and middle-income settings: a systematic review and meta-analysis

oa

Lancet 2022; 400: 48-59

Department of Environmental, Climate Change and Health.

Department of Environmental

V Bauza PhD, Prof T Clasen PhD) and The Hubert Department of

Global Health (B A Caruso PhD),

Rollins School of Public Health,

Emory University, Atlanta, GA, USA: Institute for Health Metrics and Evaluation,

Seattle, WA, USA (M Brauer ScD,

J Stanaway PhD, JT Zhao MS);

British Columbia, Vancouver,

Faculty of Infectious Tropical Disease, London School of

Hygiene & Tropical Medicine, London, UK (O Cumming MSc,

| Ross PhD): Department of Environmental Health Sciences

and Technology, Faculty of

University, Jimma, Ethiopia

(Prof A Ambelu PhD); Division of Epidemiology and **Biostatistics**, School of Public

Health, University of California,

A Mertens PhD); UNICEF Middle

East and North Africa, Amman,

Department of Environmental Sciences and Engineering,

Gillings School of Global Public Health, University of North

Carolina at Chapel Hill, NC, USA

Jordan (R Bain MEng):

(J Brown PhD)

Public Health, limma

Berkeley, CA, USA (B F Arnold PhD, Prof J M Colford Jr PhD,

Department of Disease Control,

School of Population and Public Health, University of

BC, Canada (M Brauer);

University of Washington,

Health (S Hubbard MPH

Prof M C Freeman PhD,

WHO, Geneva, Switzerland (J Wolf PhD, B Gordon MSc,

See Comment page 5

R B Johnston PhD.

A Prüss-Ustün PhD. S Boisson PhD); Gangarosa Jennyfer Wolf, Sydney Hubbard, Michael Brauer, Argaw Ambelu, Benjamin F Arnold, Robert Bain, Valerie Bauza, Joe Brown, Bethany A Caruso, Thomas Clasen, John M Colford Jr, Matthew C Freeman, Bruce Gordon, Richard B Johnston, Andrew Mertens, Annette Prüss-Ustün, Ian Ross, Jeffrey Stanaway, Jeff T Zhao, Oliver Cumming, Sophie Boisson

Summary

Background Estimates of the effectiveness of water, sanitation, and hygiene (WASH) interventions that provide high levels of service on childhood diarrhoea are scarce. We aimed to provide up-to-date estimates on the burden of disease attributable to WASH and on the effects of different types of WASH interventions on childhood diarrhoea in low-income and middle-income countries (LMICs).

Methods In this systematic review and meta-analysis, we updated previous reviews following their search strategy by searching MEDLINE, Embase, Scopus, Cochrane Library, and BIOSIS Citation Index for studies of basic WASH interventions and of WASH interventions providing a high level of service, published between Jan 1, 2016, and May 25, 2021. We included randomised and non-randomised controlled trials conducted at household or community level that matched exposure categories of the so-called service ladder approach of the Sustainable Development Goal (SDG) for WASH. Two reviewers independently extracted study-level data and assessed risk of bias using a modified Newcastle-Ottawa Scale and certainty of evidence using a modified Grading of Recommendations, Assessment, Development, and Evaluation approach. We analysed extracted relative risks (RRs) and 95% CIs using random-effects meta-analyses and meta-regression models. This study is registered with PROSPERO, CRD42016043164.

Findings 19837 records were identified from the search, of which 124 studies were included, providing 83 water (62616 children), 20 sanitation (40799 children), and 41 hygiene (98416 children) comparisons. Compared with untreated water from an unimproved source, risk of diarrhoea was reduced by up to 50% with water treated at point of use (POU): filtration (n=23 studies; RR 0.50 [95% CI 0.41-0.60]), solar treatment (n=13; 0.63 [0.50-0.80]), and chlorination (n=25; 0.66 [0.56-0.77]). Compared with an unimproved source, provision of an improved drinking water supply on premises with higher water quality reduced diarrhoea risk by 52% (n=2; 0.48 [0.26-0.87]). Overall, sanitation interventions reduced diarrhoea risk by 24% (0.76 [0.61-0.94]). Compared with unimproved sanitation, providing sewer connection reduced diarrhoea risk by 47% (n=5; 0.53 [0.30-0.93]). Promotion of handwashing with soap reduced diarrhoea risk by 30% (0.70 [0.64-0.76]).

Interpretation WASH interventions reduced risk of diarrhoea in children in LMICs. Interventions supplying either water filtered at POU, higher water quality from an improved source on premises, or basic sanitation services with sewer connection were associated with increased reductions. Our results support higher service levels called for under SDG 6. Notably, no studies evaluated interventions that delivered access to safely managed WASH services, the level of service to which universal coverage by 2030 is committed under the SDG.

Funding WHO, Foreign, Commonwealth & Development Office, and National Institute of Environmental Health Sciences.

Copyright © 2022 World Health Organization; licensee Elsevier. This is an Open Access article published under the CC BY 3.0 IGO license which permits unrestricted use, distribution, and reproduction in any medium, provided the original work is properly cited. In any use of this article, there should be no suggestion that WHO endorses any specific organisation, products or services. The use of the WHO logo is not permitted. This notice should be preserved along with the article's original URL.

Introduction

Safe and reliable drinking water, sanitation that separates excreta from human contact, and handwashing with soap at key times, such as after potential faecal contact and before eating or preparing food, have positive effects on health and social and economic wellbeing.1-5 However, quantification of the global burden of disease related to improvements to water, sanitation, and hygiene (WASH)

Research in context

Evidence before this study

Previous systematic reviews have consistently found that interventions improving drinking water, sanitation, and hygiene (WASH) reduce incidence of childhood diarrhoea. However, these analyses have often not considered intervention types extending beyond basic WASH services, such as drinking water delivered on premises, of high quality, or that is continuously available, or sanitation that safely disposes excreta or removes and safely treats it offsite. We searched Ovid MEDLINE, Embase, Scopus, Cochrane Library, and BIOSIS Citation Index for studies on WASH published between Jan 1, 1970, and May 25, 2021, that matched exposure scenarios informed by the service ladder approach of the Sustainable Development Goal (SDG) targets for WASH. This systematic review contains evidence from 124 WASH interventions.

Added value of this study

This systematic review and meta-analysis examines the effect of different types of WASH intervention, matching the transitions envisaged under SDG 6. The study provides updated exposure-response relationships between higher levels of WASH services, such as safely managed drinking water, sewered sanitation, and handwashing with soap, and occurrence of

is limited by the challenge of securing reliable estimates of risk from diverse settings, conditions, and populations.³⁶ The UN's Sustainable Development Goals (SDGs) include dedicated WASH targets (SDGs 6.1 and 6.2), which explicitly emphasise equity, address hygiene, and call for higher levels of drinking water and sanitation services for all,⁷ and are linked to all other SDGs.⁸

According to the WHO–UNICEF Joint Monitoring Programme for Water Supply, Sanitation and Hygiene, in 2020, 2.0 billion people did not have access to safely managed drinking water services, 3.6 billion did not have access to safely managed sanitation services, and 2.3 billion did not have access to handwashing facilities with soap and water at home.⁹ Unsafe WASH is estimated to cause more than 1 million deaths from infectious diseases every year,^{6,10} with a disproportionate burden on children younger than 5 years. These estimates are not disaggregated by sex, despite calls and guidelines to do so in public health^{11,12} and in the WASH sector.¹³

Previous systematic reviews on WASH interventions and diarrhoea provided effect estimates for basic sanitation interventions³ or point-of-use (POU) water treatment.¹ A systematic review focusing on the effects of sewerage on incidence of diarrhoea included intervention and non-intervention studies, and searched the literature from Jan 1, 1966, to Feb 28, 2010.¹⁴ A systematic review on different types of WASH interventions searched the literature up to early 2016 and found only one study reporting provision of higher-quality piped water and two studies of continuous water supply.⁵ diarrhoea. These new estimates for the effect of different WASH services on diarrhoeal disease provide new information to support policy and investment decisions. They are also essential for up-to-date assessments of the burden of diarrhoeal disease attributable to WASH. Pooled effect sizes for higher level WASH services are important because they allow for more ambitious minimum risk exposure levels, which have a direct influence on the size, accuracy, and relevance of the estimated disease burden attributable to unsafe WASH.

Implications of all the available evidence

The effects of WASH interventions on childhood diarrhoea are determined by the level of service achieved. Although a substantial body of evidence is available from interventions of basic WASH services (eg, simple improved drinking water or sanitation, or point-of-use drinking water treatment), evidence from interventions providing higher levels of WASH services remains scarce. Our analysis suggests that WASH services extending beyond basic WASH services are needed to achieve increased benefits on health. Notably, no intervention was identified that delivered access to safely managed WASH services, which are the metrics used to monitor the SDG targets of safe drinking water and adequate sanitation for all by 2030.

In 2021, a *Lancet* Commission on WASH and health was published.¹⁵ For the work of the Commission, updated estimates of disease burden attributable to WASH are needed, which require up-to-date estimates for the effect of different WASH exposures on risk of diarrhoea. This process is being done in collaboration between several institutions, with the aim of achieving greater alignment between previously divergent burden of disease estimates.^{6,10} The findings of many interventions providing different levels of WASH services have been published since the last systematic review of WASH interventions.⁵ These results include those from three large, high-quality WASH trials, which led to discussion and questions about the health effects of basic WASH interventions (eg, provision of improved latrines or POU treatment of drinking water).¹⁶

Frequently updated exposure–response relationships from systematic reviews are also needed for annual reporting of progress towards SDG 3 to ensure health and wellbeing for all, and specifically for target 3.9.2 on WASH-related mortality.¹⁷ We aimed to provide up-to-date estimates for the effect of both basic WASH interventions and WASH interventions that deliver higher levels of service, such as safely managed drinking water and sanitation, on risk of childhood diarrhoea in low-income and middle-income countries (LMICs).

Methods

Search strategy and selection criteria

This systematic review and meta-analysis was conducted across multiple institutions, including WHO and the

Correspondence to: Dr Jennyfer Wolf, Department of Environmental, Climate Change and Health, WHO, Geneva 1211, Switzerland wolfj@who.int

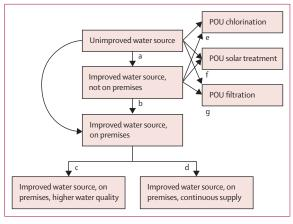


Figure 1: Exposure scenario for drinking water services POU=point-of-use.

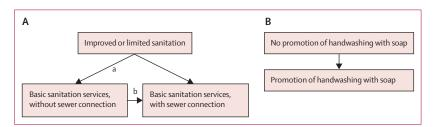


Figure 2: Exposure scenario for sanitation (A) and hygiene (B) services

Institute for Health Metrics and Evaluation. On Sept 25, 2020, and again on June 23, 2021, we searched Ovid MEDLINE, Embase, Scopus, Cochrane Library, and BIOSIS Citation Index (Web of Knowledge) using both key words and Medical Subject Headings terms. The search strategy and a full list of search terms are provided in appendix 1 (p 1). This search included literature published between Jan 1, 2016, and May 25, 2021. Including the results from two previous systematic reviews, this systematic review covered studies published from Jan 1, 1970.^{5,18} Studies were included if they were published in a peer-reviewed scientific journal in English or French, or had been assessed according to transparent criteria for methodological quality in a previously conducted systematic review.

Eligible study designs were randomised studies,

including individual and cluster-randomised controlled

trials, and non-randomised and quasi-randomised

studies, including those with cohort, case-control,

cross-sectional, controlled before-and-after, and inter-

rupted time-series designs. Only studies of inter-

ventions were eligible for this systematic review.19

Eligible interventions were those improving household or community water supply, sanitation, and hygiene

services, and promotion or provision of POU water

treatment or promotion of handwashing with soap

alone or in combination with broader hygiene

promotion that matched our exposure scenarios

(figures 1, 2). To meet the eligibility criteria, inter-

See Online for appendix 1

ventions needed to be compared against a control group that either did not receive the intervention or received a different intervention type or placebo.

We included single and combined water and sanitation interventions that reported relative risk (RR) estimates and confidence intervals, or the relevant data to calculate them. Interventions including both a drinking water and sanitation component matching our exposure scenarios (figures 1, 2) were included in the water and sanitation analyses. Given that handwashing interventions are often added as an additional component to water and sanitation interventions, studies included in the hygiene analysis needed to report effect estimates separately for the handwashing intervention (ie, a separate handwashing group) or have the handwashing intervention as the main intervention component. We only included handwashing interventions that promoted handwashing or improved access to handwashing facilities and materials; and we excluded interventions exclusively concerning hand sanitisers (eg, alcohol-based hand gels). Interventions promoting handwashing with soap that also involved messages on drinking water and sanitation behaviour or access were included in the hygiene analysis, but not in the water or sanitation analyses.²⁰⁻²² For water and sanitation interventions, we restricted study location to households in LMICs²³ and in low-income settings in high-income countries.24 Handwashing interventions performed in day-care centres or day-care homes for children, and primary schools from high-income countries were included for consistency with other reviews² and because we assumed that these settings represented an increased potential for transmission of faecal pathogens. We excluded studies of WASH interventions in which the study population was considered to be non-representative of the general population with regard to the exposureoutcome relationship of interest (eg, interventions targeting HIV-positive communities, interventions in refugee camps, or hospital patients).

We used Covidence software for systematic reviews (Veritas Health Innovation, Melbourne, VIC, Australia) for data de-duplication throughout full-text review. Two reviewers (JW and SH) screened study titles, abstracts, and full texts. These two reviewers were not involved in any of the included studies as a result of this new search. Any conflicts between the reviewers were resolved through consensus with a third reviewer (SB). The same two reviewers independently extracted data and assessed risk of bias. Any conflicts between reviewers over data extraction and bias assessment were resolved by discussion.

Data analysis

We extracted summary-level effect estimates on occurrence of diarrhoeal disease, baseline data on study setting, time from intervention implementation to health effect assessment in months, reference WASH service levels, types and number of study population, and type of

intervention. We preferably extracted data disaggregated by sex on morbidity from diarrhoea in children younger than 5 years; however, if these data were not available, we included non-disaggregated estimates for all ages (including adults) or older children (aged \geq 5 years). Data were extracted using a structured format, which had also been used in the two previous systematic reviews.^{5,18} Study authors were contacted when necessary data were not provided in the reports. We used Covidence for de-duplication of data. If the results of a study were published in both a report and a peer-reviewed journal article, data from the peer-reviewed journal article were extracted in priority. If required data were reported in the report only, these data would be extracted instead. We extracted adjusted RRs from intention-to-treat

analysis in the following order of preference: longitudinal prevalence ratio,²⁵ prevalence ratio or risk ratio, (incidence) rate ratio, and odds ratio. When necessary, we calculated RRs and 95% CI from available data. Standard errors of the log RRs were calculated with standard formulae.²⁶ Odds ratios were converted to RRs when the risk of the control group was reported.27 Risk ratios, prevalence ratios, and rate ratios were combined without conversion. In the case of multiple comparisons within a single study, we included effect estimates from independent subgroups compared with those from separate control groups, but derived a single pairwise comparison for studies without separate control groups. Further detail on multiple comparisons within a single study is provided in appendix 2 (p 3).

Risk of bias in individual studies was assessed by use of a modified Newcastle-Ottawa Scale,28 considering seven areas of bias: selection bias, response bias, follow-up bias, misclassification bias, assessment of bias in outcome, measurement of bias in outcome, and bias in analysis. Each study was assigned a score of up to nine, with a higher score indicating a smaller risk of bias (appendix 1 pp 2–4). We assessed the body of evidence by intervention type using a modified Grading of Recommendations, Assessment, Development, and Evaluation (GRADE) approach.²⁹ We then used the five GRADE criteria to potentially downgrade the initial rating: risk of bias in individual studies, inconsistency ($I^2 > 90\%$), indirectness, imprecision, and publication bias (appendix 2 pp 22-23).

The WASH exposure scenarios (figures 1, 2) followed definitions and exposure levels of the Joint Monitoring Programme for Water Supply, Sanitation and Hygiene service ladders (appendix 2 p 21) used for SDG monitoring,9 and were adapted on the basis of available evidence from intervention studies.

Random-effects meta-analyses conducted were separately for water, sanitation, and handwashing interventions. A random-effects meta-regression model was used to examine transitions according to WASH exposure scenarios, to take account of comparison WASH service levels, and to assess further covariates.

The transitions a to g in figure 1 and a to b in figure 2 present basic parameters, each represented by a covariate in the meta-regression model. All other transitions were coded as combinations of these parameters; for example, the transition from unimproved to improved, on premises, and higher water quality (a+b+c); figure 1) or the transition from unimproved or limited sanitation to basic sanitation services with sewer connection (a+b; figure 2). The model allowed for the indirect estimation of transitions that have not been directly observed, following the ideas of a network meta-analysis.30

In addition to these basic parameters, an additional covariate was included in the meta-regression models for water and sanitation to indicate whether or not the intervention was a combined WASH intervention (ie, combined with hygiene or sanitation in water studies or hygiene and water in sanitation studies). We assessed further covariates in separate meta-regression models (appendix 2 pp 13-14).

In the sensitivity analyses, we excluded studies reporting effect estimates for individuals of all ages or children older than 5 years, included results from analyses of survey data with particular matching techniques for comparability with the two previous reviews (appendix 1 p 9),^{5,18} excluded all studies published before 2010, and removed the two sanitation studies that did not account for clustering with the largest effect on diarrhoea (appendix 2 p 14).^{31,32}

All statistical analyses were done with Stata (version 14.2). A comparison of methods between the See Online for appendix 2 current and previous systematic reviews, including a discussion on adjustment for bias due to non-masking, is provided in appendix 2 (pp 2-3). This systematic review and meta-analysis followed Preferred Reporting Items for Systematic reviews and Meta-Analyses guidelines.33 This study is registered with PROSPERO, CRD42016043164.

Role of the funding source

The funders of the study had no role in study design, data collection, data analysis, data interpretation, or writing of the report.

Results

19837 records were identified from the search, of which 15281 were screened and 81 assessed for eligibility (figure 3). 23 new studies were added to the previous meta-analyses, including 12 new comparisons for the water analysis, seven for the sanitation analysis, and ten for the hygiene analysis. In total, 124 studies were included in this systematic review, with 83 drinking water comparisons (78 separate studies), 20 sanitation comparisons (19 separate studies), and 41 hygiene comparisons (41 separate studies). These included 12 studies that provided data on more than one analyses, two of which provided data on all three analyses (figure 3). Appendix 1 lists the 23 studies that were added from this

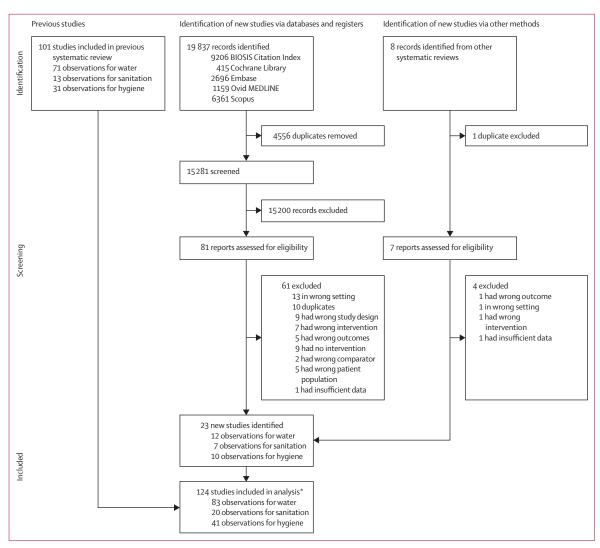


Figure 3: Study selection

*Including 78 separate studies for water comparisons, 19 separate studies for sanitation comparisons, and 41 separate studies for hygiene comparisons, as well as 12 studies that provided data on more than one analysis, two of which provided data on all three analyses.

review (p 10) and the 101 studies that were added from previous reviews (p 11). The total study population included 62 616 children in the drinking water analysis, 40 799 children in the sanitation analysis, and 98 416 children in the hygiene analysis. Details of individual studies, including effect sizes, randomisation status, setting, and intervention compliance, as well as a list of excluded interventions after full-text review, are provided in appendix 1 (pp 5–8). The pooled estimates from this meta-analysis are compared with those from other reviews in appendix 2 (pp 24–27).

The random-effects meta-analysis of all 83 drinking water comparisons resulted in a pooled RR of 0.68 (95% CI 0.63-0.74) with an I^2 of 92%, indicating considerable heterogeneity of effect estimates between studies. The random-effects meta-regression model of drinking water interventions according to figure 1

indicated that provision of improved drinking water on premises with higher water quality or POU filtration was associated with a larger reduction in risk of diarrhoea than were other intervention types. Compared with untreated water from an unimproved source, diarrhoea risk was reduced by 52% (n=2; 0.48 [0.26-0.87]) with provision of an improved drinking water supply on premises with higher water quality and by up to 50% with water treated at POU: filtration (n=23 studies; RR 0.50 [95% CI 0.41–0.60]), solar treatment (n=13; 0.63 [0.50-0.80]), and chlorination (n=25; 0.66 [0.56-0.77]; table 1). The meta-regression model explained 11% of the between-study variance of drinking water studies. Further examined covariates, including improved sanitation (p=0.35) and rural setting (p=0.37), were not associated with risk of diarrhoeal disease; appendix 2 p 13).

	Improved source, not on premises	Improved source, on premises	Improved source, on premises, higher water quality*	Improved source, on premises, continuous supply†	POU chlorination	POU solar treatment	POU filtration	
Unimproved	Unimproved							
RR (95% CI)	0.81 (0.70-0.94)	0.79 (0.60–1.03)	0.48 (0.26-0.87)	0.73 (0.37–1.44)	0.66 (0.56–0.77)	0.63 (0.50–0.80)	0.50 (0.41-0.60)	
p value	0.0060	0.076	0.017	0.36	<0.0001	0.0002	<0.0001	
Improved, not on premises								
RR (95% CI)		0.97 (0.75-1.25)	0.59 (0.32-1.07)	0.90 (0.46–1.77)	0.81 (0.68-0.95)	0.78 (0.63-0.96)	0.61 (0.49-0.75)	
p value		0.79	0.081	0.75	0.012	0.023	<0.0001	
Improved, or	n premises							
RR (95% CI)			0.61 (0.35–1.05)	0.93 (0.50-1.74)				
p value			0.072	0.82				
Results are adjusted for combined intervention (RR 0-89 [95% CI 0-74-1-08]). POU=point-of-use. RR=relative risk. *Based on two studies. ^{24,34} †Based on one study. ³⁵								
Table 1: Results of the meta-regression model for water supply interventions								

POU interventions were graded as moderate certainty evidence and all other water interventions as very low certainty evidence (appendix 2 pp 22–24). Only four studies of drinking water (three POU filter studies^{36–38} and one POU chlorine study³⁹) reported results by sex; thus, our estimates are not disaggregated by sex (appendix 1 pp 5–7). A qualitative description of studies that reported results by sex is provided in appendix 2 (p 16).

Overall, the random-effects meta-analysis of all 20 sanitation comparisons showed a reduction in risk of diarrhoea of 24% (RR 0.76 [95% CI 0.61–0.94]), with an I² of 96% (appendix 2 p 10). Results of the random-effects meta-regression model according to figure 2 indicated that provision of basic sanitation services with sewer connection was associated with a 47% reduction (0.53)[0.30-0.93]) in risk of diarrhoea, when tested against unimproved or limited sanitation. Basic sanitation without sewer connection was associated with a 21% reduction (0.79 [0.61-1.03]) in risk of diarrhoea when tested against unimproved or limited sanitation (table 2). The meta-regression model explained 17% of the between-study variance of sanitation studies. Sanitation interventions with a longer follow-up time (≥24 months) were associated with smaller reductions in diarrhoea (p=0.005). There was some evidence that reductions in diarrhoea through sanitation interventions were higher when drinking water was provided from an unimproved source (p=0.10) and the study was non-randomised (p=0.06). No effect was found for other covariates (p>0.10; appendix 2 pp 13-14). Results from the subgroup metaanalysis of sanitation intervention types are provided in appendix 2 (p 10).

Basic sanitation services without sewer connection were graded as moderate certainty evidence and basic sanitation services with sewer connection were graded as very low certainty evidence mainly due to the non-randomised study designs and high risk of bias in services with sewer connection (appendix 2 pp 22–24). No sanitation studies reported results by sex.

	Basic sanitation services, without sew connection (n=15)	Basic sanitation ver services, with sewer connection (n=5)					
Unimproved or limited sanitation							
RR (95% CI)	0.79 (0.61–1.03)	0.53 (0.30–0.93)					
p value	0.077	0.030					
Basic sanitation services, without sewer connection							
RR (95% CI)		0.66 (0.41-1.07)					
p value		0.089					
Results are adjusted for combined intervention (RR 0·95 [95% Cl 0·65–1·40]). RR=relative risk.							
Table 2: Results of the meta-regression model for sanitation interventions							

The random-effects meta-analysis of all 41 hygiene comparisons showed a reduction in risk of diarrhoea of 30% (RR 0.70 [95% CI 0.64-0.76]), with an I² of 90% (figure 4). Handwashing interventions were graded as moderate certainty evidence (appendix 2 pp 22–24). None of the covariates were associated with risk of diarrhoeal disease in the meta-regression analysis of handwashing interventions (appendix 2 p 14). A forest plot of the subgroup meta-analysis of low-income and middleincome settings versus high-income settings is shown in appendix 2 (p 12). Only one handwashing intervention reported results by sex.78 Forest plots by intervention type, results of sensitivity analyses, and details on GRADE rating are provided in appendix 2 (pp 3-12, 14-16, 22-24).

Discussion

In this systematic review and meta-analysis, we showed that WASH interventions reduced risk of diarrhoea. Drinking water interventions, specifically drinking water of higher quality and water filtered at POU, reduced risk of diarrhoea up to around 50%. Basic sanitation services without sewer connection resulted in a 21% reduction in

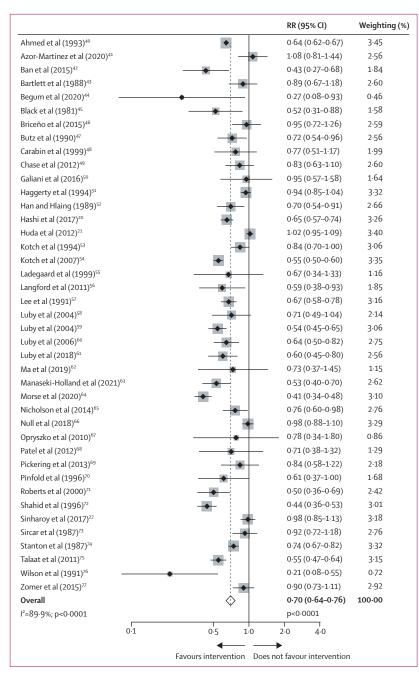


Figure 4: Effects of hygiene interventions on risk of diarrhoea Weights are from the random-effects model. RR=relative risk.

diarrhoea risk and basic sanitation services with sewer connection resulted in a 47% reduction, compared with unimproved or limited sanitation. Combining water or sanitation interventions with other WASH interventions did not substantially increase reduction in diarrhoea. Handwashing promotion with or without broader hygiene education reduced diarrhoea by 30%. Only five (4%) of 124 included studies reported results by sex, showing the extent to which reporting of sex-disaggregated data is specifically limited in this context.

We found no additional reduction in disease from supplying piped drinking water on premises, compared with other improved sources. This finding could be due to two possible explanations. First, piped water in resource-constrained settings might be at high risk of faecal contamination because of inadequate or no disinfection; microbial growth and biofilms; leaks compounded by low pressure and intermittency, leading to backflow or groundwater intrusion; and intentional breaking of pipes to gain water access.79,80 Second, intermittent piped water is a considerable issue in LMICs that affects both water quality and quantity, with hundreds of millions of people estimated to be affected.⁸⁰ Studies in Ethiopia and Egypt have provided evidence for a higher risk of diarrhoea among individuals with an intermittent piped water supply than among those with a continuous piped supply.^{81,82} Third, and related to the previous hypothesis, storage of drinking water is associated with considerable risk of recontamination83 and most of the piped water interventions on premises included in this analysis reported continuing household water storage.35,84-89

Other research suggests that providing water on premises is important for overall wellbeing⁹⁰ through benefits to quality of life, such as the ability to reallocate time previously used for water collection to income generation or leisure,⁹¹ positive health effects (eg, on musculoskeletal disorders),⁹² reduced labour and calorie expenditure,⁹³ and a potential increase in water quantity for other activities. These benefits might be particularly relevant for women who bear most of the burden of water collection globally.^{34,94}

We identified only two studies for the transition from improved water source on premises to improved source, on premises, and higher water quality,^{24,95} and one study for the transition from improved water source on premises to improved source, on premises, and continuous supply.85 In these interventions, drinking water was not free from microbial contamination^{24,95} and was still stored at household level⁸⁵ after intervention implementation. The two transitions to improved water source, on premises, and higher water quality and improved source, on premises, and continuous supply (figure 1) would ideally be combined into one transition that could more adequately represent safely managed drinking water services, as defined by the Joint Monitoring Programme for Water Supply, Sanitation and Hygiene. However, such a low-risk exposure level is currently not achieved in any study of drinking water in LMICs. Therefore, our largest estimated reduction in risk of diarrhoea from improvements to drinking water is likely to be an underestimate of what could be achieved by supplying safe and adequate drinking water.

Basic sanitation services without sewer connection were associated with a moderate reduction in risk of

diarrhoea. Interventions providing basic sanitation services might not be able to sufficiently reduce faecal environmental contamination.^{96–99} When considering basic sanitation, there was no evidence that risk of diarrhoea was associated with the level of community coverage (appendix 2 p 13). This finding could be due to how basic sanitation interventions often fail to adequately isolate excreta from the environment and due to human exposures at different stages along the sanitation chain, from containment to emptying, conveyance, treatment, and disposal or reuse.¹⁰⁰ In addition, basic sanitation services have shown low levels of actual use.^{96,101}

This meta-analysis suggests that sewered sanitation had a greater effect on health than did onsite sanitation; however, there are several explanations for this finding, such as increased community coverage for sewered interventions and intervention setting. The contexts in which sewered or onsite sanitation are the appropriate options and, thus, the settings of the intervention studies, are likely to differ (eg, population density or disease burden). Furthermore, much of sewered sanitation worldwide is not connected to adequate treatment of waste water, which results in high environmental contamination with faeces and subsequently increased risks of diarrhoeal disease in adjacent communities.102,103 However, the epidemiological studies identified in this systematic review did not examine the effects on downstream communities. In LMICs, the sanitary protection and effective treatment provided by both onsite and sewered sanitation systems are often of poor quality. There are major data gaps globally on the safe management of onsite and sewered sanitation services, including effective containment, faecal sludge management,9 and treatment of waste water, and we did not identify corresponding intervention studies. It is possible that greater effects on health could be achieved if excreta were safely managed along the full sanitation chain.

The pooled estimate for reduction in diarrhoea risk from handwashing interventions was based on interventions conducted at household level or community level in LMICs, as well as day-care institutions and primary schools in low-income, middle-income, and high-income settings. Around half of the handwashing interventions focused on handwashing promotion with or without soap provision, whereas the other half of interventions involved broader hygiene education, such as on food and kitchen hygiene or on safe drinking water and sanitation. Nevertheless, pooled RRs were remarkably close comparing household or community versus institutional setting, low-income, and middleincome versus high-income settings, or different hygiene interventions. A 30% reduction in the risk of diarrhoeal disease is impressive, given the known limitations of adherence to handwashing programmes. Given our reliance on interventions with suboptimal adherence, improvement in the fidelity of handwashing interventions would probably yield a greater impact on health.

This systematic review and meta-analysis has several limitations. We did not systematically search the grey literature, so we could have missed studies that were not published in peer-reviewed journals. Additionally, there was a potential for exposure misclassification, low compliance and response bias, and high heterogeneity across studies, as well as limitations related to the analysis at study level. Most of these limitations are reflected in the risk of bias and GRADE assessments and are also discussed in more detail in the previous publications.^{5,18} The choice of WASH components and intervention approaches often depend on the study context (eg, population density, existing coverage, and geography); therefore, direct comparison between WASH interventions and even within improvements along the WASH service ladders might be confounded.

We rated the body of evidence for WASH interventions between moderate and very low certainty evidence (appendix 2 pp 22–24), mainly because of nonrandomised study designs, risk of bias, and imprecision. Of note, the GRADE approach was developed for rating the evidence of health-care interventions.²⁹ Public health interventions, such as WASH, are often complex and contain several interacting components, require multiple behaviours and target groups, and are often inherently difficult to randomise or mask, which makes them more likely to be rated as low or very low certainty evidence compared with interventions that can be better controlled, such as clinical interventions.^{104,105}

Results of the preceding WASH review⁵ are largely consistent with the findings in this meta-analysis; however, this review found lower reductions in risk of diarrhoea with drinking water of higher quality supplied on premises. Scarce evidence was available for this exposure category; thus, addition of new evidence substantially changed estimates. A previous Cochrane review on drinking water interventions, which was last updated in 2014 and had narrower inclusion criteria than in this review, found similar RRs for water treatment at POU but did not provide pooled estimates for sourcebased water improvements, piped water to households, or higher water quality supplied on premises.¹ Freeman and colleagues' found an overall RR of 0.77 (95% CI 0.66-0.91) for the effect of sanitation interventions on risk of diarrhoea in children, which is close to our pooled estimate of all sanitation interventions. A systematic review looking specifically at the association between sewer connection and risk of diarrhoea found an overall RR of 0.70 (0.61-0.79) for all sewer studies and of 0.41(0.27-0.61) when sanitation service level at baseline or in the comparison group was very poor.14 A Cochrane review on handwashing promotion and risk of diarrhoea found similar point estimates for the effects of handwashing promotion on reduction in risk of diarrhoea in communities across LMICs (0.71 [0.62-0.81]) and in day-care facilities and schools in high-income countries (0.70 [0.58-0.85])² By contrast,

estimates used by the Global Burden of Diseases, Injuries, and Risk Factors Study (GBD) 2019¹⁰ differed from the findings of this systematic review and metaanalysis. GBD 2019 estimated substantially larger reductions in risk of diarrhoea with piped water compared with unimproved water (0.64 [0.56-0.73]), high-quality piped water compared with unimproved water (0.20 [0.09-0.49]), and compared with unimproved untreated water (0.09 [0.04-0.23]), and sewered sanitation or septic tanks compared with unimproved sanitation (0.31 [0.28-0.34]; appendix 2 pp 24–27).¹⁰⁶

Our findings suggest that movement up the water, sanitation, and hygiene ladders confers increased protection from diarrhoeal pathogens. This meta-analysis presents effect estimates by intervention type and by the respective comparison WASH exposure level, instead of combining results of heterogeneous water, sanitation, and hygiene interventions, and different comparison exposure levels. We believe that additional evidence on the provision of basic WASH services, such as POU water treatment, provision of basic sanitation services, and hygiene promotion, is unlikely to change the results of this analysis to a major extent. This assumption is supported by the comparison with results from previous reviews. Although evidence on the effects of providing drinking water of higher quality supplied on premises and basic sanitation services with sewer connection on health is scarce, data on the effects of supplying safely managed WASH services in LMICs are completely missing. Provision of safe WASH services would include a combination of providing clean and continuously available piped water into homes; access to sanitation at home that conveniently, safely, and effectively disposes of faeces; and access to basic hygiene services, which are essential for different hygiene behaviours. Without evidence on these transitions, which would ideally be delivered together and consider further disease pathways (eg, targeting animal faeces and food hygiene), we are not completely capturing the health gains that could be achieved by the provision of safe and adequate WASH services across LMICs.

Contributors

JW conceptualised the study, did the literature search, accessed and verified the data, analysed and interpreted the data, and wrote the original draft. SH did the literature search, accessed and verified the data, and interpreted the data. MB, JS, and JTZ conceptualised the study and interpreted the data. AA, BFA, RB, JB, TC, JMC, MCF, BG, and IR conceptualised the study. VB collected the data. BAC interpreted the data. RBJ and AP-U conceptualised and supervised the study, and interpreted the data. SB conceptualised and supervised the study, and interpreted the data. SB conceptualised the study, accessed and verified the data. All authors reviewed and edited the manuscript. All authors had full access to all the data in the study. JW, RBJ, OC, and SB had final responsibility for the decision to submit for publication.

Declaration of interests

JW and BG report grants from the UK Foreign, Commonwealth and Development Office, during the conduct of the study. SH reports grants from the National Institute of Environmental Health Sciences, during the conduct of the study. MB reports grants from Bill & Melinda Gates Foundation during the conduct of the study. BFA reports grants from National Institutes of Health, and grants and non-financial support from Bill & Melinda Gates Foundation, outside the submitted work. MCF reports personal fees from Reckitt, outside the submitted work. AM has received funding as a statistical consultant on *The Lancet* Commission on water, sanitation and hygiene, and health to analyse the associations between water, sanitation, hygiene, and handwashing and child health using Multiple Indicator Cluster Survey data and to complete an individual-participant data meta-analysis of WASH trials on pathogen contamination in the environment and child health. All other authors declare no competing interests.

Data sharing

All data collected for this systematic review and meta-analysis, including search strategies, the review protocol, data extraction sheets, and analytical codes, are available immediately following publication without end date to anyone for any purpose and are either published in the appendices or can be accessed through the corresponding author.

Acknowledgments

We acknowledge the fundamental work of the initial expert group as listed in appendix 1 (p 1). We especially acknowledge Julian Higgins (Bristol Population Health Science Institute, University of Bristol, Bristol, UK) for methodological support. We thank Mia S White (Woodruff Health Sciences Center Library, Emory University, Atlanta, GA, USA) for reviewing the search strategy, adapting the search strategy for the different databases, conducting the searches, and removing duplicates. We thank Lisa Pfadenhauer (Institute for Medical Informatics, Biometry and Epidemiology, University of Munich, Munich, Germany) for advice on using GRADE. Research reported in this publication was partially funded by the National Institute of Environmental Health Sciences under award number 5T32ES12870 and by the Foreign, Commonwealth and Development Office. Some authors are staff members of WHO or other institutions. The authors alone are responsible for the views expressed in this publication, which do not necessarily represent the views, decisions, or policies of the institutions with which they are affiliated. Furthermore, the research does not necessarily represent the official views of the National Institutes of Health or the Foreign, Commonwealth and Development Office.

References

- Clasen TF, Alexander KT, Sinclair D, et al. Interventions to improve water quality for preventing diarrhoea. *Cochrane Database Syst Rev* 2015; **10**: CD004794.
- 2 Ejemot-Nwadiaro RI, Ehiri JE, Arikpo D, Meremikwu MM, Critchley JA. Hand-washing promotion for preventing diarrhoea. *Cochrane Database Syst Rev* 2021; **12**: CD004265.
- 3 Freeman MC, Garn JV, Sclar GD, et al. The impact of sanitation on infectious disease and nutritional status: a systematic review and meta-analysis. Int J Hyg Environ Health 2017; 220: 928–49.
- 4 Sclar GD, Penakalapati G, Caruso BA, et al. Exploring the relationship between sanitation and mental and social well-being: a systematic review and qualitative synthesis. *Soc Sci Med* 2018; 217: 121–34.
- 5 Wolf J, Hunter PR, Freeman MC, et al. Impact of drinking water, sanitation and handwashing with soap on childhood diarrhoeal disease: updated meta-analysis and meta-regression. *Trop Med Int Health* 2018; 23: 508–25.
- 6 Prüss-Ustün A, Wolf J, Bartram J, et al. Burden of disease from inadequate water, sanitation and hygiene for selected adverse health outcomes: an updated analysis with a focus on low- and middle-income countries. Int J Hyg Environ Health 2019; 222: 765–77.
- 7 UN. Transforming our world: the 2030 Agenda for Sustainable Development. New York, NY: United Nations, 2015.
- 8 UN Water. Water and sanitation interlinkages across the 2030 Agenda for Sustainable Development. Geneva: United Nations Water, 2016.
- 9 WHO, UNICEF. Progress on household drinking water, sanitation and hygiene 2000–2020: five years into the SDGs. Geneva: World Health Organization and the United Nations Children's Fund, 2021.
- 10 Murray CJL, Aravkin AY, Zheng P, et al. Global burden of 87 risk factors in 204 countries and territories, 1990–2019: a systematic analysis for the Global Burden of Disease Study 2019. *Lancet* 2020; 396: 1223–49.

- 11 Hawkes S, Haseen F, Aounallah-Skhiri H. Measurement and meaning: reporting sex in health research. *Lancet* 2019; 393: 497–99.
- 12 Heidari S, Babor TF, De Castro P, Tort S, Curno M. Sex and Gender Equity in Research: rationale for the SAGER guidelines and recommended use. *Res Integr Peer Rev* 2016; 1: 2.
- 13 Caruso BA, Sinharoy SS. Gender data gaps represent missed opportunities in WASH. *Lancet Glob Health* 2019; **7**: e1617.
- 14 Norman G, Pedley S, Takkouche B. Effects of sewerage on diarrhoea and enteric infections: a systematic review and meta-analysis. *Lancet Infect Dis* 2010; 10: 536–44.
- 15 Commissioners of the Lancet Commission on Water, Sanitation and Hygiene, and Health. The *Lancet* Commission on water, sanitation and hygiene, and health. *Lancet* 2021; 398: 1469–70.
- 16 Cumming O, Arnold BF, Ban R, et al. The implications of three major new trials for the effect of water, sanitation and hygiene on childhood diarrhea and stunting: a consensus statement. *BMC Med* 2019; 17: 173.
- 17 WHO. SDG 3.9.2 WASH deaths. The Global Health Observatory. 2022. https://www.who.int/data/gho/data/indicators/indicatordetails/GHO/sdg-3-9-2-wash-deaths (accessed March 11, 2022).
- 18 Wolf J, Prüss-Ustün A, Cumming O, et al. Assessing the impact of drinking water and sanitation on diarrhoeal disease in low- and middle-income settings: systematic review and meta-regression. *Trop Med Int Health* 2014; 19: 928–42.
- 19 Reeves BC, Deeks JJ, Higgins JPT, Shea B, Tugwell P, Wells G. Including non-randomized studies on intervention effects. In: Higgins JPT, Thomas J, Chandler J, et al, eds. Cochrane handbook for systematic reviews of interventions, version 6.3. Hoboken, NJ: John Wiley & Sons, 2019.
- 20 Hashi A, Kumie A, Gasana J. Hand washing with soap and WASH educational intervention reduces under-five childhood diarrhoea incidence in Jigjiga District, eastern Ethiopia: a community-based cluster randomized controlled trial. *Prev Med Rep* 2017; 6: 361–68.
- 21 Huda TMN, Unicomb L, Johnston RB, Halder AK, Yushuf Sharker MA, Luby SP. Interim evaluation of a large scale sanitation, hygiene and water improvement programme on childhood diarrhea and respiratory disease in rural Bangladesh. Soc Sci Med 2012; 75: 604–11.
- 22 Sinharoy SS, Schmidt W-P, Wendt R, et al. Effect of community health clubs on child diarrhoea in western Rwanda: clusterrandomised controlled trial. *Lancet Glob Health* 2017; 5: e699–709.
- 23 World Bank. World Bank country and lending groups. 2021. https:// datahelpdesk.worldbank.org/knowledgebase/articles/906519-worldbank-country-and-lending-groups (accessed March 15, 2021).
- 24 Hunter PR, Ramírez Toro GI, Minnigh HA. Impact on diarrhoeal illness of a community educational intervention to improve drinking water quality in rural communities in Puerto Rico. BMC Public Health 2010; 10: 219.
- 25 Morris SS, Cousens SN, Kirkwood BR, Arthur P, Ross DA. Is prevalence of diarrhea a better predictor of subsequent mortality and weight gain than diarrhea incidence? *Am J Epidemiol* 1996; 144: 582–88.
- 26 Higgins JPT, Li T, Deeks JD. Choosing effect measures and computing estimates of effect. In: Higgins JPT, Thomas J, Chandler J, et al, eds. Cochrane handbook for systematic reviews of interventions, version 6.3. Hoboken, NJ: John Wiley & Sons, 2019.
- 27 Zhang J, Yu KF. What's the relative risk? A method of correcting the odds ratio in cohort studies of common outcomes. *JAMA* 1998; 280: 1690–91.
- 28 Wells G, Shea B, O'Connell D, et al. The Newcastle-Ottawa Scale (NOS) for assessing the quality of nonrandomised studies in metaanalyses. http://www.ohri.ca/programs/clinical_epidemiology/ oxford.asp (accessed June 9, 2022).
- 29 Schünemann HJ, Brozek J, Guyatt G, Oxman AD. GRADE handbook: introduction to GRADE handbook. 2013. https://gdt. gradepro.org/app/handbook/handbook.html#h.w6r7mtvq3mjz (accessed Feb 19, 2021).
- 30 Salanti G, Higgins JP, Ades AE, Ioannidis JP. Evaluation of networks of randomized trials. Stat Methods Med Res 2008; 17: 279–301.
- 31 Garrett V, Ogutu P, Mabonga P, et al. Diarrhoea prevention in a high-risk rural Kenyan population through point-of-use chlorination, safe water storage, sanitation, and rainwater harvesting. *Epidemiol Infect* 2008; 136: 1463–71.

- 32 Moraes LRS, Cancio JA, Cairncross S, Huttly S. Impact of drainage and sewerage on diarrhoea in poor urban areas in Salvador, Brazil. *Trans R Soc Trop Med Hyg* 2003; **97**: 153–58.
- 33 Page MJ, McKenzie JE, Bossuyt PM, et al. The PRISMA 2020 statement: an updated guideline for reporting systematic reviews. BMJ 2021; 372: n71.
- 34 Sorenson SB, Morssink C, Campos PA. Safe access to safe water in low income countries: water fetching in current times. Soc Sci Med 2011; 72: 1522–26.
- 35 Chongsuvivatwong V, Mo-suwan L, Chompikul J, Vitsupakorn K, McNeil D. Effects of piped water supply on the incidence of diarrheal diseases in children in southern Thailand. Southeast Asian J Trop Med Public Health 1994; 25: 628–32.
- 36 Aiken BA, Stauber CE, Ortiz GM, Sobsey MD. An assessment of continued use and health impact of the concrete biosand filter in Bonao, Dominican Republic. Am J Trop Med Hyg 2011; 85: 309–17.
- 37 Brown J. Improving household drinking water quality: use of ceramic water filters in Cambodia. August, 2007. https://www.wsp. org/sites/wsp/files/publications/926200724252_eap_cambodia_ filter.pdf (accessed June 21, 2021).
- 38 Brown J, Sobsey MD, Loomis D. Local drinking water filters reduce diarrheal disease in Cambodia: a randomized, controlled trial of the ceramic water purifier. *Am J Trop Med Hyg* 2008; **79**: 394–400.
- 39 Harshfield E, Lantagne D, Turbes A, Null C. Evaluating the sustained health impact of household chlorination of drinking water in rural Haiti. Am J Trop Med Hyg 2012; 87: 786–95.
- 40 Ahmed NU, Zeitlin MF, Beiser AS, Super CM, Gershoff SN. A longitudinal study of the impact of behavioural change intervention on cleanliness, diarrhoeal morbidity and growth of children in rural Bangladesh. *Soc Sci Med* 1993; 37: 159–71.
- 41 Azor-Martinez E, Garcia-Fernandez L, Strizzi JM, et al. Effectiveness of a hand hygiene program to reduce acute gastroenteritis at child care centers: a cluster randomized trial. *Am J Infect Control* 2020; 48: 1315–21.
- 42 Ban HQ, Li T, Shen J, et al. Effects of multiple cleaning and disinfection interventions on infectious diseases in children: a group randomized trial in China. *Biomed Environ Sci* 2015; 28: 779–87.
- 43 Bartlett AV, Jarvis BA, Ross V, et al. Diarrheal illness among infants and toddlers in day care centers: effects of active surveillance and staff training without subsequent monitoring. *Am J Epidemiol* 1988; 127: 808–917.
- 44 Begum MR, Al Banna MH, Akter S, et al. Effectiveness of WASH education to prevent diarrhea among children under five in a community of Patuakhali, Bangladesh. SN Compr Clin Med 2020; 2: 1158–62.
- 45 Black RE, Dykes AC, Anderson KE, et al. Handwashing to prevent diarrhea in day-care centers. Am J Epidemiol 1981; 113: 445–51.
- 46 Briceño B, Coville A, Martinez S. Promoting handwashing and sanitation: evidence from a large-scale randomized trial in rural Tanzania. Washington, DC: World Bank, 2015.
- 47 Butz AM, Larson E, Fosarelli P, Yolken R. Occurrence of infectious symptoms in children in day care homes. *Am J Infect Control* 1990; 18: 347–53.
- 48 Carabin H, Gyorkos TW, Soto JC, Joseph L, Payment P, Collet JP. Effectiveness of a training program in reducing infections in toddlers attending day care centers. *Epidemiol Camb Mass* 1999; 10: 219–27.
- 49 Chase C, Do Q-T. Handwashing behavior change at scale: evidence from a randomized evaluation in Vietnam. Washington, DC: World Bank, 2012.
- 50 Galiani S, Gertler P, Ajzenman N, Orsola-Vidal A. Promoting handwashing behavior: the effects of large-scale community and school-level interventions. *Health Econ* 2016; 25: 1545–59.
- 51 Haggerty PA, Muladi K, Kirkwood BR, Ashworth A, Manunebo M. Community-based hygiene education to reduce diarrhoeal disease in rural Zaire: impact of the intervention on diarrhoeal morbidity. *Int J Epidemiol* 1994; 23: 1050–59.
- 52 Han AM, Hlaing T. Prevention of diarrhoea and dysentery by hand washing. *Trans R Soc Trop Med Hyg* 1989; 83: 128–31.
- 53 Kotch JB, Weigle KA, Weber DJ, et al. Evaluation of an hygienic intervention in child day-care centers. *Pediatrics* 1994; 94: 991–94.
- 54 Kotch JB, Isbell P, Weber DJ, et al. Hand-washing and diapering equipment reduces disease among children in out-of-home child care centers. *Pediatrics* 2007; **120**: e29–36.

- 55 Ladegaard MB, Stage V. Hand-hygiene and sickness among small children attending day care centers. An intervention study. Ugeskr Laeger 1999; 161: 4396–400 (in Danish).
- 56 Langford R, Lunn P, Brick CP. Hand-washing, subclinical infections, and growth: a longitudinal evaluation of an intervention in Nepali slums. Am J Hum Biol 2011; 23: 621–29.
- 57 Lee W, Stoeckel J, Jintaganont P, Romanarak T, Kullavanijaya S. The impact of a community based health education program on the incidence of diarrheal disease in southern Thailand. Southeast Asian J Trop Med Public Health 1991; 22: 548–56.
- 58 Luby SP, Agboatwalla M, Hoekstra RM, Rahbar MH, Billhimer W, Keswick BH. Delayed effectiveness of home-based interventions in reducing childhood diarrhea, Karachi, Pakistan. Am J Trop Med Hyg 2004; 71: 420–27.
- 59 Luby SP, Agboatwalla M, Painter J, Altaf A, Billhimer WL, Hoekstra RM. Effect of intensive handwashing promotion on childhood diarrhea in high-risk communities in Pakistan: a randomized controlled trial. JAMA 2004; 291: 2547–54.
- 60 Luby SP, Agboatwalla M, Painter J, et al. Combining drinking water treatment and hand washing for diarrhoea prevention, a cluster randomised controlled trial. *Trop Med Int Health* 2006; 11: 479–89.
- 61 Luby SP, Rahman M, Arnold BF, et al. Effects of water quality, sanitation, handwashing, and nutritional interventions on diarrhoea and child growth in rural Bangladesh: a cluster randomised controlled trial. *Lancet Glob Health* 2018; 6: e302–15.
- 62 Ma Y, Sudfeld CR, Kim H, et al. Evaluating the impact of community health volunteer home visits on child diarrhea and fever in the Volta Region, Ghana: a cluster-randomized controlled trial. *PLoS Med* 2019; 16: e1002830.
- 63 Manaseki-Holland S, Manjang B, Hemming K, et al. Effects on childhood infections of promoting safe and hygienic complementary-food handling practices through a communitybased programme: a cluster randomised controlled trial in a rural area of The Gambia. *PLoS Med* 2021; 18: e1003260.
- 64 Morse T, Tilley E, Chidziwisano K, et al. Health outcomes of an integrated behaviour-centred water, sanitation, hygiene and food safety intervention–a randomised before and after trial. *Int J Environ Res Public Health* 2020; **17**: 2648.
- 65 Nicholson JA, Naeeni M, Hoptroff M, et al. An investigation of the effects of a hand washing intervention on health outcomes and school absence using a randomised trial in Indian urban communities. *Trop Med Int Health TM IH* 2014; **19**: 284–92.
- 66 Null C, Stewart CP, Pickering AJ, et al. Effects of water quality, sanitation, handwashing, and nutritional interventions on diarrhoea and child growth in rural Kenya: a cluster-randomised controlled trial. *Lancet Glob Health* 2018; 6: e316–29.
- 67 Opryszko MC, Waheedullah Majeed S, Hansen PM, et al. Water and hygiene interventions to reduce diarrhoea in rural Afghanistan: a randomized controlled study. *J Water Health* 2010; **8**: 687–702.
- 68 Patel MK, Harris JR, Juliao P, et al. Impact of a hygiene curriculum and the installation of simple handwashing and drinking water stations in rural Kenyan primary schools on student health and hygiene practices. *Am J Trop Med Hyg* 2012; 87: 594–601.
- 69 Pickering AJ, Davis J, Blum AG, et al. Access to waterless hand sanitizer improves student hand hygiene behavior in primary schools in Nairobi, Kenya. Am J Trop Med Hyg 2013; 89: 411–18.
- 70 Pinfold JV, Horan NJ. Measuring the effect of a hygiene behaviour intervention by indicators of behaviour and diarrhoeal disease. *Trans R Soc Trop Med Hyg* 1996; **90:** 366–71.
- 71 Roberts L, Jorm L, Patel M, Smith W, Douglas RM, McGilchrist C. Effect of infection control measures on the frequency of diarrheal episodes in child care: a randomized, controlled trial. *Pediatrics* 2000; 105: 743–46.
- 72 Shahid NS, Greenough WB, Samadi AR, Huq MI, Rahman N. Hand washing with soap reduces diarrhoea and spread of bacterial pathogens in a Bangladesh village. *J Diarrhoeal Dis Res* 1996; 14: 85–89.
- 73 Sircar BK, Sengupta PG, Mondal SK, et al. Effect of handwashing on the incidence of diarrhoea in a Calcutta slum. *J Diarrhoeal Dis Res* 1987; 5: 112–14.
- 74 Stanton BF, Clemens JD. An educational intervention for altering water-sanitation behaviors to reduce childhood diarrhea in urban Bangladesh. II. A randomized trial to assess the impact of the intervention on hygienic behaviors and rates of diarrhea. *Am J Epidemiol* 1987; 125: 292–301.

- 75 Talaat M, Afifi S, Dueger E, et al. Effects of hand hygiene campaigns on incidence of laboratory-confirmed influenza and absenteeism in schoolchildren, Cairo, Egypt. *Emerg Infect Dis* 2011; 17: 619.
- 76 Wilson JM, Chandler GN, Muslihatun, Jamiluddin. Hand-washing reduces diarrhoea episodes: a study in Lombok, Indonesia. *Trans R Soc Trop Med Hyg* 1991; 85: 819–21.
- 77 Zomer TP, Erasmus V, Looman CW, et al. A hand hygiene intervention to reduce infections in child daycare: a randomized controlled trial. *Epidemiol Infect* 2015; 143: 2494–502.
- 78 Roberts L, Jorm L, Patel M, Smith W, Douglas RM, McGilchrist C. Effect of infection control measures on the frequency of diarrheal episodes in child care: a randomized, controlled trial. *Pediatrics* 2000; 105: 743–46.
- 79 Galiani S, Gonzalez-Rozada M, Schargrodsky E. Water expansions in Shantytowns: health and savings. *Economica* 2009; **76**: 607–22.
- 80 Kumpel E, Nelson KL. Intermittent water supply: prevalence, practice, and microbial water quality. *Environ Sci Technol* 2016; 50: 542–53.
- 81 Adane M, Mengistie B, Medhin G, Kloos H, Mulat W. Piped water supply interruptions and acute diarrhea among under-five children in Addis Ababa slums, Ethiopia: a matched case-control study. *PLoS One* 2017; 12: e0181516.
- 82 Roushdy R, Sieverding M, Radwan H. The impact of water supply and sanitation on child health: evidence from Egypt. New York, NY: Population Council, 2012.
- 83 Bain R, Johnston R, Khan S, Hancioglu A, Slaymaker T. Monitoring drinking water quality in nationally representative household surveys in low- and middle-income countries: cross-sectional analysis of 27 multiple indicator cluster surveys 2014-2020. *Environ Health Perspect* 2021; **129**: 97010.
- 84 Brown J, Hien VT, McMahan L, et al. Relative benefits of on-plot water supply over other 'improved' sources in rural Vietnam. *Trop Med Int Health* 2013; 18: 65–74.
- 85 Ercumen A, Arnold BF, Kumpel E, et al. Upgrading a piped water supply from intermittent to continuous delivery and association with waterborne illness: a matched cohort study in urban India. *PLoS Med* 2015; 12: e1001892.
- 86 Klasen S, Lechtenfeld T, Meier K, Rieckmann J. Benefits trickling away: the health impact of extending access to piped water and sanitation in urban Yemen. Göttingen: Georg-August-Universität, 2012.
- 87 Reese H, Routray P, Torondel B, et al. Assessing longer-term effectiveness of a combined household-level piped water and sanitation intervention on child diarrhoea, acute respiratory infection, soil-transmitted helminth infection and nutritional status: a matched cohort study in rural Odisha, India. *Int J Epidemiol* 2019; 48: 1757–67.
- 88 Ryder RW, Reeves WC, Singh N, et al. The childhood health effects of an improved water supply system on a remote Panamanian island. Am J Trop Med Hyg 1985; 34: 921–24.
- 89 Wang ZS, Shepard DS, Zhu YC, et al. Reduction of enteric infectious disease in rural China by providing deep-well tap water. Bull World Health Organ 1989; 67: 171–80.
- 90 Bisung E, Elliott SJ. Improvement in access to safe water, household water insecurity, and time savings: a cross-sectional retrospective study in Kenya. Soc Sci Med 2018; 200: 1–8.
- Whittington D, Cook J. Valuing changes in time use in low- and middle-income countries. J Benefit Cost Anal 2019; 10 (suppl 1): 51–72.
- 92 Geere J-A, Bartram J, Bates L, et al. Carrying water may be a major contributor to disability from musculoskeletal disorders in low income countries: a cross-sectional survey in South Africa, Ghana and Vietnam. *J Glob Health* 2018; **8**: 010406.
- 93 Chew JF, Corlin L, Ona F, et al. Water source preferences and water quality perceptions among women in the eastern region, Ghana: a grounded theory study. *Int J Environ Res Public Health* 2019; 16: e3835.
- 94 Graham JP, Hirai M, Kim S-S. An analysis of water collection labor among women and children in 24 sub-Saharan African countries. *PLoS One* 2016; 11: e0155981.
- 95 Pickering AJ, Crider Y, Sultana S, et al. Effect of in-line drinking water chlorination at the point of collection on child diarrhoea in urban Bangladesh: a double-blind, cluster-randomised controlled trial. *Lancet Glob Health* 2019; 7: e1247–56.

- 96 Clasen T, Boisson S, Routray P, et al. Effectiveness of a rural sanitation programme on diarrhoea, soil-transmitted helminth infection, and child malnutrition in Odisha, India: a cluster-randomised trial. *Lancet Glob Health* 2014; 2: e645–53.
- 97 Ercumen A, Pickering AJ, Kwong LH, et al. Do sanitation improvements reduce fecal contamination of water, hands, food, soil, and flies? Evidence from a cluster-randomized controlled trial in rural Bangladesh. *Environ Sci Technol* 2018; **52**: 12089–97.
- 98 Sclar GD, Penakalapati G, Amato HK, et al. Assessing the impact of sanitation on indicators of fecal exposure along principal transmission pathways: a systematic review. Int J Hyg Environ Health 2016; 219: 709–23.
- 99 Contreras JD, Islam M, Mertens A, et al. Longitudinal effects of a sanitation intervention on environmental fecal contamination in a cluster-randomized controlled trial in rural Bangladesh. *Environ Sci Technol* 2021; 55: 8169–79.
- 100 WHO. Guidelines on sanitation and health. Geneva: World Health Organization, 2018.
- 101 Patil SR, Arnold BF, Salvatore AL, et al. The effect of India's total sanitation campaign on defecation behaviors and child health in rural Madhya Pradesh: a cluster randomized controlled trial. *PLoS Med* 2014; 11: e1001709.

- 102 Baum R, Luh J, Bartram J. Sanitation: a global estimate of sewerage connections without treatment and the resulting impact on MDG progress. *Environ Sci Technol* 2013; 47: 1994–2000.
- 103 Berendes DM, Sumner TA, Brown JM. Safely managed sanitation for all means fecal sludge management for at least 1.8 billion people in low and middle income countries. *Environ Sci Technol* 2017; 51: 3074–83.
- 104 Movsisyan A, Melendez-Torres GJ, Montgomery P. Outcomes in systematic reviews of complex interventions never reached "high" GRADE ratings when compared with those of simple interventions. J Clin Epidemiol 2016; 78: 22–33.
- 105 Murad MH, Almasri J, Alsawas M, Farah W. Grading the quality of evidence in complex interventions: a guide for evidence-based practitioners. *Evid Based Med* 2017; 22: 20–22.
- 106 GBD 2019 Risk Factors Collaborators. Global burden of 87 risk factors in 204 countries and territories, 1990–2019: a systematic analysis for the Global Burden of Disease Study 2019. *Lancet* 2020; 396: 1223–49.