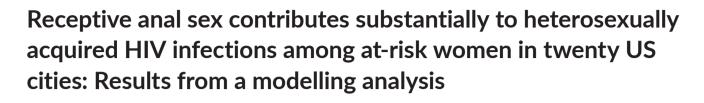
## ORIGINAL ARTICLE



Jocelyn Elmes <sup>1,2</sup> 💿   Romain Silhol <sup>1</sup> 💿 📔 Kristen L. Hess <sup>3</sup> 📔 Lukyn M. Gedge <sup>1</sup> 📔
Ashley Nordsletten <sup>1</sup>   Roisin Staunton <sup>1</sup>   Peter Anton <sup>4</sup>   Barbara Shacklett <sup>5</sup> 💿
Ian McGowan <sup>6</sup>   Que Dang <sup>7</sup>   Adaora A. Adimora <sup>8,9</sup>   Dobromir T. Dimitrov <sup>10</sup>
Sevgi Aral <sup>11</sup>   Senad Handanagic <sup>3</sup>   Gabriela Paz-Bailey <sup>3</sup>   Marie-Claude Boily <sup>1,12</sup>

<sup>&</sup>lt;sup>1</sup>Department of Infectious Disease Epidemiology, Imperial College London, London, UK

Revised: 16 April 2020

<sup>4</sup>David Geffen School of Medicine, University of California-Los Angeles, Los Angeles, CA, USA

<sup>5</sup>Department of Medical Microbiology and Immunology, University of California, Davis, CA, USA

<sup>6</sup>School of Medicine, University of Pittsburgh, Pittsburgh, PA, USA

<sup>7</sup>Vaccine Research Program, Division of AIDS, NIAID, Rockville, NIH, MD, USA

<sup>8</sup>School of Medicine, The University of North Carolina at Chapel Hill, Chapel Hill, NC, USA

<sup>9</sup>UNC Gillings School of Global Public Health, The University of North Carolina at Chapel Hill, Chapel Hill, NC, USA

<sup>10</sup>Vaccine and Infectious Disease Division, Fred Hutchinson Cancer Research Center, Seattle, WA, USA

<sup>11</sup>Division of Sexually Transmitted Disease Prevention, National Center for HIV, Viral Hepatitis, STD and TB Prevention, Centers for Disease Control and Prevention, Atlanta, GA, USA

<sup>12</sup>HPTN Modelling Centre, Imperial College London, London, UK

#### Correspondence

Jocelyn Elmes, Department of Public Health, Environments and Society, London School of Hygiene and Tropical Medicine, London, UK. Email: Jocelyn.Elmes@lshtm.ac.uk

#### **Present address**

Jocelyn Elmes, Department of Public Health, Environments and Society, London School of Hygiene and Tropical Medicine, London, UK

#### **Funding information**

National Institutes of Health, Grant/Award Number: R01Al057020, UM1 Al068617 and UM1 Al068619 **Problem:** Receptive anal intercourse (RAI) is more efficient than receptive vaginal intercourse (RVI) at transmitting HIV, but its contribution to heterosexually acquired HIV infections among at-risk women in the USA is unclear.

AJR

n Journal of Reproductive Immun

**Method of study:** We analysed sexual behaviour data from surveys of 9152 lowincome heterosexual women living in 20 cities with high rates of HIV conducted in 2010 and 2013 as part of US National HIV Behavioral Surveillance. We estimated RAI prevalence (past-year RAI) and RAI fraction (fraction of all sex acts (RVI and RAI) at the last sexual episode that were RAI among those reporting past-year RAI) overall and by key demographic characteristics. These results and HIV incidence were used to calibrate a risk equation model to estimate the population attributable fraction of new HIV infections due to RAI (PAF<sub>RAI</sub>) accounting for uncertainty in parameter assumptions.

This is an open access article under the terms of the Creative Commons Attribution License, which permits use, distribution and reproduction in any medium, provided the original work is properly cited.

© 2020 The Authors. American Journal of Reproductive Immunology published by John Wiley & Sons Ltd

<sup>&</sup>lt;sup>2</sup>Department of Public Health, Environments and Society, London School of Hygiene and Tropical Medicine, London, UK

<sup>&</sup>lt;sup>3</sup>Division of HIV/AIDS Prevention, National Center for HIV, Viral Hepatitis, STD and TB Prevention, Centers for Disease Control and Prevention, Atlanta, GA, USA

AJRI

WILEY-

**Results:** Receptive anal intercourse prevalence (overall: 32%, city range: 19%-60%) and RAI fraction (overall: 27%, city range: 18%-34%) were high overall and across cities, and positively associated with exchange sex. RAI accounted for an estimated 41% (uncertainty range: 18%-55%) of new infections overall (city range: 21%-57%). Variability in PAF<sub>RAI</sub> estimates was most influenced by uncertainty in the estimate of the per-act increased risk of RAI relative to RVI and the number of sex acts. **Conclusion:** Receptive anal intercourse may contribute disproportionately to new heterosexually acquired HIV infections among at-risk low-income women in the USA, meaning that tools to prevent HIV transmission during RAI are warranted. The number of RVI and RAI acts should also be collected to monitor heterosexually acquired

#### KEYWORDS

HIV infections.

anal sex, heterosexual, HIV, sexual behaviour, USA, women

## 1 | INTRODUCTION

Current evidence suggests that penile-anal intercourse (receptive anal intercourse, RAI) increases the risk of HIV acquisition per sex act by up to 18-fold compared to one act of penile-vaginal intercourse (receptive vaginal intercourse, RVI).<sup>1,2</sup> Previous modelling studies suggested that even if 5%-10% of all heterosexual sex acts are RAI, this may reduce the effectiveness of HIV interventions that are only efficacious for RVI, such as daily or long-lasting vaginal microbicides, by up to 50%.<sup>3,4</sup>

Recent systematic reviews suggest RAI is commonly practised by women across a variety of populations and contexts throughout their lifetime.<sup>5,6</sup> For example, 2%-36% of South African women and 20%-24% of sexually active women under 25 years old worldwide report ever engaging in RAI.<sup>5,6</sup> National surveys in the USA and UK indicate that around 12% and 11% of women aged 18-59 years, respectively, engaged in RAI over the previous year.<sup>7-9</sup> RAI prevalence among women may also have increased since the 1990s,<sup>8,10,11</sup> even doubling in places.<sup>8,10</sup> Women reporting RAI often also report other practices such as exchange sex,<sup>12</sup> high numbers of sexual partners and more frequent sex acts,<sup>13,14</sup> substance use,<sup>12,13,15,16</sup> coerced sex<sup>17</sup>and low condom use<sup>14,18</sup> associated with increased risk of acquiring sexually transmitted infections (STI), including HIV. Nevertheless, RAI has, until recently, been sidelined from receptive partner-controlled HIV prevention and product innovation both for men who have sex with men (MSM) and women.<sup>19-22</sup> Understanding the epidemiological context of RAI among heterosexual women and its contribution to HIV and other STI is necessary to tailor prevention messaging and product development, such as rectal microbicides.<sup>23,24</sup>

In the USA, heterosexual transmission accounted for 24% of all adult and adolescent HIV infections diagnosed in 2017, while MSM and people who inject drugs (PWID) accounted for 70% and 6% of cases.<sup>25</sup> Black/African American (henceforth, Black) and Hispanic/ Latino (henceforth, Hispanic) populations are disproportionately affected by HIV.<sup>26</sup> In 2017, the HIV diagnosis rates (per 100 000) for adult and adolescent Black and Hispanic women were, respectively, 15 and 3 times the rate for White women.<sup>25</sup> The Centers for Disease Control and Prevention (CDC) established the National HIV Behavioral Surveillance (NHBS), a comprehensive system for conducting behavioural surveillance among people at high risk for HIV infection in the USA and identifying risk factors (including RAI) associated with infection.<sup>27,28</sup>

Using NHBS data from low-income women at increased risk of HIV infection living in 20 US cities, we (a) describe RAI practices across key demographic and risk factor groups among women reporting heterosexual intercourse in the past year and (b) use these results to inform a mathematical model and estimate the annual fraction of new heterosexually acquired HIV infections that are due to RAI among at-risk women in the NHBS sample overall and in 20 cities.

## 2 | METHODS

#### 2.1 | Data used

NHBS has conducted independent serial cross-sectional behavioural surveys among heterosexual women (NHBS-HET) living in high HIV prevalence metropolitan statistical areas (MSAs) every 3 years since 2007.<sup>26,27</sup> To derive average estimates for 2010 and 2013, our analysis combines the data from 20 MSAs included in the 2010 and 2013 study cycles. The 2007 cycle was excluded from this analysis due to differences in the sampling methods. Detailed data collection procedures have already been described.<sup>26,29</sup> In short, participants were recruited through respondent-driven sampling (RDS).<sup>30</sup> Recruitment prioritised women with household income below the federal poverty guide-lines<sup>31</sup> or with no more than high school education. Individuals aged 18-60 years were eligible to participate if they lived in a participating

MSA, could complete the survey in English or Spanish, provided informed consent and reported at least one episode of sexual intercourse (RVI or RAI) with an opposite-sex partner during the previous year. As our analysis focused on heterosexually acquired HIV, we excluded the minority of women who reported injecting drugs in the previous year (2010: N = 165 excluded, 3.4%; 2013: N = 192 excluded, 4.0%) or who only reported oral intercourse during their most recent sexual episode (2010: N = 74 excluded, 1.6%; 2013: N = 76 excluded, 1.6%).

The survey was administered through face-to-face interviews (FTFI) to collect demographic information (eg age, race/ethnicity, marital status) and self-reported sexual behaviour over the previous 12 months (eg RAI, number and type of male partners, condom use, exchanging sex for money or drugs) as well as characteristics of their last sexual episode (eg whether participants practised RVI and/ or RAI, condom use during RVI and RAI, partner type: main, casual or exchange partner, partner's HIV status and partner's race-2013 cycle only). Questions were the same across cycles apart from the question about sex work (in the 2010 cycle, the definition of exchange sex included exchanging money or goods with either main or casual partners but in the 2013 cycle, exchange sex included only casual partners). No information on the number of sex acts per unit time or per partners was available. Health departments from participating cities obtained local institutional review board approval before initiating each cycle.<sup>26,29</sup>

#### 2.2 | Statistical analyses

In this study, the level of RAI in the population was characterised by (a) RAI prevalence, the proportion of women reporting RAI with at least one partner in the past year, and (b) RAI fraction, the fraction of all acts (RVI and RAI) at last sexual episode that were RAI among those reporting RAI in the past year. We calculated RAI prevalence and RAI fraction estimates stratified by key demographic and risk factors (age, race/ethnicity, exchange sex and partner type), overall and by city for the two cycles combined. We also used two binary outcome variables measuring (a) whether or not women practised RAI in the past year (RAI and non-RAI women, respectively); (b) among sex acts of RAI women at last sexual episode, whether or not the sex act was RAI. Bivariate and stratified analyses, using chi-squared and stratified analyses compared condom use at last vaginal sex with condom use at last anal sex. Partner's race/ethnicity was excluded from analyses as it was only collected in one cycle. We treated the data as a convenience sample; we report unadjusted and stratified odds ratios as well as 95% confidence intervals and *P*-values based on normal approximation. We report estimates and confidence intervals unadjusted for network size or clustering of RDS recruitment chains because these were used to derive prior ranges for parameters in the risk equation model and in model sensitivity analyses and not to make inferences about the wider population of low-income heterosexual women at risk of HIV. These intervals are therefore likely to be narrower than if recruitment-chain clustering was accounted for. This decision was taken because in sensitivity analyses, quadrupling the standard error did not affect our model predictions of the PAF.

#### 2.3 | Risk equation model

We developed a Bernoulli risk equation model of HIV incidence in at-risk women.<sup>1</sup> The model was stratified by demographic and risk factors (noted j with J groups) to estimate the annual cumulative risk of HIV acquisition (CIR; ) over multiple independent sex acts per partnership among women practising and not practising RAI (noted i = 1,2) (Equation 1). The model was used to estimate HIV risk overall and separately by age (J = 2 groups: 18-24, 25-60 years old), race/ethnicity (J = 4 groups: Hispanic, Black, White, Other), exchange sex (J = 2 groups: not exchanging sex, exchanging sex), or city (J = 20 groups) and finally by exchange sex within city (details in Tables S1 and S2, parameter ranges for exchange sex within city available on request). CIR<sub>ii</sub> depends on the annual number of sexual partners  $(m_{i,j,k})$  of type "k" (ie main or casual) for women in groups *ij*, the probability that a male partner *j*' is HIV-infected ( $p_{i'}$ ), the annual number of sex acts per partnership of type k ( $n_{i,i,k}$ ), the fraction of sex acts which are RAI ( $f_{a_{i1k}}$ ), the probability of using a condom during RVI ( $f_{cv_{i1k}}$ ) and RAI ( $f_{ca_{i1k}}$ ) per partner type, condom efficacy in reducing HIV transmission during one RAI or RVI act (e\_), HIV transmission probability per RVI ( $\beta$ ) and the relative risk of HIV infection during RAI compared to RVI ( $RR_{RAI}$ ). For each factor, the overall HIV risk is the average of the cumulative incidences over the J groups weighted by relative group size and RAI status  $(F_{ij})$ (Equation in Appendix S1 part A).

$$CIR_{ij} = 1 - \prod_{k=1}^{2} \begin{bmatrix} (1-p_{j'}) + p_{j'} (1-\beta)^{n_{ij,k}*(1-fa_{ij,k})*(1-fcv_{ij,k})} \\ (1-(1-e_c)\beta)^{n_{ij,k}*(1-fa_{ij,k})*fcv_{ij,k}} (1-\beta \cdot RR_{RAI})^{n_{ij,k}*fa_{ij,k}*(1-fca_{ij,k})} \\ (1-\beta \cdot RR_{RAI} (1-e_c))^{n_{ij,k}*fa_{ij,k}*fca_{ij,k}} \end{bmatrix}^{m_{ij,k}} \end{bmatrix}$$
(1)

and Mantel-Haenszel tests, respectively,<sup>32</sup> compared both outcomes across the levels of demographic and risk factors except for condom use during the last sexual episode across which only RAI prevalence was compared; two-sample *t* test tested differences in the mean annual number of partners. Stratification controlled for city and additionally for each of the factors in turn. Among RAI women, bivariate

#### 2.4 | Parameter assumptions and model calibration

Uniform ranges of plausible values were specified for each parameter (ie prior parameter range) based on the unadjusted 95% CI of the estimates from NHBS data (overall and by demographic or risk group) when available and sourced from the literature otherwise A)RI American Journal of Reproductive Immunolo

(Table 1, Tables S1 and S2). The HIV transmission probability per unprotected receptive vaginal intercourse (RVI) and the increase in HIV acquisition risk during RAI ( $RR_{RAI}$ ) were based on metaanalyses of observational studies.<sup>2,33,34</sup> Given the uncertainties in these estimates, we assumed wider ranges, varying  $\mathsf{RR}_{\mathsf{RAI}}$  between 2 and 18<sup>1,2,33-35</sup> (Appendix S1 part E) and the transmission probability per RVI between 0.0004 and 0.002. HIV prevalence of heterosexual male partners was derived from published data on male participants of NHBS-HET<sup>36</sup>. As no information on the number of sex acts per partnership type  $(n_{i,i,k})$  was directly available from NHBS-HET surveys, we specified and independently sampled wide prior ranges for both RAI and non-RAI populations, and obtained posterior estimates of these parameters at the fitting stage (see below). Empirical estimates of overall HIV incidence rate and the incidence risk ratio for RAI vs non-RAI women were available from a cohort study (HPTN-064<sup>37,38</sup>) conducted in 2009-2010 in a comparable study population in 5 of 20 NHBS-HET sites.

At the fitting stage, we simultaneously sampled prior parameter ranges using Latin-hypercube sampling<sup>39</sup> to generate 10 000 parameter sets that were used to produce model predictions of the annual cumulative HIV incidence risk (CIR; i). Predicted cumulative incidence risk estimates were converted to annual incidence rates to be comparable with data observed in 2010 from HPTN-064 (Appendix S1 part C).<sup>40</sup> We retained entire parameter sets if predicted rates and risk ratio fell within the 95% CI of HPTN-064 HIV incidence rate<sup>38</sup> and incidence risk ratio,<sup>37</sup> and if the total number of sex acts in a year across all partnerships and the ratio of sex acts reported by RAI women and non-RAI women generated by the model agreed with available data from similar US populations and other sources (prior parameter ranges in Table 1; details in Appendix S1 parts A, B). Given the lack of city-specific HIV incidence data, we estimated it by applying a scaling factor, to the HPTN-064 incidence rate estimates, based on 2013 HIV diagnosis rate among adults for each city (details in Appendix S1 part C). The

**TABLE 1**Model parameters and their ranges for the overall model

and overall model J = 1)		Parameter range				
		RAI (i = 1)		Non-RAI (i = 2)		
Symbols	Description	Main partners (k = 1)	Casual partners (k = 2)	Main partners (k = 1)	Casual partners (k = 2)	Source
F <sub>i,1</sub>	Fraction of the population	0.31-0.33		0.67-0.69		Table 2
m <sub>i,1,k</sub>	Annual number of partners of type k	1.3-1.5	7.2-10.0	1.1-1.1	2.1-2.6	Table 3
n <sub>i,1,k</sub>	Number of sex acts per year of per partner type k	0-150	0-3	0-150	0-3	13,68
$f_{a_{i,1,k}}$	Fraction of sex acts that are anal among RAI women (RAI fraction) with partner of type k	0.23-0.26	0.28-0.32	0	0	Table 2
f <sub>cv<sub>i,1,k</sub></sub>	Fraction of vaginal sex acts that are protected by condoms with partner of type k	0.06-0.08	0.11-0.15	0.12-0.14	0.21-0.24	Table 3
$f_{ca_{i,1,k}}$	Fraction of anal sex acts that are protected by condoms with partner of type k	0.07-0.11	0.04-0.08	0	0	Table 3
<i>p</i> ' <sub>1</sub>	HIV prevalence in male partners of subgroup j' = 1	1.3%-2.7%				36
β	Male-to-female HIV transmission probability per unprotected vaginal act	0.0004-0.002				33,34
RR <sub>RAI</sub>	Increased risk of HIV acquisition through RAI compared to RVI	2-18				1,2,33,34
e <sub>c</sub>	Condom efficacy per act	0.8-1				69,70
Fitting data						
Annual HIV incidence		0.14%-0.74%				38
Incidence risk ratio		0.3-8.7				37
Total sex	acts per year across all partners	1-170		1-170		Table S3 13,68
Ratio of total acts across all partnerships for RAI women to the total acts across all partnerships for non-RAI women		0.5-3		0.5-3		Table S3 71,72

	Sexual behaviour	in the past year am	Sexual behaviour in the past year among all women in study population	opulation		Last sexual episod	de among won	nen who repor	Last sexual episode among women who reported RAI in the past year	year
	RAI prevalence	RAI women (RAI in the past year)	Non-RAI women (No RAI in the past year)	OR	4	RAI fraction	RAI acts <sup>a</sup>	RVI acts <sup>a</sup>	OR	4
Characteristics	% (95% CI)	N (%)	N (%)	(95% CI)	value	% (95% CI)	N <sub>acts</sub> (%)	N <sub>acts</sub> (%)	(95% CI)	value
Overall	31.9 (30.9-32.8)	2924 (100)	6228 (100)	ΝA		26.7 (25.3-28.1)	1045 (100)	2870 (100)	NA	
Demographics										
Age										
18-19	22.4 (19.4-25.7)	148 (5.1)	512 (8.2)	1.00	<.001	23.6 (18.1-30.1)	45 (4.3)	146 (5.1)	1	.050
20-24	31.7 (29.3-34.0)	483 (16.5)	1042 (16.7)	1.60 (1.30-1.98)	<.001	25.6 (22.3-29.1)	162 (15.5)	471 (16.4)	1.12 (0.76-1.63)	.570
25-29	33.0 (30.5-35.6)	424 (14.5)	860 (13.8)	1.71 (1.37-2.12)	<.001	26.1 (22.7-29.9)	147 (14.1)	416 (14.5)	1.14 (0.78-1.68)	.485
30-39	36.0 (33.8-38.2)	676 (23.1)	1203 (19.3)	1.94 (1.58-2.39)	<.001	24.0 (21.3-27.0)	212 (20.3)	670 (23.3)	1.03 (0.71-1.48)	.889
40-60	31.4 (29.9-32.9)	1193 (40.8)	2611 (41.9)	1.58 (1.30-1.92)	<.001	29.1 (27.0-31.4)	479 (45.8)	1166 (40.6)	1.33 (0.94-1.89)	.107
Race/ethnicity										
Black	31.1 (30.0-32.2)	2079 (71.1)	4613 (74.1)	1.00	.003	26.7 (25.1-28.4)	741 (70.9)	2034 (70.9)	1	.278
Hispanic	35.0 (32.8-37.3)	607 (20.8)	1127 (18.1)	1.20 (1.07-1.34)	.002	27.7 (24.8-30.8)	231 (22.1)	603 (21.0)	1.05 (0.88-1.25)	.570
White	37.2 (31.7-43.1)	102 (3.5)	172 (2.8)	1.32 (1.02-1.69)	.033	19.4 (13.4-27.2)	24 (2.3)	100 (3.5)	0.66 (0.42-1.04)	.069
Other	30.0 (25.9-34.4)	133 (4.5)	311 (5.0)	0.95 (0.77-1.17)	.633	27.0 (21.0-33.9)	48 (4.6)	130 (4.5)	1.01 (0.72-1.43)	.939
Marital status										
Married/cohabiting	31.0 (28.7-33.4)	468 (16.0)	1042 (16.7)	1.00	.187	26.3 (24.6-28.1)	648 (62.0)	1815 (63.2)	1	.665
Never married	31.7 (30.5-32.9)	1,845 (63.1)	3,982 (63.9)	1.03 (0.91-1.17)	.641	26.6 (23.3-30.2)	167 (16.0)	461 (16.1)	1.01 (0.83-1.24)	.886
Other	33.7 (31.5-35.9)	611 (20.9)	1,204 (19.3)	1.13 (0.98-1.31)	.102	27.9 (25.0-31.1)	230 (22.0)	594 (20.7)	1.08 (0.91-1.29)	.368
Past-year sexual behaviours						Last sex <sup>c</sup>				
Partner type										
Main only	18.8 (17.6-20.1)	707 (24.2)	3054 (49.0)	1.00	<.001	24.5 (22.8-26.3)	577 (55.2)	1780 (62.0)	1	
Main and casual partners	41.3 (39.8-42.9)	1628 (55.7)	2311 (37.1)	3.04 (2.74-3.37)		NΑ	NA	NA	NA	
Casual only	40.6 (38.1-43.1)	589 (20.1)	863 (13.9)	2.95 (2.58-3.37)		30.0 (27.8-32.4)	468(44.8)	1090 (38.0)	1.32 (1.15-1.53)	<.001
Exchange sex <sup>b</sup>										
No	26.0 (25.0-27.0)	1848 (63.2)	5264 (84.5)	1.00	<.001	24.9 (23.2-26.6)	601 (57.5)	1817 (63.3)	1	.001
Yes	52.7 (50.6-54.9)	1075 (36.8)	964 (15.5)	3.18 (2.87-3.52)	<.001	29.7 (27.4-32.0)	444 (42.5)	1052 (36.7)	1.28 (1.10-1.47)	<.001
Note: All P-values are derived from the chi-squared statistic, 95% confidence interval using the Wilson interval, and 95% confidence intervals for odds ratios are estimated using normal approximation	m the chi-squared st	atistic, 95% confide	nce interval using the $W_0$	ilson interval, and 9.	5% confic	lence intervals for ${\mathfrak c}$	odds ratios are	estimated usir	ng normal approxim	ation
Abbaniation: NA mot available										
Abbreviation: NA, not available.										

ELMES ET AL.

5 of 14

WILEY

recommended women who had only casual exchange partners in the last year. <sup>c</sup>By definition, this refers to acts with main or casual sexual partners at last sexual episode.

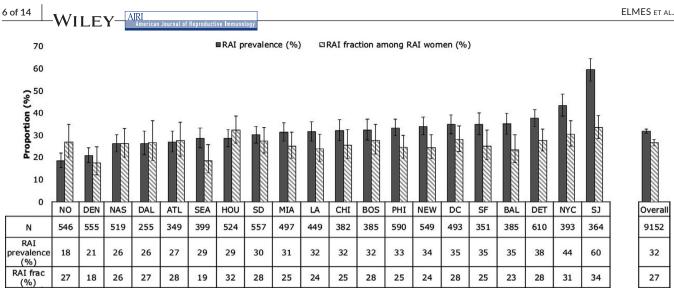


FIGURE 1 RAI prevalence and RAI fraction overall and across cities, combined NHBS-HET study cycles 2010 and 2013. City abbreviations: NO, New Orleans; DEN, Denver; NAS, Nassau; DAL, Dallas; ATL, Atlanta; SEA, Seattle; HOU, Houston; SD, San Diego; MIA, Miami; LA, Los Angeles; CHI, Chicago; BOS, Boston; PHI, Philadelphia; NEW, Newark; DC, Washington DC; SF, San Francisco; BAL, Baltimore; DET, Detroit; NYC, New York City; SJ, San Juan, Puerto Rico

resulting sets of fitting parameters define the baseline scenario in our modelling analysis.

part D). We explored scenarios where we assumed that HIV incidence rate among PWID was the same, twice or five times larger than among women who do not inject (NIDU).

#### 2.5 Modelling analysis

For each retained parameter set, we derived two population attributable fraction (PAF) estimates measuring the fraction of heterosexually acquired HIV infections in a year among women due to (a) RAI only ( ${\rm PAF}_{\rm RAI}{\rm)}$  and (b) RAI as well as the higher risk behaviours reported by women practising RAI (PAF<sub>RAI+Beh</sub>). PAF<sub>RAI</sub> compares the cumulative incidence between the baseline scenario where  $RR_{RAI} > 1$  ( $CIR_{RR>1}$ ) and a counterfactual where  $RR_{RAI} = 1$ (CIR<sub>RR=1</sub>), that is where per-act risk during RAI is assumed to be the same as during RVI.  $\mathsf{PAF}_{\mathsf{RAI+Beh}}$  compares the CIR between the baseline scenario and a second counterfactual where  $RR_{RAI} = 1$ and where the risk behaviours of RAI women (ie condom use and number of sexual partners) are set to the same level as non-RAI women.

We report the median PAF and 10th-90th percentile uncertainty intervals (80% UI). We conducted an uncertainty analysis first to assess which parameter most influenced the variation across overall PAF estimates using Pearson's correlation coefficients. Second, we conducted a more general sensitivity analysis using wider parameter ranges and fitting only on the incidence rate and incidence risk ratio (as opposed to fitting additionally to the number of acts and act ratio). The first and second analyses help determine which additional and new data to prioritise for collection in the context of the NHBS study and in settings where little data are available, respectively.

Although our analysis focused on heterosexual transmission, we also assessed the potential influence of HIV transmission by needle sharing on PAF<sub>RAI</sub> estimates (see detailed methods in Appendix S1

All analyses were conducted in R version 3.4.0<sup>41</sup> using R-studio version 1.0.143.42

#### 3 RESULTS

#### 3.1 Study sample

Women had a mean age of 37 years, 24% were under 25 years old, 73% were Black, 41% reported having had only main partners in the last year, and 23% reported exchanging sex. HIV prevalence was 3% overall and similar between women who did or did not practise RAI in the past year (OR = 0.99, 95% CI 0.77-1.29). Apart from race/ ethnicity, other city-level demographic and risk factor patterns were broadly similar to overall patterns. In all but four cities (Denver, Los Angeles, San Diego and San Juan), the percentage of Black women was at least 60%. In these four cities, the percentage of Hispanic women was >40% (Figure S1A-D).

#### 3.2 | How common is RAI?

Table 2 summarises the RAI prevalence and RAI fraction of the sample participants by demographic characteristics for both study cycles combined. Overall, RAI prevalence was 32% (95% CI 31%-33%). RAI prevalence was high even among 18- to 19-year-olds (22%), but higher among older women (>31%) (Table 2). RAI prevalence was higher among Hispanics (35%) and Whites (37%) than Blacks (31%) (P = .003) and among women reporting only casual (41%) or reporting exchange sex partners (53%) in the past year than women with

ELMES ET AL.

AJRI American Journal of Reproduct 7 of 14

**TABLE 3** Differences in sexual risk behaviours between women who reported receptive anal intercourse (RAI) and did not (non-RAI) in the past year, combined NHBS-HET study cycles 2010 and 2013

Sexual risk behavio	ours	RAI womer N = 2924	ı	Non-RAI w N = 6228	/omen		
Behaviours in past	12 mo	Mean (N)	95% CI	Mean (N)	95% CI	Mean difference <sup>a</sup> (9	5% Cl) P-val
Number of partner	s						
All partners		10.2	7.7-12.7	3.5	3.0-3.9	6.7 (4.7-8.7)	<.000
Main partners		1.4	1.3-1.5	1.1	1.1-1.1	0.3 (0.1-0.4)	<.000
Casual partners		8.6	7.2-10.0	2.3	2.1-2.6	6.3 (4.8-7.7)	<.000
Last sex partner characteristics	N	%	N		%	OR (95% CI)	mhOR <sup>b</sup> (95% C
Partner type							
Main partner	1805	61.8	4704		75.6	Ref	Ref
Casual partner	1115	38.2	1520	:	24.4	1.91 (1.74-2.10)	1.84 (1.67-2.02
Partner HIV status							
Negative	941	32.2	2792		44.9	Ref	Ref
Unknown/ positive	1979	67.8	3431	:	55.1	1.71 (1.56-1.88)	1.68 (1.53-1.85
Condom use during last sexual episode	N	%	Ν		%	OR (95% CI)	mhOR <sup>b</sup> (95% C
		70	IN		/0	OR (95% CI)	1111OK (95%C
Condom use—at las	ST RVI						
All partners	0/05	00.0	5054		04.0		
UVI	2605	90.8	5054		81.2	Ref	Ref
Condom protected RVI	264	9.2	1170		18.8	0.44 (0.38-0.50)	0.46 (0.40-0.5
Main partners							
UVI	1657	93.1	3984	:	84.7	Ref	Ref
Condom protected RVI	123	6.9	720		15.3	0.41 (0.34-0.50)	0.43 (0.35-0.53
Casual partners							
UVI	948	87.1	1070		70.4	Ref	Ref
Condom protected RVI	141	12.9	450	:	29.6	0.35 (0.29-0.44)	0.38 (0.31-0.47
Condom use-by R	Al women (all partr	iers)					
UVI	2605	90.8	_		_		
Condom protected RVI	264	9.2				Ref	Ref
UAI	970	92.8	-		_		
Condom protected Al	75	7.2				0.76 (0.58-1.00)	0.80 (0.61-1.05

Abbreviations: RAI, receptive anal intercourse; RVI, receptive vaginal intercourse; UAI, unprotected anal intercourse; UVI, unprotected vaginal intercourse.

<sup>a</sup>t tests stratified for age, exchange sex, race/ethnicity produced similar results, not shown (with some exceptions where there was weaker evidence for a difference in main partners among Hispanic and other racial/ethnic women and for main and casual partners among White women, P > .05). Evidence for a difference in main partners was only observed in San Diego (P = .02); there was evidence for a difference in casual partners in all but 4 cities (Baltimore, Denver, San Juan and Seattle).

<sup>b</sup>Mantel-Haenszel OR stratified for city (adjustments for age, exchange sex, race/ethnicity produced similar results, not shown).

only main partners (19%) or no exchange partners (26%) but consistent across marital status (Table 2).

RAI prevalence was consistently high across cities, ranging from 18% in New Orleans (95% CI 16%-22%) to 60% in San Juan (95% CI 55%-65%; Figure 1 and Table S2). Among 18- to 19-year-olds, RAI prevalence varied substantially across cities (mean ranges: 6% in Miami to 61% in San Juan) and was lower than among 25to 29-year-olds in 5 cities; prevalence differed less among 25- to 29-year-olds and older age groups (Figure S2A). Across cities with at least 10 participants, RAI prevalence ranged between 18% and 50% among Blacks, 15% and 60% among Hispanics, 14% and 69% among Whites and 20% and 64% among other races/ethnicities (Figure S2B). In all cities, RAI prevalence was higher among women who had casual-only and main and casual partners over the past year than women who had main partners only (Figure S2C) and was higher among women exchanging sex than women who did not (Figure S2D).

#### 3.3 | How frequently is RAI practised?

A quarter (27%, 95% CI 25%-28%) of the sex acts during the most recent sexual episode of RAI women were RAI (Table 2). Similarly, a quarter of unprotected sex acts were unprotected RAI (27%, 95% CI 26%-29%) (results not shown). The RAI fraction ranged between 24% among 18- to 19-year-olds and 29% among 40- to 60-year-olds (P = .05); 19% among White women and 28% among Hispanic women (P = .28); and was consistent across marital status (26%-28%, P = .67). The RAI fraction was higher in women exchanging sex (30%, OR = 1.28, 95% CI 1.10-1.47, P < .001) than women not exchanging sex (25%) (Table 2).

Across cities, the RAI fraction varied between 18% (95% CI 12%-25%) in Denver and 34% (95% CI 29%-39%) in San Juan. Patterns of RAI fraction by age group, race/ethnicity and exchange sex within cities resembled the overall patterns (though comparisons across cities were limited by small numbers) (data not shown).

# 3.4 | Differences in sexual behaviours reported by women reporting/not reporting RAI in the past year

Table 3 describes the sexual behaviours of RAI and non-RAI women. RAI women reported higher numbers of sexual partners (mean difference = 6.7, 95% CI 4.7-8.7) were more likely to report casual partners at last sex (OR = 1.91 95% CI 1.74-2.10) and report a partner with unknown/positive HIV status (OR = 1.71 95% CI 1.56-1.88), but were less likely to report condoms with main or casual partners at last RVI (eg OR = 0.44, 95% CI 0.38-0.50) and hardly changed after stratifying by city (Table 3). Stratification by age group, race/ethnicity and exchange sex produced similar results (not shown). There was only weak evidence that RAI women used condoms less often during last RAI than last RVI (mhOR = 0.80, 95% CI 0.61-1.05) (Table 3).

# 3.5 | Predicted fraction of heterosexually acquired HIV infections due to RAI

The model suggests that RAI independently contributed two-fifths of all annual heterosexually acquired HIV infections among this atrisk sample, that is  $PAF_{RAI} = 41\%$  (80% UI: 18%-55%) (Figure 2A). The  $PAF_{RAI+Beh}$  reflecting the contribution of RAI and riskier sexual behaviours of RAI women was only 2 percentage points higher (43%, 80% UI: 17%-63%) (Figure 2A).

Across cities, PAF<sub>RAI</sub> ranged from 21% (80% UI: 7%-39%) in Denver to 57% (80% UI: 30%-70%) in San Juan reflecting the RAI prevalence across cities (Figure 2B). PAF<sub>RAI</sub> estimates did not differ substantially by age group, or race/ethnicity (Figure S3) reflecting limited differences in RAI prevalence and RAI fraction between groups. However, PAF<sub>RAI</sub> was substantially greater for women exchanging sex than women not exchanging sex overall (median: 57% vs 31%) and across all cities (ranges = exchange: 30%-64%; not exchange: 15%-56%) apart from Dallas (PAF<sub>RAI</sub>: exchange similar to not exchange ~ 30%) (Figure 2A, Figure S4).

## 3.6 | Uncertainty and sensitivity analyses

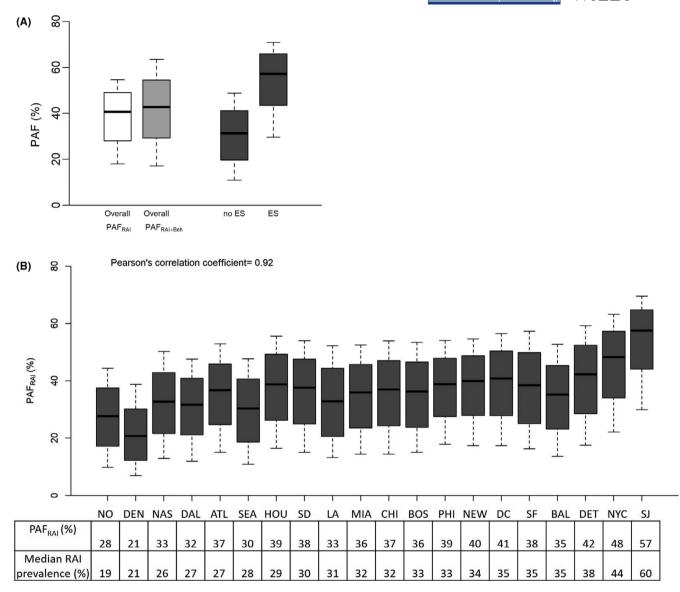
First, in our uncertainty analysis, RR<sub>RAI</sub> (correlation = 0.89) and the total number of RVI acts among non-RAI women (correlation = 0.28) were the parameters that were most associated with the variation in PAF<sub>RAI</sub> estimates (Figure 3A). PAF<sub>RAI</sub> 80% uncertainty interval estimates increased from 20%-30% to 43%-58% if RR<sub>RAI</sub> increased from 5 to more than 15, respectively (Figure 3B), and decreased from 28%-55% to 15%-51% if number of vaginal acts increased from 50 to 150 (Figure 3C). Second, in our more general sensitivity analysis with wider parameter ranges the correlation with RR<sub>RAI</sub> was substantially lower (correlation = 0.59) and RAI prevalence and RAI fraction became more influential (correlation = 0.35, -0.27, respectively) followed by HIV prevalence among male partners (Figure 3D).

Finally, we assessed the influence of transmission due to needle sharing among PWID on our  $PAF_{RAI}$  estimates. Assuming 100% of infections among PWID come from injecting behaviours, the  $PAF_{RAI}$  due to RAI would range from 39% (UI: 17%-52%), 37% (UI: 16%-49%) and 32% (UI: 14%-43%) if the HIV incidence rate among PWID was the same, twice as large and five times larger than in NIDU.

## 4 | DISCUSSION

Our results suggest that approximately one in three low-income women at increased risk for HIV infection in the US NHBS sample practised RAI at least once a year, overall. RAI was commonly practised across cities (~1 in 2 to ~1 in 5), including by young women (18-19 years old). Women who practised RAI in the past year did so frequently (overall approximately one RAI/unprotected RAI in 4 sex acts/unprotected sex acts), which means that in the whole sample of women (reporting and not reporting RAI), about 1 in 10 of all sex acts/

AJRI American Journal of Reproductive Immunology -WILEY 9 of 14

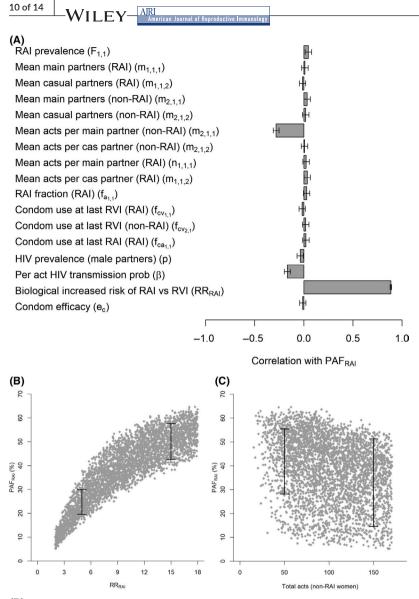


**FIGURE 2** A, Model estimates of the contribution of RAI to new annual HIV infections due to RAI alone ( $PAF_{RAI}$ ) and due to RAI and riskier behaviours of RAI women ( $PAF_{RAI+Beh}$ ) overall and among those who do (ES) and do not exchange sex (No ES). B,  $PAF_{RAI}$  in 20 US cities. Boxplots (median, and 10th-90th percentiles) are shown in ascending order of city-specific median past-year RAI prevalence (Pearson's correlation coefficient between RAI prevalence and median PAF across cities). City abbreviations are as in Figure 1

unprotected sex acts were RAI/unprotected RAI. Women practising RAI also reported riskier sexual behaviours than non-RAI women: more sexual partners annually and lower condom use with main and casual sexual partners, even though condom use was universally low.

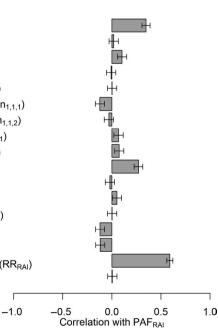
Despite only 11% of all unprotected acts being unprotected RAI, RAI alone may contribute to 41% (80% UI: 18%-55%; city range: 21%-57%) of heterosexually acquired incident HIV infections annually among low-income women in the NHBS sample, due primarily to the high risk of HIV transmission during RAI. The higher sexual risk behaviour of women practising RAI had a negligible impact on the PAF. The PAF<sub>RAI</sub> was even higher among women exchanging sex (overall: ~60%, city range: 30%-64%) partly because RAI prevalence was the highest and about twice as large among women who exchanged sex (overall and across cities) than among women who did not. Even though younger and Black women tended to report lower RAI prevalence than older or White and Hispanic women, there were no major differences in PAF estimates by age or race/ethnicity given the relatively small differences in RAI prevalence and no difference in the fraction of last sex acts that were RAI across these groups.

RAI prevalence among low-income women in this study is higher overall and across all ages than general populations,<sup>7</sup> but comparable to other at-risk populations<sup>13</sup> in the USA. Our estimates of prevalence among 18- to 19-year-old women are consistent with recent review estimates among youth (20%-24%)<sup>5</sup> and add to growing evidence of a wide (and widening) sexual repertoire among adolescents in the USA<sup>43,44</sup> and elsewhere.<sup>5,45,46</sup> Similar to our findings, other studies among at-risk and general populations also found Black women were less likely than White women to report lifetime<sup>14,47,48</sup> or recent RAI<sup>12</sup> and yet others observe no differences.<sup>13,49</sup> While our results do not exclude RAI



## (D)

RAI prevalence (F1,1) Mean main partners (RAI) (m<sub>1,1,1</sub>) Mean casual partners (RAI) (m112) Mean main partners (non-RAI) (m2.1.1) Mean casual partners (non-RAI) (m<sub>2,1,2</sub>) Mean acts per main partner (non-RAI) (n<sub>1,1,1</sub>) Mean acts per cas partner (non-RAI) (m1,1,2) Mean acts per main partner (RAI) (m2.1.1) Mean acts per cas partner (RAI) (m<sub>2,1,2</sub>) RAI fraction (RAI) (fa11) Condom use at last RAI (RAI) (f<sub>cv11</sub>) Condom use at last RVI (RAI) (f<sub>cv2.1</sub>) Condom use at last RVI (non-RAI) (fca11) HIV prevalence (male partners) (p) Per act HIV transmission prob (β) Biological increased risk of RAI vs RVI (RR<sub>RAI</sub>) Condom efficacy (e<sub>c</sub>)



**FIGURE 3** A, Tornado plot showing the correlation between uncertainty in PAF<sub>RAI</sub> overall model (J = 1) and key model parameters from NHBS-HET analysis. Input parameter ranges for each of the parameters are shown in Table 1. B, C, scatter plots of the most influential parameters (endpoints represent 80% UI): RR<sub>RAI</sub> (in B), total number of acts among non-RAI women (in C). D, Tornado plot showing correlation of PAF<sub>RAI</sub> variability with wider ranges of variables taken from the minimum and maximum values across cities as a HIV risk factor for Black women, other factors driving risk such as partner concurrency<sup>49</sup> and the sexual network may also be influential.<sup>50</sup> Our results are consistent with findings from other studies that women who practise RAI tend to report higher numbers of sexual partners,<sup>49</sup> exchange sex<sup>12,49,51</sup> and lower condom use during vaginal and anal sex.<sup>47,49</sup>

We know of three other mathematical models predicting the contribution of RAI to different heterosexual epidemics: two from Africa<sup>52,53</sup> and one from the USA.<sup>54</sup> Our estimates are slightly higher than O'Leary et al's<sup>54</sup> transmission dynamics model predictions for a nationally representative population of 13- to 64-year-old US women over one year (PAF: 28%) but are comparable to estimates for 18- to 34-year-old women who have higher RAI prevalence (PAF: 40%).<sup>54</sup> Their model also accounts for transmission risk through injection drug use. Our estimates are more comparable when we account for HIV infection risk from needle sharing (32%-39%). The remaining differences can be partly explained because the two models use different prior ranges for sensitive model parameters; O'Leary et al<sup>54</sup> use data from general populations with higher condom use, lower RAI prevalence and RAI fraction than reported by women in the NHBS survey.

#### 4.1 | Strengths and limitations

Our analysis has several strengths and some limitations chiefly due to shortcomings in data. We report for the first time about 4 in 10 new heterosexually acquired HIV infections among a specific population of low-income women at increased risk of HIV infection in the USA may be due to RAI despite a minority of all unprotected sex acts being unprotected RAI. We benefited from detailed high-quality sexual behaviour data from multiple cities, which allowed us to account for parameter uncertainties and for detailed differences in the sexual behaviour of women reporting and not reporting RAI, across different demographic and risk groups and twenty different cities. We were able to draw on a comparable study (HPTN-064) to provide estimates of HIV incidence and the relative risk of RAI to calibrate the model.<sup>37,38</sup> While we cannot exclude the possibility of reporting biases of RAI from FTFI, which can produce lower estimates for sensitive behaviours than more confidential methods,<sup>55</sup> NHBS estimates were similar to those from HPTN-064, which used more confidential methods (RAI prevalence: 38%). Our analysis likely reflects the average behaviour prevailing over the 2010-2013 period rather than a specific year. Prior parameter ranges were derived from confidence intervals of estimates that were unadjusted for RDS design. However, this did not impact our modelling results as our PAF and UI estimates were very similar even after quadrupling standard errors (ie prior parameter ranges) in additional sensitivity analyses (results not shown). The lack of impact is because the main source of uncertainty in PAF estimates was due to uncertainty in estimates of the biological increased risk of RAI compared to RVI. Although the range for this parameter was informed by pooled estimates from systematic literature reviews, it remains uncertain because it is based on few studies.<sup>1,2,33-35</sup> We did AJRI American Journal of Reproducti

not have data on the number of RVI and RAI acts (used to estimate the total number of sex acts and the fraction of sex acts that are RAI). Instead, we approximated the fraction of acts that were RAI using the fraction of RAI at the last sexual episode, which could be biased due to over- or under-reporting of certain practices at last sex. Our range for the RAI fraction is slightly higher but overlaps the confidence intervals of an estimate from a 1999 study among STI clinic attendees<sup>13</sup> and is comparable with estimates from general populations.<sup>54</sup> The total number of sex acts was informed from the literature and calibrated by model fitting. Our uncertainty analysis suggested that, while this was not the most important source of uncertainty in PAF estimates, it was still influential, meaning that questions on the number of protected and unprotected RAI and RVI acts would be valuable additions to future NHBS cycles. Our past-year PAF estimates may underestimate the contribution of RAI to HIV transmission at a population level as these estimates do not account for onward transmissions from women to their male partners, and so on. Nevertheless, our results are consistent with a transmission dynamic modelling study.<sup>54</sup>

Our extensive sensitivity analyses demonstrate the robustness of our findings and show that RAI contributes at least a third of infections even when infections from injecting drug use are accounted for. This estimate assumes all HIV infections among PWID in NHBS were due to injection practices and that the incidence rate among PWID was five times greater than the incidence rate among NIDU. These estimates are conservative because a fraction of infections among PWID are likely sexual,<sup>56-58</sup> and available studies suggest HIV incidence rates among PWID may be about twice those observed among higher risk heterosexuals.<sup>59</sup> Even though our estimates are not representative of all low-income women at increased risk of HIV in the USA, this population is historically underserved for prevention and care<sup>26,60,61</sup> and are a priority population for HIV prevention.<sup>27,28</sup>

#### 4.2 | Public health implications

Our analysis highlights RAI as a key risk factor for HIV acquisition among women across a range of demographic and risk groups. This finding can usefully inform HIV prevention strategies among heterosexual women at increased risk for HIV infection in the USA as well as future data collection. The consistently high prevalence of RAI in young women across cities is particularly concerning because it is often coerced.<sup>17,62,63</sup> which could further elevate the per-act HIV risk.<sup>48,64-66</sup> Although women who engage in RAI also have higher risk practices, our results suggest that the greatest risk is due to the elevated transmission efficiency during RAI. These findings imply that vaginal microbicides or rings with no efficacy against rectal transmission may have limited utility for this population and, together with our observations of consistent low condom use, support the value of pre-exposure prophylaxis drugs with systemic activity. Finally, our larger sensitivity analysis suggested HIV studies wishing to evaluate RAI in contexts where no data exist should prioritise RAI prevalence and RAI fraction, agreeing with previous recommendations.<sup>65</sup> EY American Journal of Reproductive Immunolo

Despite the importance of RAI to heterosexual HIV transmission, key data to estimate its contribution to HIV epidemics such as the frequency of RAI sex acts are missing. The extent that RAI is underreported and imprecisely measured<sup>5,67</sup> in different contexts and subgroups affects the accuracy of our estimates of RAI practices across populations and our estimates of its contribution to HIV epidemics.

#### ACKNOWLEDGMENTS

Research reported in this publication was supported by the National Institute of Allergy and Infectious Diseases of the National Institutes of Health Award [Grant Numbers R01Al057020 and UM1 Al068619]. We thank the HPTN Modelling Centre, which is funded by the US National Institutes of Health (NIH UM1 Al068617) through HPTN, for partial funding of this work. The content is solely the responsibility of the authors and does not necessarily represent the official views of the National Institutes of Health or the Centers for Disease Control and Prevention.

#### CONFLICT OF INTEREST

B. Shacklett has received research contracts from Gilead Sciences and consulting fees from Merck, Inc; both are unrelated to the work described in this paper. A. A. Adimora has received personal funds from ViiV, Merck and Gilead and received research funds from Gilead. All other authors declare no conflicts of interest.

#### ORCID

Jocelyn Elmes D https://orcid.org/0000-0003-2097-5465 Romain Silhol D https://orcid.org/0000-0002-5750-7609 Barbara Shacklett https://orcid.org/0000-0002-7067-732X Marie-Claude Boily D https://orcid.org/0000-0003-3919-006X

#### REFERENCES

- Baggaley RF, White RG, Boily M-C. HIV transmission risk through anal intercourse: systematic review, meta-analysis and implications for HIV prevention. Int J Epidemiol. 2010;39(4):1048-1063.
- Baggaley RF, Owen BN, Silhol R, et al. Does per-act HIV-1 transmission risk through anal sex vary by gender? An updated systematic review and meta-analysis. Am J Reprod Immunol. 2018;80(5):e13039.
- Boily M-C, Dimitrov D, Abdool Karim SS, Mâsse B. The future role of rectal and vaginal microbicides to prevent HIV infection in heterosexual populations: implications for product development and prevention. Sex Transm Infect. 2011;87(7):646-653.
- Mâsse BR, Boily M-C, Dimitrov D, Desai K. Efficacy dilution in randomized placebo-controlled vaginal microbicide trials. *Emerg Themes Epidemiol.* 2009;6(1):5.
- Owen B, Brock P, Butler A, et al. Prevalence and frequency of heterosexual anal intercourse among young people: a systematic review and meta-analysis. *AIDS Behav.* 2015;19(7):1338-1360.
- Owen BN, Elmes J, Silhol R, et al. How common and frequent is heterosexual anal intercourse among South Africans? A systematic review and meta-analysis. J Int AIDS Soc. 2017;20(1):21162.
- Herbenick D, Reece M, Schick V, Sanders SA, Dodge B, Fortenberry JD. Sexual behavior in the United States: results from a national probability sample of men and women ages 14–94. J Sex Med. 2010;7:255-265.
- Mercer CH, Tanton C, Prah P, et al. Changes in sexual attitudes and lifestyles in Britain through the life course and over time:

findings from the National Surveys of Sexual Attitudes and Lifestyles (Natsal). *Lancet*. 2013;382(9907):1781-1794.

- Herbenick D, Bowling J, Fu T-C, Dodge B, Guerra-Reyes L, Sanders S. Sexual diversity in the United States: results from a nationally representative probability sample of adult women and men. *PLoS* ONE. 2017;12(7):e0181198.
- Aral SO, Patel DA, Holmes KK, Foxman B. Temporal trends in sexual behaviors and sexually transmitted disease history among 18- to 39-year-Old Seattle, Washington, residents: results of random digit-dial surveys. Sex Transm Dis. 2005;32(11):710-717.
- Gindi RM, Ghanem KG, Erbelding EJ. Increases in oral and anal sexual exposure among youth attending STD clinics in Baltimore, Maryland. J Adolesc Health. 2008;42(3):307-308.
- Javanbakht M, Guerry S, Gorbach PM, et al. Prevalence and correlates of heterosexual anal intercourse among clients attending public sexually transmitted disease clinics in Los Angeles County. Sex Transm Dis. 2010;37(6):369-376.
- Tian LH, Peterman TA, Tao G, et al. Heterosexual anal sex activity in the year after an STD clinic visit. Sex Transm Dis. 2008;35(11):905-909.
- 14. Benson LS, Martins SL, Whitaker AK. Correlates of heterosexual anal intercourse among women in the 2006–2010 National Survey of Family Growth. *J Sex Med*. 2015;12(8):1746-1752.
- Reynolds GL, Fisher DG, Rogala B. Why women engage in anal intercourse: results from a qualitative study. Arch Sex Behav. 2015;44(4):983-995.
- Reynolds GL, Latimore AD, Fisher DG. Heterosexual anal sex among female drug users: U.S. National compared to local long beach, California data. *AIDS Behav.* 2008;12(5):796-805.
- Lescano CM, Houck CD, Brown LK, et al. Correlates of heterosexual anal intercourse among at-risk adolescents and young adults. *Am J Public Health.* 2009;99(6):1131-1136.
- Jenness SM, Begier EM, Neaigus A, Murrill CS, Wendel T, Hagan H. Unprotected anal intercourse and sexually transmitted diseases in highrisk heterosexual women. *Am J Public Health*. 2011;101(4):745-750.
- McGowan I. Rectal microbicides: a new focus for HIV prevention. Sex Transm Infect. 2008;84(6):413-417.
- Halperin DT. Heterosexual anal intercourse: prevalence, cultural factors, and HIV infection and other health risks, Part I. AIDS Patient Care STDS. 1999;13(12):717-730.
- 21. McGowan I. Rectal microbicides: can we make them and will people use them? *AIDS Behav.* 2011;15(Suppl 1):S66-71.
- MTN. https://mtnstopshiv.org/news/researchers-launch-first-ever-phase-ii-safety-study-rectal-microbicide-prevent-hiv. 2013. Accessed July 09, 2019.
- Fernández-Romero JA, Deal C, Herold BC, et al. Multipurpose prevention technologies: the future of HIV and STI protection. *Trends Microbiol.* 2015;23(7):429-436.
- 24. Cranston RD, Lama JR, Richardson BA, et al. MTN-017: a rectal phase 2 extended safety and acceptability study of tenofovir reduced-glycerin 1% gel. *Clin Infect Dis.* 2017;64(5):614-620.
- Centers for Disease Control and Prevention. HIV Surveillance Report, 2017; vol. 29. http://www.cdc.gov/hiv/library/reports/hivsurveillance.html. 2018. Accessed April 16, 2020.
- Sionean C, Le BC, Hageman K, et al. HIV risk, prevention, and testing behaviors among heterosexuals at increased risk for HIV infection – National HIV Behavioral Surveillance System, 21 U.S. cities, 2010. MMWR Surveill Summ. 2014;63(14):1-39.
- Gallagher KM, Sullivan PS, Lansky A, Onorato IM. Behavioral surveillance among people at risk for HIV infection in the U.S.: the National HIV Behavioral Surveillance System. *Public Health Rep.* 2007;122(Suppl 1):32-38.
- Lansky A, Sullivan PS, Gallagher KM, Fleming PL. HIV behavioral surveillance in the U.S.: a conceptual framework. *Public Health Rep.* 2007;122(Suppl 1):16-23.

RI

- CDC. NHBS Round 3 Model Surveillance Protocol. Behavioral Surveillance Team NCHSTP/DHAP-SE/BCSB. 2011. https://www. cdc.gov/hiv/statistics/systems/nhbs/operations.html. Accessed January 17, 2017.
- Heckathorn DD. Respondent-driven sampling II: deriving valid population estimates from chain-referral samples of hidden populations. Soc Probl. 2002;49(1):11-34.
- US Department for Health and Human Services. The 2009 HHS Poverty Guidelines. https://aspe.hhs.gov/2009-hhs-poverty-guide lines. Federal Register. 2009;74(14):4199-4201.
- Agresti A. Categorical data analysis, 2nd edn. New York, NY: Wiley-Interscience; 2002.
- Boily M-C, Baggaley RF, Wang L, et al. Heterosexual risk of HIV-1 infection per sexual act: a systematic review and meta-analysis of observational studies. *Lancet Infect Dis.* 2009;9(2):118-129.
- Patel P, Borkowf CB, Brooks JT, Lasry A, Lansky A, Mermin J. Estimating per-act HIV transmission risk: a systematic review. *AIDS*. 2014;28(10):1509-1519.
- Jin F, Jansson J, Law M, et al. Per-contact probability of HIV transmission in homosexual men in Sydney in the era of HAART. *AIDS*. 2010;24(6):907-913.
- CDC. HIV infection among heterosexuals at increased risk United States, 2010. MMWR. 2013;62(10):183-188.
- Hodder S, Justman J, Hughes J, et al. HIV Incidence in Women at Risk for HIV Acquisition in the United States: HPTN 064 (ISIS Study) [Webinar: W-159]. 19th Conference on Retroviruses and Opportunistic Infections. 2012;March 5-8 Seattle, WA.
- Hodder SL, Justman J, Hughes JP, et al. HIV acquisition among women from selected areas of the United States. Ann Intern Med. 2013;158(1):10-18.
- IHS: Latin Hypercube samples. [computer program]. Rob Carnell. R package version 0.16. https://CRAN.R-project.org/package=lhs; 2018.
- Rothman KJ, Greenland S, Lash TL. Modern epidemiology, 3rd edn. Philadelphia, PA: Wolters Kluwer Health/Lippincott Williams & Wilkins; 2008.
- R Core Team. R: A Language and Environment for Statistical Computing. [computer program]. Vienna, Austria: R Foundation for Statistical Computing. https://www.R-project.org/. 2017.
- RStudio Team. RStudio: Integrated Development for R. [computer program]. Boston MA: RStudio Inc; 2016. http://www.rstud io.com/.2016
- Benson Lyndsey, Gilmore Kelly, Micks Elizabeth, Prager Sarah. Heterosexual Anal Intercourse among Teenagers in the United States. *Journal of Pediatric and Adolescent Gynecology*. 2016;29 (2):209http://dx.doi.org/10.1016/j.jpag.2016.01.116.
- 44. Halpern CT, Haydon AA. Sexual timetables for oral-genital, vaginal, and anal intercourse: sociodemographic comparisons in a nationally representative sample of adolescents. *Am J Public Health*. 2012;102(6):1221-1228.
- Ajduković D, Štulhofer A, Baćak V. Rising popularity of anal intercourse and sexual risk taking: findings from two national probability studies of young Croatian adults. *Int J STD AIDS*. 2012;23(11):785-791.
- Lewis R, Tanton C, Mercer CH, et al. Heterosexual practices among young people in Britain: evidence from three National Surveys of Sexual Attitudes and Lifestyles. J Adolesc Health. 2017;61(6):694-702.
- Leichliter JS, Chandra A, Liddon N, Fenton KA, Aral SO. Prevalence and correlates of heterosexual anal and oral sex in adolescents and adults in the United States. J Infect Dis. 2007;196(12):1852-1859.
- Hess KL, Javanbakht M, Brown JM, Weiss RE, Hsu P, Gorbach PM. Intimate partner violence and anal intercourse in young adult heterosexual relationships. *Perspect Sex Reprod Health*. 2013;45(1):6-12.

- Gorbach PM, Manhart LE, Hess KL, Stoner BP, Martin DH, Holmes KK. Anal intercourse among young heterosexuals in three sexually transmitted disease clinics in the United States. *Sex Transm Dis.* 2009;36(4):193-198.
- Adimora AA, Schoenbach VJ. Social context, sexual networks, and racial disparities in rates of sexually transmitted infections. J Infect Dis. 2005;191(s1):S115-S122.
- Hess KL, DiNenno E, Sionean C, Ivy W, Paz-Bailey G. Prevalence and correlates of heterosexual anal intercourse among men and women, 20 U.S. cities. *AIDS Behav.* 2016;20(12):2966-2975.
- 52. Maheu-Giroux M, Baral S, Vesga JF, et al. Anal intercourse among female sex workers in Côte d'Ivoire: prevalence, determinants, and model-based estimates of the population-level impact on HIV transmission. Am J Epidemiol. 2018;187(2):287-297.
- 53. Silhol R, Owen B, Elmes J, et al. The contribution of heterosexual anal intercourse (AI) to HIV transmission in Western Cape and KwaZulu-Natal Provinces in South Africa [Oral presentation]. AIDS Res Hum Retroviruses. 2016;32(S1):301.
- O'Leary A, DiNenno E, Honeycutt A, et al. Contribution of anal sex to HIV prevalence among heterosexuals: a modeling analysis. *AIDS Behav.* 2017;21(10):2895-2903.
- Phillips AE, Gomez GB, Boily M-C, Garnett GP. A systematic review and meta-analysis of quantitative interviewing tools to investigate self-reported HIV and STI associated behaviours in low- and middle-income countries. *Int J Epidemiol.* 2010;39(6):1541-1555.
- Solomon L, Astemborski J, Warren D, et al. Differences in risk factors for human immunodeficiency virus type 1 Seroconversion among male and female intravenous drug users. *Am J Epidemiol.* 1993;137(8):892-898.
- Strathdee SA, Galai N, Safaiean M, et al. Sex differences in risk factors for hiv seroconversion among injection drug users: a 10-year perspective. Arch Intern Med. 2001;161(10):1281-1288.
- Strathdee SA, Sherman SG. The role of sexual transmission of HIV infection among injection and non-injection drug users. J Urban Health. 2003;80(3):iii7-iii14.
- Mehta S, , Galai N, Astemborski J, et al. HIV incidence among injection drug users in Baltimore, Maryland (1988-2004). J Acquir Immune Defic Syndr. 2006;43(3):368-372.
- Aral SO, Adimora AA, Fenton KA. Understanding and responding to disparities in HIV and other sexually transmitted infections in African Americans. *Lancet.* 2008;372(9635):337-340.
- Chandra A, Skinner, JS. Geography and Racial Health Disparities. National Bureau of Economic Research Working Paper Series. 2003;No. 9513. Available: http://www.nber.org/papers/w9513. Accessed March 18, 2018.
- Marston C, Lewis R. Anal heterosex among young people and implications for health promotion: a qualitative study in the UK. BMJ Open. 2014;4(8):e004996.
- 63. Roye CF, Tolman DL, Snowden F. Heterosexual anal intercourse among Black and Latino adolescents and young adults: a poorly understood high-risk behavior. *J Sex Res.* 2013;50(7):715-722.
- 64. Maynard E, Carballo-Diéguez A, Ventuneac A, Exner T, Mayer K. Women's experiences with anal sex: Motivations and implications for STD prevention. *Persp Sex Reprod Health*. 2009;41(3):142-149.
- Baggaley RF, Dimitrov D, Owen BN, et al. Heterosexual anal intercourse: a neglected risk factor for HIV? Am J Reprod Immunol. 2013;69:95-105.
- Jewkes RK, Dunkle K, Nduna M, Shai N. Intimate partner violence, relationship power inequity, and incidence of HIV infection in young women in South Africa: a cohort study. *Lancet*. 2010;376(9734):41-48.
- Duby Z, Hartmann M, Mahaka I, et al. Lost in translation: language, terminology, and understanding of penile-anal intercourse in an HIV prevention trial in South Africa, Uganda, and Zimbabwe. J Sex Res. 2016;53(9):1096-1106.

II.EY AIRI American Journal of Reproductive Immunology

- Adimora AA, Hughes JP, Wang J, et al. Characteristics of multiple and concurrent partnerships among women at high risk for HIV infection. J Acquir Immune Defic Syndr. 2014;65(1):99-106.
- Davis KR, Weller SC. The effectiveness of condoms in reducing heterosexual transmission of HIV. Fam Plann Perspect. 1999;31(6):272-279.
- Smith D, Md MS, Herbst J, Zhang X, Rose C. Condom effectiveness for HIV prevention by consistency of use among men who have sex with men in the United States. J Acquir Immune Defic Syndr. 2015;68(3):337-344.
- 71. Deschamps M, Metch B, Ma MS, et al. Feasibility of identifying a female sex worker cohort at high risk of HIV infection in the Caribbean for HIV vaccine efficacy trials: longitudinal results of HVTN 907. *J Acquir Immune Defic Syndr.* 2016;71(1):70-77.
- Marrazzo JM, Ramjee G, Richardson BA, et al. Tenofovir-based preexposure prophylaxis for HIV infection among African women. N Engl J Med. 2015;372(6):509-518.

#### SUPPORTING INFORMATION

Additional supporting information may be found online in the Supporting Information section.

How to cite this article: Elmes J, Silhol R, Hess KL, et al; for the NHBS Study Group. Receptive anal sex contributes substantially to heterosexually acquired HIV infections among at-risk women in twenty US cities: Results from a modelling analysis. *Am J Reprod Immunol*. 2020;00:e13263. https://doi.org/10.1111/aji.13263