# Associations of head circumference at birth with early-life school performance and later-life occupational prestige

Serhiy Dekhtyar<sup>1</sup>, Hui-Xin Wang<sup>2</sup>, Kirk Scott<sup>3</sup>, Anna Goodman<sup>4,5</sup>, Ilona Koupil<sup>5</sup>, Agneta Herlitz<sup>1</sup>

- 1 Department of Clinical Neuroscience, Section of Psychology, Karolinska Institutet, Stockholm, Sweden
- Aging Research Center, Department of Neurobiology, Care Sciences and Society (NVS), Karolinska Institutet and Stockholm University.
- 3 Centre for Economic Demography and Department of Economic History, Lund University and Stockholm University Demography Unit
- 4 London School of Hygiene & Tropical Medicine, London, UK
- 5 Centre for Health and Equity Studies (CHESS); Stockholm University/Karolinska Institutet

**Corresponding author:** Serhiy Dekhtyar, Department of Clinical Neuroscience, Section of Psychology, Karolinska Institutet, Nobels Väg 9, 171 77 Stockholm, Sweden, serhiy.dekhtyar@ki.se , +46703955216

Note: this is a personal version, created by Anna Goodman, of the text of the accepted journal article. It reflects all changes made in the peer review process, but does not incorporate any minor modifications made at the proof stage. The complete citation for the final journal article is:

- Dekhtyar, S., H.-X. Wang, K. Scott, A. Goodman, I. Koupil and A. Herlitz (2015). "Associations of head circumference at birth with early-life school performance and later-life occupational prestige." Longitudinal and Life Course Studies 6(1): 26-42
- DOI: 10.14301/llcs.v6i1.308

Copyright © and Moral Rights for this paper are retained by the individual authors and/or other copyright owners

## **Abstract**

Head circumference at birth has been suggested as a marker of foetal brain development. Newborns with small head size have been shown to have lower intelligence scores in childhood. It is, however, unclear whether this relationship extends into adult life, and more importantly, whether adult status attainment and life-time success is affected as a result. Furthermore it is unclear how social origin at birth attenuates the relationship between foetal brain development, childhood cognitive outcomes and life-time status attainment. Using the Uppsala Birth Cohort Multigenerational Study, a unique population-based database of 14,192 individuals followed from birth into advanced old age, we demonstrate that those born with small head circumference experience reductions in both early-life school performance and life-time occupational prestige. These effects are not subject to modification by parental social class: small head size at birth is associated with lower grades and lower occupational prestige among individuals born into both advantaged and disadvantaged social classes. Employing causal mediation analysis we also demonstrate that the link between birth head circumference and adult occupational prestige is mainly a result of a direct effect, although a portion of this effect is also mediated by early-life school performance which also contributes to occupational attainment trajectories. These findings demonstrate the importance of early-life environments for cognitive development as well as lifetime status attainment.

## Introduction

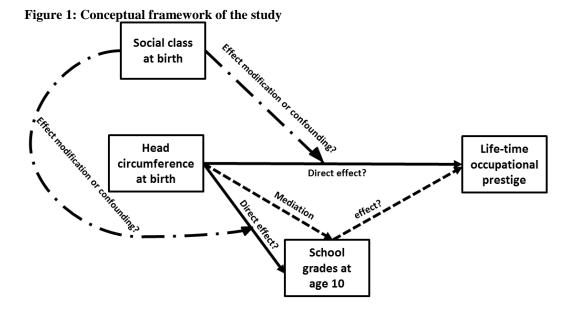
The foundations for brain development are laid down during the foetal stage of life. At birth, brain volume is about a third of the healthy adult brain volume [1]. Measures of head size at birth, such as bi-parietal diameter or head circumference (HC), are widely used in assessing foetal growth, dating pregnancies, and in the detection of foetal abnormalities [2]. The correlation between clinically measured HC and total brain volume is considerable (r=0.55, [3]), allowing birth head circumference to be considered a marker of in-utero brain development [4]. Foetal brain development affects postnatal cognitive outcomes [5] and several studies in children have shown that those born with smaller brains, as instrumented by low HC at birth, also have lower scores on cognitive tests in early-life, with the effect discernible even among babies born within the normal range of birth size [6-8].

Whereas extensive previous literature has explored the long-term effects of gestational age or birth-weight [9-11], studies on the long-term effects of birth HC are few and often report conflicting results. An association between bi-parietal diameter at birth and IQ in 48-74 year-olds has been reported, although HC at birth was not associated with intelligence scores in the same individuals [12]. Additionally, HC at birth was not related to either general cognitive ability or logical memory in mid- to late-life [13, 14]. However, a recent study demonstrated that HC at birth, together with other measures of birth characteristics, predicted cognitive outcomes among 68 year-old men [15]. Whether an association between birth HC and adult cognitive outcomes in fact translates into real-life success, such as adult status attainment, or occupational prestige has not yet been investigated.

Extensive previous literature has also indicated that parental socioeconomic status is a predictor of cognitive outcome in childhood [16, 17], and it is also associated with various indicators of

later-life status attainment and success [18, 19]. Although some previous studies have used measures of socioeconomic status, this has generally been limited to an attempt to control for possible confounding effects by social origin [20-22]. It has largely been overlooked that brain development takes place within a socioeconomic context [23], and that biological effects can manifest themselves differently depending on the social environment surrounding development. For example, previous research in Sweden has reported that preterm birth is related to poorer school achievement among children whose parents have low levels of education; among children of more highly educated parents, preterm birth has a much more limited detrimental effect [24]. On the other hand, two studies have reported no evidence of effect modification by social class in relation to the association between birth weight and subsequent cognitive outcomes [22, 25]. To our knowledge, no previous research has examined the issue of effect modification by social class in relation to head size at birth.

To date, no study has examined whether birth HC is simultaneously associated with childhood cognitive ability as well as adult status attainment. By introducing adult status attainment into a life-course model it becomes possible to examine how prerequisites for human capital accumulation (childhood cognitive ability) are leveraged into the outcomes of the human capital accumulation (adult status attainment or prestige) and how this process is affected by an indicator of in-utero development of the brain (birth HC). Furthermore, it is unclear from previous literature what role social class of origin plays in the relationship between foetal brain development and later-life outcomes. In this paper we investigated whether in-utero brain development, measured by HC at birth, affects (i) school grades reported at age 9-10 and (ii) later-life status attainment captured by occupational prestige, in the same individuals followed-up over the life course. We assessed both direct and indirect effects, as well as explicitly tested whether social origin is a confounder, or rather an effect modifier, for the link between HC at birth, school grades in childhood, and later-life status attainment (see Figure 1 for conceptual framework). These questions were examined using a unique population-based database, the Uppsala Birth Cohort Multigenerational Study, which combines high-quality Swedish register data with manually-collected archival information on individuals followed from birth until 80-94 years [26].

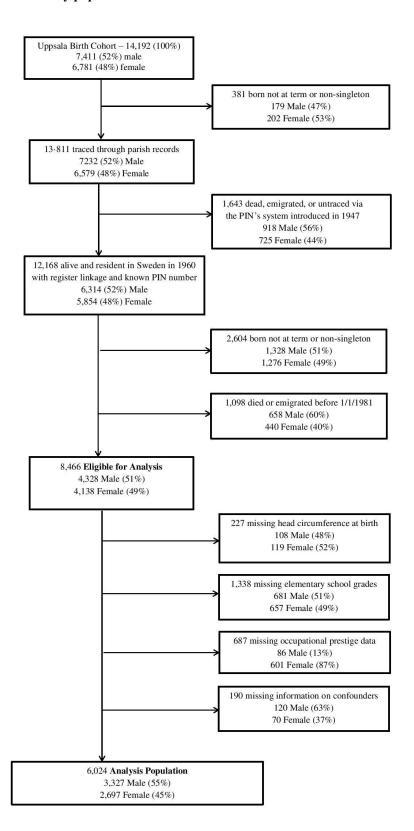


# **Methods**

#### **Study population**

The Uppsala Birth Cohort Multigenerational Study comprises all live births at the Uppsala University Hospital between 1915 and 1929. The study was approved by a Regional Ethics Committee in Stockholm, Sweden. The hospital delivered an estimated 75% of births in the city of Uppsala and 50% of births in surrounding rural parishes [27]. This population has previously been shown to be broadly representative of the Swedish population during that historical period in terms of infant mortality and subsequent fertility [27, 28]. From a total of 14,192 births, 13,811 were successfully traced through parish archives until death, emigration or until being assigned a personal identification number in 1947. Of these, 12,168 were alive and resident in Sweden in 1960, constituting the population assessed for eligibility, for whom record linkage provided detailed information over their lives. After excluding those who did not meet our inclusion criteria, or who had missing data, our analysis population amounted to 6,024 individuals (Figure 2).

Figure 2: Study population flow



#### Head circumference at birth

We were interested in the effects of in-utero brain development within the normal range of deliveries, and therefore restricted our sample to term, singleton babies. As a result, we excluded multiple births (N=293), pregnancies lasting less than 37 weeks (N=678) or more than 41 weeks (N=1,274), as well as unknown gestation durations (N=359).

We used occipito-frontal circumference as our measure of head circumference as this has been previously shown to be an appropriate index of brain weight among infants [4], but also because occipito-frontal measurements were collected for the entire UBCoS population over the study period of 1915-1929. Measurements of bi-parietal diameter, another measure of foetal head growth, began in 1924 and are therefore available for only a fraction of study participants. Occipito-frontal circumference was measured to the nearest 0.1 cm by passing a tape measure around the widest horizontal protuberance of the occiput (i.e., forehead around back of head). The range of HC in the sample of term singleton deliveries was 23-46.1 cm. We expressed these values in terms of gestational-age-standardized Z-scores, which were then categorized into three groups to denote small gestational-age-standardized HC (STD<-1), average gestational-agedstandardized HC (-1\le STD\le 1), and large gestational-age-standardized HC (STD\le +1). Continuous specification of the HC variable with polynomial functions was also tested, although we decided to use standard deviation cut-offs for comparability with previous literature [6]. Head circumference measurements were recorded for 8,239 individuals (97%) who passed prior inclusion criteria. On average, HC at birth was lower for girls than for boys, as well as for babies born into disadvantaged SES backgrounds. The correlation between gestational-age-standardized HC and birth weight standardized for gestational age was .58.

#### Early-life school grades

We extracted information on grades collected during the spring term of elementary school's third year, when individuals were mostly nine or ten years old. School grades have been previously shown to be associated with cognitive ability and IQ ( $r\approx.5$ ) in Sweden and elsewhere [29-31]. We extracted marks from the following seven subjects: arithmetic and geometry, writing and grammar, speech and reading, Christian religion studies, handwriting, local geography and history, and workbook exercises from different subjects.

Subjects were marked using the grades C (lowest), Bc, B, Ba, AB, a and A (highest), with additional qualification with pluses and minuses. We re-coded the marks from 0 (Grade C) to 18 (Grade A) in accordance with the scoring system suggested by the Swedish education authorities in 1942 [32]. We calculated an overall third grade mean score after standardizing marks in each subject individually. Factor analysis confirmed that a single latent factor explained much of the observed variation in the marks (first Eigenvalue 3.71, second 0.79).

School grades were successfully obtained from the archives for 6,901 (84%) individuals who fulfilled prior inclusion criteria. They were more likely to be untraced among children of higher socio-economic status (SES), likely reflecting weaker coverage of private schools in the dataset [33].

#### **Life-time status attainment – adult occupational prestige**

We measured individuals' life-time status attainment by capturing a prestige score associated with their longest-held occupation in adulthood. We used the Standard International Occupational Prestige Scale (SIOPS) [34], which is a continuous scale (range 6-78) that emphasizes subjective perceptions of social rewards, such as approval, respect, admiration, and contempt inherent in occupations [35]. It is flexible with respect to national, social, and cultural settings since it was developed as a result of averaging prestige scales from 60 countries. This occupational prestige score was assigned to the most frequently reported occupation found in the censuses of 1960, 1970, and 1980. Health professionals (prestige score: 70) and higher education professionals (prestige score 60) were some of the most common high-prestige occupations in the data, whereas cleaners (prestige score 21) and low-level clerks (prestige score 30) were some of the most common low-prestige occupations.

Individuals with missing or unreported occupational information were excluded, amounting to 10% of those who passed prior inclusion criteria. Of the 687 with unknown occupations, women were over-represented (87%), likely as a result of being housewives. We ran a sensitivity analysis where females with unreported occupational information were assigned a SIOPS score equivalent to an ISCO code 5121, "housekeepers and other workers" which is a paid position. Since substantive results remained unchanged we opted for not including these individuals in the final analysis to avoid misclassification. If an individual had held different positions across all three censuses (about 20% of cases), we based their lifetime occupation on the 1970 poll (i.e., when they were 41-55 years old), as research has demonstrated that in comparable cohorts of Swedish men and women, improvements in occupational prestige flatten out after 40 years of age [36]. Mortality did not bias the assignment of prestige scores due to our requirement that study subjects survive until January 1, 1981, allowing us a window of three population censuses to determine individuals' lifetime occupation.

#### Social class at birth

Family social class at birth was based on father's occupation if present (80%), or mother's occupation if not (20%). It was derived in accordance with the Swedish socioeconomic classification scheme with a category "house-daughters" added to identify unemployed single mothers living with their parents at the time of the birth of their child. We, in accordance with a previous study based on similar material [37], generated a binary indicator of social origin that distinguishes between advantaged background (children of higher and intermediate non-manual workers; entrepreneurs and farmers; skilled manual workers) and disadvantaged background (children of low non-manual workers; unskilled labourers in production; unskilled workers in service; house-daughters).

#### **Statistical analysis**

We estimated a series of progressively-adjusted ordinary least squares regressions predicting elementary school grades and life-time occupational prestige, concluding with a fully-adjusted model that also included parental social class at birth. Sex, birth year, maternal age at childbirth, birth order, and birth weight were considered as potential confounders. We tested for interactions between HC and social class at birth when predicting childhood school grades as well as

occupational prestige. Next, we examined the relationship between birth HC and school grades as well as adult occupational prestige within the levels of social origin, suspecting that social origin might be an effect modifier, rather than a confounder. We then investigated how social origin and HC at birth work together in shaping childhood school grades and long-term occupational prestige.

Finally, we employed mediation analysis to establish whether the relationship between birth HC and occupational prestige is direct or mediated via childhood school grades. A method for causal mediation analysis that builds on the counterfactual framework was applied [38]. Assumption of sequential ignorability required for identification of causal mediation was tested using a method for sensitivity analysis suggested in relevant literature [39]. Causal mediation and sensitivity analyses were conducted in STATA using the modules "medeff" and "medsens" developed by [40].

### **Results**

Of the original 14,192 UBCoS participants, 8,466 were born singleton, at term, and were alive and resident in Sweden on January 1 1981, constituting the population eligible for analysis. Of these, 6,024 had non-missing information on head circumference, elementary school grades, occupational prestige, socioeconomic, and other background variables, making them the analysis population in the study (Figure 2). Background characteristics of the study participants are presented in Table 1. Study subjects were more likely to be male, born to mothers aged 25-29 years, and came from non-privileged social backgrounds. Mean level of school grades as well as occupational prestige was lower in individuals coming from disadvantaged social backgrounds. Similarly, both school grades and occupational prestige averages were the lowest among the subgroups of participants with small HC at birth.

The final analysis population and the 2,442 of those eligible, but excluded due to missing data on covariates, differed significantly with respect to family social class at birth (e.g. 12% born to parents of higher non-manual families among those excluded vs. 8% among those included, p<0.001). Social class differences were largely a result of excluding individuals with missing elementary school grades due to limited coverage of private schools preferred by high-SES parents. In addition, the proportion of women was higher among the excluded 2,442 individuals (60%, vs. 45% among those included, p<0.001). Our decision to remove individuals with missing occupational information (includes both missing data and non-economically-active individuals), among which women were over-represented, likely due to being housewives, drives these differences.

Table 1: Baseline characteristics of the study population: Uppsala Birth Cohort Multigenerational Study. 6,024 men and women

Variable	Range/categories	Percent	Mean grades (SD)	Mean prestige (SD)
Gender				
	Male	55%	-0.11 (0.72)	40.6 (11.9)
	Female	45%	0.12 (0.73)	35.3 (11.1)
Birth order				
	1	38%	0.11 (0.74)	39.6 (11.7)
	2-3	38%	0 (0.71)	38.3 (11.8)
	4-5	14%	-0.05 (0.74)	37.2 (11.1)
	6-16	10%	-0.08 (0.73)	35.1 (10.2)
Mother's age	at birth			
	15-19	5%	0.02 (0.77)	36.8 (10.3)
	20-24	26%	-0.03 (0.71)	37.2 (11.0)
	25-29	29%	0.05 (0.73)	39.3 (11.9)
	30-34	21%	0.07 (0.74)	39.0 (11.8)
	35-39	13%	0.01 (0.75)	38.5 (11.5)
	40-49	6%	0 (0.73)	37.2 (11.6)
Family social	l class at birth		, ,	, ,
•	Advantaged social class	42%	0.12 (0.75)	39.8 (12.2)
	Disadvantaged social class	58%	-0.04 (0.72)	37.2 (10.9)
Birth weight	(standardized by gest. age)		` '	, ,
C	Low (Z-score <-1)	13%	-0.03 (0.73)	37.8 (11.1)
	Average (Z-score -1 to 1)	71%	0.04 (0.74)	38.4 (11.6)
	Heavy (Z-score>1)	16%	0.02 (0.71)	38.4 (11.5)
Head circum	ference (gest. age-standard)		, ,	, ,
	Small (Z-score <-1)	12%	-0.02 (0.73)	35.7 (11.2)
	Average (Z-score -1 to 1)	75%	0.04 (0.73)	38.6 (11.7)
	Large (Z-score >1)	13%	0.01 (0.74)	39.1 (11.4)

Mean grades represent an average of marks in seven school subjects, each separately standardized with  $\overline{x}$ =0 and S=1; Occupational prestige is measured using a continuous scale ( $\overline{x}$ =38.3; range= 6-78); Advantageous social class: high/mediate no-manuals, entrepreneurs/farmers, and skilled manuals; Disadvantaged class: lower non-manuals, unskilled manuals in production, unskilled manuals in service, house-daughters

#### Head circumference at birth, school grades, and occupational prestige

We began by analysing the effects of birth HC on school grades (Table 2). In the minimally-adjusted model, small HC was associated with a reduction in mean standardized school grades (p<0.001). Subsequent adjustment for maternal age at birth, birth order, and birth weight resulted in marginal attenuation of the negative effect estimate of small HC at birth on elementary grades, which remained statistically-significant (p<0.001). A similar pattern was observed after further adjustment for social origin at birth (all estimates from the fully-adjusted model available in supplementary material): while some attenuation in the effect magnitude did occur, the negative relationship between small HC at birth and elementary school grades remained statistically significant (p<0.001). Children born to parents of advantaged social class received higher school marks at age 9-10 (p<.001). No statistically significant effect of larger HC at birth on school grades at 9-10 years was found in any of the models.

	Regression coefficients (95% confidence intervals) Outcome: school grades at age 9-10		
	Model 1	Model 2	Model 3
Small HC	-0.119***	-0.102***	-0.097***
	(-0.177, -0.061)	(-0.163, -0.043)	(-0.157, -0.037)
Average HC	0	0	0
	(ref)	(ref)	(ref)
Large HC	0.031	0.035	0.031
-	(-0.023, 0.084)	(-0.021, 0.092)	(-0.025, 0.087)
A decorate and CEC at heigh			0.156***
Advantaged SES at birth			(0.118, 0.193)

Table 2: Head circumference (HC) at birth and school grades at age 9-10 (N=6,024) Linear regression, OLS estimates

0.06

0.04

The effects of HC at birth on life-time occupational prestige are shown in Table 3. In a minimally-adjusted model, we found that individuals with small HC at birth experienced a reduction in prestige score associated with their longest-held adult occupation (p<0.001). This relationship appeared robust to further adjustments for birth characteristics, and, eventually, social class at birth (all estimates from the fully-adjusted model available in supplementary material). Social origin was a statistically significant predictor of occupational prestige score, with advantaged parental social class at birth associated with a high-prestige individual occupation in adulthood (p<0.001). As in the case with school grades, only small HC at birth was linked with suboptimal outcomes – larger HC did not affect occupational prestige attainment.

Table 3: Head circumference at birth (HC) and later-life occupational prestige (N=6024). Linear regression, OLS estimates

	Regression coefficient	s (95% confidence interva	als)
	Outcome: life-time oc		
	Model 1	Model 2	Model 3
Small HC	-1.805***	-1.636**	-1.551**
	(-2.688, -0.921)	(-2.571, -0.701)	(-2.484, -0.619)
Average HC	0	0	0
	(ref)	(ref)	(ref)
Large HC	-0.355	-0.434	-0.499
_	(-1.201, 0.490)	(-1.301, 0.432)	(-1.361, 0.363)
A decorate and CEC at hinth			2.271***
Advantaged SES at birth			(1.676, 2.877)
R2	0.06	0.09	0.10

<sup>\*\*\*</sup> p<0.01, \*\* p<0.05, \* p<0.1; Robust confidence intervals in parentheses; Model 1: adjusted for sex and birth cohort; Model 2: adjusted for sex, birth cohort, birth order, maternal age at birth, birth weight (gestational agestandardized); Model 3: based on model 2, additionally adjusted for social origin at birth (advantaged vs. disadvantaged)

<sup>\*\*\*</sup> p<0.01, \*\* p<0.05, \* p<0.1; Robust confidence intervals in parentheses; Model 1: adjusted for sex & birth cohort; Model 2: adjusted for sex, birth cohort, birth order, maternal age at birth, birth weight (gestational agestandardized); Model 3: based on model 2, additionally adjusted for social origin at birth (advantaged vs. disadvantaged)

#### Modification by social origin

We found no evidence of interaction between social class at birth and small HC when considering elementary school grades (p=0.14) or adult occupational prestige (p=0.59). Furthermore, small HC at birth was found to be associated with a reduction in grades and prestige amongst children born to parents from both advantageous and disadvantageous social classes (supplementary material, Table A2). Finally, in order to visualize the combined effect of social class and HC at birth with respect to elementary school grades and occupational prestige, we examined the effects of four indicator variables denoting four possible combinations between social origin (advantaged or not) and HC at birth (small or not) (Figures 3 & 4; model estimates in supplementary material, Table A3).

Figure 3: Combined effect of parental social class and head circumference (HC) at birth on school grades. Linear regression estimates

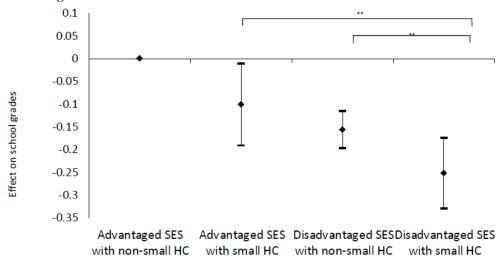
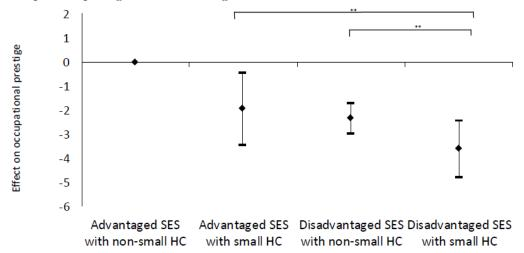


Figure 4: Combined effects of parental social class and head circumference (HC) at birth on life-time occupational prestige score. Linear regression estimates



95% confidence intervals; Adjusted for sex, birth year, birth order, maternal age at birth, birth weight (gestational age-standardized); Top lines denote statistical difference between estimated parameters; Estimates available in Table A3 in supplementary material

As can be seen in Figures 3 and 4, the greatest benefit in terms of school grades, as well as adult occupational prestige is reserved for individuals with non-small head size born to parents of advantaged social class, since any departure from this state results in reductions of both short-term and long-term cognitive and occupational outcomes. The estimated effect of disadvantaged social origin in combination with small HC was statistically different from the effect of disadvantaged social origin with normal head circumference, as well as the effect of advantaged social class with small head size. There was, however, no statistical difference between the latter two estimates, with the effect of advantaged origin with small HC being statistically similar to the effect of disadvantaged social class with non-small HC.

Mediation analysis: head circumference, school grades, and occupational prestige Results of the mediation analysis as well as of all previously-reported findings are presented in Figure 5. With respect to mediation analysis, HC at birth (modelled as a binary indicator distinguishing between small head size vs. the rest) was related to long-run occupational prestige both directly (adjusted average direct effect: -1.219; 95% CI: -2.212 to -0.293) and indirectly via elementary school grades (adjusted average causal mediation effect (ACME): -0.371; 95% CI: -0.579 to -0.189). The total adjusted effect of birth HC on adult occupational prestige, including the mediation by elementary school grades was -1.591 (95% CI: -2.580 to -0.650). The negative effect estimates implies a strong negative association between small head size and grades, which are positively related to adult occupational prestige. A portion of the effect between HC and occupational prestige was mediated by elementary school grades; the effect amounting to a quarter of the total effect of head size on occupational prestige.

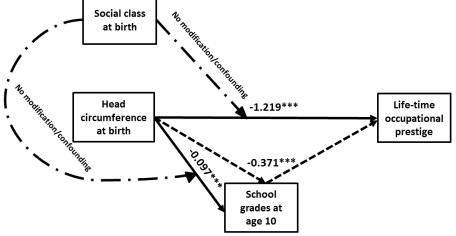


Figure 5: Mediation of HC's effects by school grades and previously-reported results

Estimates of the HC-prestige path and the HC-grades-prestige path (dash) are obtained from the causal mediation analysis: Direct effect: -1.219 (95% CI: -2.212 to -0.293); Average causal mediation effect (ACME): -0.371 (95% CI: -0.579 to -0.189); Total effect: -1.591 (95% CI: -2.580 to -0.650);  $\rho$  (correlation of errors between mediator and outcome models) at which ACME will be invalid: 0.20. All models estimated as part of the mediation analysis are adjusted for sex, birth year, birth order, maternal age at birth, birth weight (gestational age-standardized), and social class at birth. Estimate of the HC-school path are obtained from a fully-adjusted linear model with HC as exposure and school grades as outcome (Table 3, Model 3). "No modification/confounding" arrows indicate no evidence of confounding or effect modification of the HC-prestige and HC-school grades pathways by social class of origin (Table A2 in supplementary material; Figures 3 & 4; interaction analysis)

Results of the sensitivity analysis indicated that the correlation in omitted variables between the mediation and the outcome models would have to be 0.20 in order for the causal mediation effect to be invalidated. This means an unobserved confounder would have to explain a considerable 20% of the variance in both school grades and occupational prestige in order for the mediation estimates to become substantively changed.

#### **Discussion**

In this study we examined whether head circumference at birth, an indicator of brain development in utero, was associated with elementary school performance and life-time occupational prestige. Among individuals born at term, we found that those whose birth HC fell one standard deviation below the mean experienced reductions in both elementary school grades and life-time occupational prestige. These findings remained robust after adjustment for confounding due to birth characteristics as well as parental social class at birth. We also established that the association between HC at birth and short-term cognitive outcomes or life-time occupational prestige was not subject to effect modification by social class of origin. Finally, using a mediation analysis, we demonstrated that HC at birth was linked to long-run occupational prestige directly, as well as indirectly, by predicting early cognitive ability which then also affected occupational prestige, although the direct effect was the dominant one (Figure 5).

A major strength of this study is that we examined whether the effects of brain size at birth extend beyond such proximate outcomes as school grades in childhood and continue to affect outcomes of later-life occupational achievement and success in the same individuals. Some [12, 15, 41], but not all [13, 14], previous studies have reported an association between birth HC and later cognitive ability. However, instead of assessing cognitive performance in later life, we assessed occupational prestige which has both cognitive (the correlation between intelligence and occupational attainment is about .40 [42]) and social prerequisites, and which also can be viewed as a measure of lifetime status achievement. It has been reported previously that head circumference at birth, together with other birth outcomes, is associated with cognitive performance and cognitive change in adult life [15]. Our findings extend this literature by demonstrating that the negative effects of small HC at birth are discernible in childhood, and linger on to also affect status attainment in adulthood. Our second contribution is the demonstration that the link between birth HC and adult status attainment is not only present, but is also primarily direct and only somewhat mediated by the short-term effect of birth HC on childhood school grades, which then help shape adult occupational outcomes.

Our results are also consistent with previous literature reporting an association between foetal brain development and early-life cognitive ability [8, 43], although we used information on school grades at age 9-10 in the absence of explicitly-measured IQ. The reason why some infants are delivered with small HC is manifold. Maternal under-nutrition is one of the primary causes of small birth head circumference, although both genetic [44] and various environmental factors are also implicated [45, 46]. A model of foetal programming predicts that in-utero development might be constrained in order to maximize overall survival chances in the turbulent environment [47]. Consequently, investments in repair mechanisms or reserve tissues, such as excess neurons or synaptic capacity in the brain are likely to be reduced [8]. While the brain-sparing hypothesis

suggests that brain development ought to be shielded from adjustments aimed at postnatal fitness advantage in hostile environments [48], recent evidence suggests that those endocrine mechanisms that restrict foetal growth can also compromise neural development [49-53]. Programming of the hypothalamic-pituitary-adrenal (HPA) axis could play an important role in this process, with the HPA modification being an intermediate step between limited nutrition, foetal maturation, and postnatal pathophysiology [52]. Following the modification of the HPA, anabolic effects of the growth hormone are antagonized, resulting in changes in organ development and maturation, including the brain [8]. Therefore, the link between small head size at birth and cognitive outcomes could arise not only due to growth restriction that reduces brain volume, but also due to the relationship between the modifiers of foetal growth restriction (changes in the expression of the HPA axis) and postnatal cognitive outcomes.

It has been shown previously (Gale et al., 2006) that the effects of birth head circumference on childhood intelligence are weakened when later-life measurements of childhood head size are used instead. Postnatal estimates of head circumference might be more precise than measurements collected during delivery. Others, however, have indicated that both prenatal and postnatal measurements of head circumference can predict cognitive abilities among children at 56 months of age [7]. We did not have access to later estimates of head size and, therefore, cannot provide cues on the relative importance of different critical periods during brain development. Nonetheless, a reduction in the effect size of birth head size in favor of subsequently-measured estimates of head circumference, as reported by some, should indicate that a common causal pathway connects head size at birth, postnatal head growth, and childhood cognitive function [43].

Our study also demonstrated that the relationship between birth HC and school performance in childhood or occupational outcomes in adulthood is not readily explained by confounding or effect modification by social class of origin. Whereas no study has previously assessed effect modification by social class in relation to HC at birth, a previous study based on data from Sweden has shown that preterm birth predicts poor school achievement more strongly among children whose parents have low levels of education, with only a minor effect of preterm birth discernible among those born to more highly educated parents [24]. On the other hand, no evidence of effect modification by social origin was reported in two previous studies linking birth weight and childhood cognitive outcomes [22, 25] and our findings are consistent with these results. We reported only additive effects of birth HC and social origin with respect to childhood grades and life-time prestige. Essentially, disadvantaged social origin and small birth HC each imply a reduction in short-term as well as long-term cognitive and human capital outcomes. A combination of these disadvantages is associated with a proportionally greater reduction in the outcomes considered, although birth HC is detrimental, irrespective of a social class an individual may have been born into. Strengthened by no evidence of an interaction between social origin and HC, we, therefore, conclude that social origin and birth HC mainly act independently in shaping childhood school grades as well as general lifetime attainment.

Our finding of no effect modification by social origin is relevant to our earlier discussion about the underlying causes of small HC at birth. Maternal under-nutrition is undoubtedly one of the primary causes of small birth HC, and it is also likely related socioeconomic opportunities. We reported here, however, that infants of affluent and disadvantaged parents are equally vulnerable with respect to childhood school grades and adult occupational prestige if born with small HC.

While inadequate nutrition during pregnancy might apply to disadvantaged mothers, it is unlikely to be a decisive factor determining the birth outcomes of children born to affluent parents. Thus, it has been hypothesized previously that in high-SES families with abundant access to economic resources, occurrence of low birth-weight is likely underpinned by psychosocial factors, behavioural, or ethnic characteristics [54]. In addition to nutrition, previous research has identified maternal stress [55] and pesticide exposure [56] as correlates of small HC at birth and these factors might be at work here, at least when affluent families with small HC deliveries are considered.

Finally, we employed mediation analysis to examine the extent to which the link between head size at birth and adult occupational prestige was direct, or rather mediated by early cognitive ability at age 10. We demonstrated that a quarter of the association between head size at birth and occupational prestige was mediated by elementary school performance, with the bulk of the effect being due to a direct link between birth HC and occupational attainment. To our knowledge, ours is the first study that has attempted such analysis. A previous study tested whether the association between birth weight and psychological distress at ages 45-51 was mediated by IQ at age 7, and found no evidence of mediation by early-life IQ [57]. Although the direct effect was found to be a predominant one in our study as well, we also report that a rather sizeable quarter of the total link between birth HC and adult occupational prestige was due to mediation by early school performance.

#### Limitations

Since we had no direct information on childhood cognitive ability, we instead examined the relationship between birth HC and school grades at age 10. Childhood cognitive ability and school grades are correlated ( $r\approx.5$ ) [29-31] and grades are also associated with other indicators of low cognitive ability such as being kept back in school or having a recognized learning difficulty [28]. Moreover, our factor analysis of raw school grades indicated that a single latent factor explained most of the variation in school performance, much the same way general mental ability (g) underlies intelligence test scores.

We chose the Standard International Occupational Prestige Scale over the more commonly-used International Socioeconomic Index of Occupational Status (ISEI) which ranks occupations in relation to their average education and income levels to show how occupational structure influences the ability to convert education into income. Although an effective tool of capturing formal attributes of occupations, ISEI is less suitable for this particular cohort that largely refrained from transitioning to tertiary education. Furthermore, ISEI was developed for occupations of full-time, male adults. Estimates for women were made, but with data for men working in predominantly female occupations [35].

About 30% of the eligible cohort members were excluded from the final analysis. Loss of eligible individuals from the analysis population was mainly due to missing data on school grades (55% of the total with missing data). School grades were more likely to have been untraced among children of highest socioeconomic background who were more prone to attend private schools where archival coverage was weaker. Furthermore, we excluded 687 individuals for whom occupational information could not be traced. These were almost exclusively women, whom we suspected to be housewives. In a sensitivity analysis, we classified women with missing

occupational information as employed as "housekeepers and other workers" and assigned them a prestige score associated with this paid position. Substantive results remained unchanged and we decided to exclude the group with missing occupational data to avoid misclassification of exposure We also examined differences in educational attainment and found only minor discrepancies between the excluded and the study population (incomplete elementary education: 46% vs 49%; completed elementary: 39% vs. 35%; beyond completed elementary: 15% vs. 16%, respectively). It is, therefore, unlikely that considerable bias was introduced when adjustments for missing data were made.

#### **Conclusions**

Individuals with small head circumference at birth experienced reductions in childhood school grades as well as later-life occupational prestige. This relationship was not due to confounding or effect modification by social class of origin. Further, HC at birth linked to long-run occupational prestige mainly directly, but also indirectly, by influencing school grades at age 9-10, which then affected occupational prestige. Our results add to the evidence on the importance of foetal brain growth for later life educational and social outcomes.

## **Acknowledgements**

The Uppsala Birth Cohort Multigenerational Study is supported by the Swedish Research Council (2006-7498; 2007-1010; 2013-5474; 2013-1084). In addition, individually directed grants from the Swedish Research Council supported the research (521-2007-3020 [AH, SD]; 2008-7503 [SD, KS]; 2013-5104 [AG]; 2006-1518 [IK]), as did grants from Swedish Council for Working Life and Social Research (FORTE) (2007-0767 [AH, SD]). HXW was also supported by Swedish Foundation for Health Care Sciences and Allergy Research, the Stohnes Foundation, the Konung Gustaf V:s och Drottning Victorias Frimurare Foundation, Swedish Brain Power, and the Board of Research at Karolinska Institutet.

# **References**

- 1. Holland D., Chang L., Ernst T.M., Curran M., Buchthal S.D., Alicata D., Skranes J., Johansen H., Hernandez A., Yamakawa R. 2014 Structural Growth Trajectories and Rates of Change in the First 3 Months of Infant Brain Development. *JAMA neurology* **71**(10), 1266-1274.
- 2. Chitty L.S., Altman D.G., Henderson A., Campbell S. 1994 Charts of fetal size: 2. Head measurements\*. *BJOG: An International Journal of Obstetrics & Gynaecology* **101**(1), 35-43.
- 3. Lindley A.A., Benson J.E., Grimes C., Cole III T.M., Herman A.A. 1999 The relationship in neonates between clinically measured head circumference and brain volume estimated from head CT-scans. *Early human development* **56**(1), 17-29.
- 4. Cooke R.W.I., Lucas A., Yudkin P.L.N., Pryse-Davies J. 1977 Head circumference as an index of brain weight in the fetus and newborn. *Early Human Development* **1**(2), 145-149. (doi:http://dx.doi.org/10.1016/0378-3782(77)90015-9).
- 5. Webb S.J., Monk C.S., Nelson C.A. 2001 Mechanisms of postnatal neurobiological development: implications for human development. *Developmental neuropsychology* **19**(2), 147-171. (doi:10.1207/s15326942dn1902\_2).

- 6. Gale C.R., O'Callaghan F.J., Bredow M., Martyn C.N., Parents t.A.L.S.o., Team C.S. 2006 The Influence of Head Growth in Fetal Life, Infancy, and Childhood on Intelligence at the Ages of 4 and 8 Years. *Pediatrics* **118**(4), 1486-1492. (doi:10.1542/peds.2005-2629).
- 7. Heinonen K., Räikkönen K., Pesonen A.-K., Kajantie E., Andersson S., Eriksson J.G., Niemelä A., Vartia T., Peltola J., Lano A. 2008 Prenatal and Postnatal Growth and Cognitive Abilities at 56 Months of Age: A Longitudinal Study of Infants Born at Term. *Pediatrics* **121**(5), e1325-e1333. (doi:10.1542/peds.2007-1172).
- 8. Broekman B.F., Chan Y.H., Chong Y.S., Quek S.C., Fung D., Low Y.L., Ooi Y.P., Gluckman P.D., Meaney M.J., Wong T.Y., et al. 2009 The influence of birth size on intelligence in healthy children. *Pediatrics* **123**(6), e1011-1016. (doi:10.1542/peds.2008-3344).
- 9. Moster D., Lie R.T., Markestad T. 2008 Long-term medical and social consequences of preterm birth. *New England Journal of Medicine* **359**(3), 262-273.
- 10. Black S.E., Devereux P.J., Salvanes K.G. 2007 From the Cradle to the Labor Market? The Effect of Birth Weight on Adult Outcomes. *The Quarterly Journal of Economics* **122**(1), 409-439. (doi:10.1162/qjec.122.1.409).
- 11. Richards M., Hardy R., Kuh D., Wadsworth M.E. 2001 Birth weight and cognitive function in the British 1946 birth cohort: longitudinal population based study. *Bmj* **322**(7280), 199-203.
- 12. Martyn C.N., Gale C.R., Sayer A.A., Fall C. 1996 Growth in utero and cognitive function in adult life: follow up study of people born between 1920 and 1943. *BMJ* **312**(7043), 1393-1396.
- 13. Gale C.R., Walton S., Martyn C.N. 2003 Foetal and postnatal head growth and risk of cognitive decline in old age. *Brain* **126**, 2273-2278.
- 14. Zhang Z.X., Plassman B.L., Xu Q., Zahner G.E., Wu B., Gai M.Y., Wen H.B., Chen X., Gao S., Hu D., et al. 2009 Lifespan influences on mid- to late-life cognitive function in a Chinese birth cohort. *Neurology* **73**(3), 186-194. (doi:10.1212/WNL.0b013e3181ae7c90).
- 15. Raikkonen K., Kajantie E., Pesonen A.-K., Heinonen K., Alastalo H., Leskinen J.T., Nyman K., Henriksson M., Lahti J., Lahti M. 2013 Early Life Origins Cognitive Decline: Findings in Elderly Men in the Helsinki Birth Cohort Study. *PloS one* **8**(1), e54707.
- 16. Duncan G.J., Brooks-Gunn J., Klebanov P.K. 1994 Economic deprivation and early childhood development. *Child development* **65**(2), 296-318.
- 17. Bradley R.H., Corwyn R.F. 2002 SOCIOECONOMIC STATUS AND CHILD DEVELOPMENT. *Annual Review of Psychology* **53**(1), 371-399. (doi:doi:10.1146/annurev.psych.53.100901.135233).
- 18. Deary I.J., Taylor M.D., Hart C.L., Wilson V., Smith G.D., Blane D., Starr J.M. 2005 Intergenerational social mobility and mid-life status attainment: Influences of childhood intelligence, childhood social factors, and education. *Intelligence* **33**(5), 455-472. (doi:http://dx.doi.org/10.1016/j.intell.2005.06.003).
- 19. Fischer C.S., Hout M., Jankowski M.S., Lucas S.R., Swidler A., Voss K. 1996 *Inequality by design*, Princeton University Press Princeton, NJ.
- 20. Silva A., Metha Z., O'Callaghan F.J. 2006 The Relative Effect of Size at Birth, Postnatal Growth and Social Factors on Cognitive Function in Late Childhood. *Annals of Epidemiology* **16**(6), 469-476. (doi:http://dx.doi.org/10.1016/j.annepidem.2005.06.056).
- 21. Richards M., Hardy R., Kuh D., Wadsworth M.E. 2002 Birthweight, postnatal growth and cognitive function in a national UK birth cohort. *International Journal of Epidemiology* **31**(2), 342-348.
- 22. Matte T.D., Bresnahan M., Begg M.D., Susser E. 2001 Influence of variation in birth weight within normal range and within sibships on IQ at age 7 years: cohort study. *Bmj* **323**(7308), 310-314.
- 23. Hackman D.A., Farah M.J., Meaney M.J. 2010 Socioeconomic status and the brain: mechanistic insights from human and animal research. *Nature Reviews Neuroscience* **11**(9), 651-659.

- 24. Gisselmann M., Koupil I., De Stavola B.L. 2011 The combined influence of parental education and preterm birth on school performance. *Journal of epidemiology and community health* **65**(9), 764-769. (doi:10.1136/jech.2009.105569).
- 25. Jefferis B.J., Power C., Hertzman C. 2002 Birth weight, childhood socioeconomic environment, and cognitive development in the 1958 British birth cohort study. *Bmj* **325**(7359), 305.
- 26. Koupil I. 2007 The Uppsala studies on developmental origins of health and disease. *Journal of Internal Medicine* **261**(5), 426-436.
- 27. Goodman A., Koupil I. 2012 Low fertility increases descendant socioeconomic position but reduces long-term fitness in a modern post-industrial society. *Proceedings of the Royal Society B, Published online in advance of the print journal doi:101098/rspb20121415*.
- 28. Goodman A., Koupil I. 2009 Social and biological determinants of reproductive success in Swedish males and females. *Evolution and Human Behavior* **30**(5), 329-341.
- 29. Gustafsson J.-E., Reuterberg S.-E. 2000 Metodproblem vid studier av Högskoleprovets prognosförmåga och deras lösning. [Methodological problems in the study of the Swedish scholastic apitude test and the solution]. *Pedagogisk Forskning i Sverige* **5**, 273-283.
- 30. Neisser U., Boodoo G., Bouchard T., Boykin W., Brody N., Ceci S., Halpern D., Loehlin J., Perloff R., Sternberg R., et al. 1996 Intelligence: Knowns and unknowns. *American Psychologist* **51**(2).
- 31. Rosander P., Bäckström M., Stenberg G. 2011 Personality traits and general intelligence as predictors of academic performance: A structural equation modelling approach. *Learning and Individual Differences* **21**(5), 590-596.
- 32. SOU. 1942 Betänkande med utredning och förslag angående betygssättningen [Official report and proposal for elementary school grading]. (Stockholm, SOU.
- 33. Goodman A., Gisselmann M.D., Koupil I. 2010 Birth outcomes and early-life social characteristics predict unequal educational outcomes across the life course and across generations. *Longitudinal and Life Course Studies* **1**(4), 22. (doi:10.14301/llcs.v1i4.127).
- 34. Ganzeboom H.B.G., Treiman D.J. 1996 Internationally comparable measures of occupational status for the 1988 international standard classification of occupations. *Social Science Research* **25**, 201-239.
- 35. Rose D. 2005 Socio-economic classifications: classes and scales, measurement and theories. In *First Conference of the European Survey Research Association* (Pompeu Fabra University, Barcelona.
- 36. Härkonnen J., Bihagen E. 2011 Occupational attainment and career progress in Sweden. *European Societies* **13**(3), 451-479.
- 37. Mishra G.D., Chiesa F., Goodman A., De Stavola B., Koupil I. 2013 Socio-economic position over the life course and all-cause, and circulatory diseases mortality at age 50-87 years: results from a Swedish birth cohort. *European journal of epidemiology* **28**(2), 139-147. (doi:10.1007/s10654-013-9777-z).
- 38. Imai K., Keele L., Tingley D. 2010 A general approach to causal mediation analysis. *Psychological methods* **15**(4), 309.
- 39. Imai K., Keele L., Yamamoto T. 2010 Identification, inference and sensitivity analysis for causal mediation effects. *Statistical Science*, 51-71.
- 40. Hicks R., Tingley D. 2011 Mediation: Stata package for causal mediation analysis. (
- 41. Kunugi H., Takei N., Murray R.M., Saito K., Nanko S. 1996 Small head circumference at birth in schizophrenia. *Schizophrenia research* **20**(1), 165-170.
- 42. Strenze T. 2007 Intelligence and socioeconomic success: A meta-analytic review of longitudinal research. *Intelligence* **35**(5), 401-426. (doi:http://dx.doi.org/10.1016/j.intell.2006.09.004).

- 43. Veena S.R., Krishnaveni G.V., Wills A.K., Kurpad A.V., Muthayya S., Hill J.C., Karat S.C., Nagarajaiah K.K., Fall C.H., Srinivasan K. 2010 Association of birthweight and head circumference at birth to cognitive performance in 9-to 10-year-old children in south India: Prospective birth cohort study. *Pediatric research* **67**(4), 424-429.
- 44. Toga A.W., Thompson P.M. 2005 Genetics of brain structure and intelligence. *Annual review of neuroscience* **28**, 1-23. (doi:10.1146/annurev.neuro.28.061604.135655).
- 45. Källén K. 2000 Maternal smoking during pregnancy and infant head circumference at birth. *Early Human Development* **58**(3), 197-204. (doi:http://dx.doi.org/10.1016/S0378-3782(00)00077-3).
- 46. Doberczak T.M., Thornton J.C., Bernstein J., Kandall S.R. 1987 IMpact of maternal drug dependency on birth weight and head circumference of offspring. *American Journal of Diseases of Children* **141**(11), 1163-1167. (doi:10.1001/archpedi.1987.04460110033016).
- 47. Gluckman P.D., Hanson M.A. 2004 Living with the past: evolution, development, and patterns of disease. *Science* **305**(5691), 1733-1736.
- 48. Godfrey K.M., Barker D.J. 2001 Fetal programming and adult health. *Public health nutrition* **4**(2B; SPI), 611-624.
- 49. Goland R., Jozak S., Warren W., Conwell I., Stark R., Tropper P. 1993 Elevated levels of umbilical cord plasma corticotropin-releasing hormone in growth-retarded fetuses. *Journal of Clinical Endocrinology & Metabolism* **77**(5), 1174-1179.
- 50. Schneider M.L., Moore C.F., Kraemer G.W., Roberts A.D., DeJesus O.T. 2002 The impact of prenatal stress, fetal alcohol exposure, or both on development: perspectives from a primate model. *Psychoneuroendocrinology* **27**(1-2), 285-298.
- 51. Meaney M.J., Szyf M., Seckl J.R. 2007 Epigenetic mechanisms of perinatal programming of hypothalamic-pituitary-adrenal function and health. *Trends in molecular medicine* **13**(7), 269-277. (doi:10.1016/j.molmed.2007.05.003).
- 52. Seckl J.R., Holmes M.C. 2007 Mechanisms of disease: glucocorticoids, their placental metabolism and fetal 'programming' of adult pathophysiology. *Nature clinical practice Endocrinology & metabolism* **3**(6), 479-488. (doi:10.1038/ncpendmet0515).
- 53. Winick M., Noble A. 1966 Cellular Response in Rats during Malnutrition at Various Ages. *The Journal of Nutrition* **89**(3), 300-306.
- 54. Foster H.W., Wu L., Bracken M.B., Semenya K., Thomas J., Thomas J. 2000 Intergenerational effects of high socioeconomic status on low birthweight and preterm birth in African Americans. *Journal of the National Medical Association* **92**(5), 213.
- 55. Mulder E., Robles de Medina P., Huizink A., Van den Bergh B., Buitelaar J., Visser G. 2002 Prenatal maternal stress: effects on pregnancy and the (unborn) child. *Early human development* **70**(1), 3-14.
- 56. Berkowitz G.S., Wetmur J.G., Birman-Deych E., Obel J., Lapinski R.H., Godbold J.H., Holzman I.R., Wolff M.S. 2004 In utero pesticide exposure, maternal paraoxonase activity, and head circumference. *Environ Health Perspect* **112**(3), 388-391.
- 57. Wiles N.J., Peters T.J., Leon D.A., Lewis G. 2005 Birth weight and psychological distress at age 45-51 years Results from the Aberdeen Children of the 1950s cohort study. *The British Journal of Psychiatry* **187**(1), 21-28.

# **Supplementary material**

Table A1: Head circumference predicting school grades and lifetime occupational prestige. Complete models; full adjustments

full adjustments		
	Linear regression Fully-adjusted	Linear regression Fully-adjusted
VARIABLES	Mean grades in 3 year	Adult occ. prestige
		_
Head circumference < -1 STD per gestational age	-0.0971***	-1.551***
	(-0.1570.0371)	(-2.4840.618)
Head circumference > -1 STD per gestational age	0.0308	-0.499
	(-0.0254 - 0.0871)	(-1.362 - 0.363)
Advantage social class/birth	0.156***	2.271***
D' 4 1015	(0.118 - 0.194)	(1.676 - 2.866)
Birth year 1915	0.133**	-0.561
Dirth waar 1016	(0.0126 - 0.254)	(-2.363 - 1.241)
Birth year 1916	0.115* (-0.0130 - 0.242)	-0.455 (-2.189 - 1.278)
Birth year 1917	0.0684	-0.695
Bitti yeti 1717	(-0.0462 - 0.183)	(-2.457 - 1.066)
Birth year 1918	-0.0227	-0.491
21111 year 1910	(-0.131 - 0.0855)	(-2.084 - 1.102)
Birth year 1919	-0.0464	-0.591
•	(-0.159 - 0.0659)	(-2.300 - 1.119)
Birth year 1920	-0.0152	-0.875
·	(-0.114 - 0.0833)	(-2.462 - 0.712)
Birth year 1921	-0.0481	0.710
	(-0.147 - 0.0509)	(-0.832 - 2.253)
Birth year 1923	0.0455	1.213
	(-0.0490 - 0.140)	(-0.380 - 2.807)
Birth year 1924	0.0291	0.986
D'wl 1025	(-0.0653 - 0.123)	(-0.518 - 2.489)
Birth year 1925	0.0818*	0.0610
Birth year 1926	(-0.0106 - 0.174) 0.0477	(-1.418 - 1.540) 0.789
Birtir year 1920	(-0.0433 - 0.139)	(-0.680 - 2.259)
Birth year 1927	0.0280	0.956
21th Jun 1727	(-0.0608 - 0.117)	(-0.548 - 2.460)
Birth year 1928	0.135***	0.339
•	(0.0435 - 0.227)	(-1.120 - 1.799)
Birth year 1929	0.0686	0.870
	(-0.0229 - 0.160)	(-0.571 - 2.311)
Female	0.271***	-5.181***
	(0.234 - 0.308)	(-5.7564.607)
First-born	0.169***	2.425***
7 1/0011	(0.125 - 0.212)	(1.725 - 3.124)
Fourth/fifth-born	-0.0919***	-2.372***
Circle ham/array	(-0.1510.0332) -0.169***	(-3.2771.467) -4.935***
Sixth-born/over		-4.935*** (-5.9993.871)
Mother age/birth 15-16	(-0.2430.0953) 0.0274	(-3.9993.871) -0.844
would age/ulful 13-10	(-0.0664 - 0.121)	-0.844 (-2.129 - 0.440)
Mother age/birth 25-29	0.116***	2.285***
moder ago on a 20 27	(0.0675 - 0.165)	(1.517 - 3.053)
Mother age/birth 30-34	0.164***	2.937***
	-	

	(0.107 - 0.220)	(2.043 - 3.830)
Mother age/birth 35-39	0.145***	3.690***
	(0.0760 - 0.215)	(2.607 - 4.774)
Mother age/birth 40-above	0.177***	3.449***
	(0.0848 - 0.270)	(2.000 - 4.898)
B-weight < -1 STD per gest. age	-0.0594**	-0.523
	(-0.1170.00170)	(-1.412 - 0.366)
B-weight > 1 STD per gest. age	-0.0181	0.459
	(-0.0702 - 0.0340)	(-0.345 - 1.263)
Constant	-0.592***	42.77***
	(-0.6900.495)	(41.22 - 44.31)
Observations	6,024	6,024
R-squared	0.069	0.098

Robust ci in parentheses;

Table A2: Head circumference (HC) at birth, school grades, adult occupational prestige, stratified by social class of origin (advantaged vs. disadvantaged), linear regression

	School marks at 9-10		Adult occupational prestige	
	Adv. origin	Disadv. origin	Adv. origin	Disadv. origin
Small HC vs. rest	-0.120**	-0.0847**	-2.306***	-1.101*
	(-0.215, -0.026)	(-0.162, -0.007)	(-3.885, -0.726)	(-2.257, 0.056)
R2	0.07	0.06	0.09	0.09
N	2,557	3,467	2,557	3,467

\*\*\* p<0.01, \*\* p<0.05, \* p<0.1; Robust confidence intervals in parentheses; Adjusted for sex, birth year, birth order, maternal age at birth, birth weight (gestational age-standardized); Advantaged origin: children born to high/mediate no-manuals, entrepreneurs/farmers, and skilled manuals; Disadvantaged origin: children of lower non-manuals, unskilled manuals in production, unskilled manuals in service, and housedaughters

<sup>\*\*\*</sup> p<0.01, \*\* p<0.05, \* p<0.1

Table A3: Effects of combining social origin and head circumference (HC) at birth on school grades and adult

occupational prestige

occupational prestige		
	Linear regression	Linear regression
	Combination model	Combination model
VARIABLES	Grades in 3 year	Occ. prestige score
Advantaged origin & non-small HC	0	0
	(ref)	(ref)
Advantaged origin & small HC	-0.101**	-1.945**
	(-0.1920.0110)	(-3.4500.441)
Disadvantaged social origin & non-small HC	-0.157***	-2.338***
	(-0.1970.116)	(-2.9691.708)
Disadvantaged social origin & small HC	-0.253***	-3.615***
	(-0.3310.175)	(-4.7872.443)
R2	0.07	0.1
N	6,024	6,024

\*\*\* p<0.01, \*\* p<0.05, \* p<0.1; Adjusted for sex, birth year, birth order, maternal age at birth, birth weight (gestational age-standardized); Restricted to term singleton births, alive and in Sweden on 1/1/1981; Advantaged origin: children born to high/mediate no-manuals, entrepreneurs/farmers, and skilled manuals; Disadvantaged origin: lower non-manuals, unskilled manuals in production, unskilled manuals in service, & housedaughters Wald test H0: disadvant. origin & small HC = disadvant. origin & non-small HC: F = 6.35; p<0.05 (grades model) Wald test H0: disadvant. origin & small HC = disadvant. origin & non-small HC: F = 5.11; p<0.05 (occ. prestige model)

Wald test H0: disadvant. origin & small HC = advant. origin & small HC: F = 7.50; p < 0.05 (grades model) Wald test H0: disadvant. origin & small HC = advant. origin & small HC: F = 3.85; p = 0.05 (occ. prestige model) Wald test H0: disadvant. origin & non-small HC = advant. origin & small HC: F = 1.42; p = 0.23 (grades model) Wald test H0: disadvant. origin & non-small HC = advant. origin & small HC: F = 0.26; p = 0.61 (occ. prestige model)