ELSEVIER

Contents lists available at ScienceDirect

Vaccine

journal homepage: www.elsevier.com/locate/vaccine



Comparing the cost-effectiveness of two- and three-dose schedules of human papillomavirus vaccination: A transmission-dynamic modelling study



Jean-François Laprise^a, Mélanie Drolet^{a,b}, Marie-Claude Boily^c, Mark Jit^{d,e}, Chantal Sauvageau^a, Eduardo L. Franco^f, Philippe Lemieux-Mellouki^{a,b}, Talía Malagón^{a,b}, Marc Brisson^{a,b,c,*}

- ^a Centre de recherche du CHU de Québec, Québec, Canada
- ^b Département de médecine sociale et préventive, Université Laval, Québec, Canada
- ^c Department of Infectious Disease Epidemiology, Imperial College, London, United Kingdom
- ^d Modelling and Economics Unit, Public Health England, United Kingdom
- e Department of Infectious Disease Epidemiology, London School of Hygiene and Tropical Medicine, London, United Kingdom
- ^f Division of Cancer Epidemiology, McGill University, Montreal, Canada

ARTICLE INFO

Article history: Received 22 April 2014 Received in revised form 15 July 2014 Accepted 30 July 2014 Available online 12 August 2014

Keywords:
Cost-effectiveness
Transmission-dynamic modelling
Human papillomavirus (HPV)
Immunisation
Vaccine schedules
Programme optimisation
Cervical cancer
Anogenital warts

ABSTRACT

Background: Recent evidence suggests that two doses of HPV vaccines may be as protective as three doses in the short-term. We estimated the incremental cost-effectiveness of two- and three-dose schedules of girls-only and girls & boys HPV vaccination programmes in Canada.

Methods: We used HPV-ADVISE, an individual-based transmission-dynamic model of multi-type HPV infection and diseases (anogenital warts, and cancers of the cervix, vulva, vagina, anus, penis and oropharynx). We conducted the analysis from the health payer perspective, with a 70-year time horizon and 3% discount rate, and performed extensive sensitivity analyses, including duration of vaccine protection and vaccine cost.

Findings: Assuming 80% coverage and a vaccine cost per dose of \$85, two-dose girls-only vaccination (vs. no vaccination) produced cost/quality-adjusted life-year (QALY)-gained varying between \$7900–24,300. The incremental cost-effectiveness ratio of giving the third dose to girls (vs. two doses) was below \$40,000/QALY-gained when: (i) three doses provide longer protection than two doses and (ii) two-dose protection was shorter than 30 years. Vaccinating boys (with two or three doses) was not cost-effective (vs. girls-only vaccination) under most scenarios investigated.

Interpretation: Two-dose HPV vaccination is likely to be cost-effective if its duration of protection is at least 10 years. A third dose of HPV vaccine is unlikely to be cost-effective if two-dose duration of protection is longer than 30 years. Finally, two-dose girls & boys HPV vaccination is unlikely to be cost-effective unless the cost per dose for boys is substantially lower than the cost for girls.

© 2014 The Authors. Published by Elsevier Ltd. This is an open access article under the CC BY-NC-ND license (http://creativecommons.org/licenses/by-nc-nd/3.0/).

1. Introduction

The majority of high income countries have introduced three-dose routine human papillomavirus (HPV) vaccination programmes [1]. Although most countries are vaccinating

girls/women, only the US, Australia and one Canadian province (Prince Edward Island) have included boys in their routine HPV vaccination programmes. The most commonly used HPV vaccine in high income countries (including Canada, the UK, the US and Australia) is the quadrivalent [1], which protects against HPV-16/18 (responsible for more than 70% of cervical cancers [2] and associated with other anogenital [3,4] and head and neck cancers [5]) and HPV-6/11 (associated with more than 85% of anogenital warts [6]). Although vaccinating girls against HPV is expected to dramatically reduce the burden of HPV-associated diseases [7,8] and to be highly cost-effective [9–11], it nevertheless imposes an important financial strain on immunisation budgets. In Canada, HPV vaccine

^{*} Corresponding author at: Centre de recherche du CHU de Québec, Axe Santé des populations et pratiques optimales en santé Québec, 1050 Chemin Sainte-Foy, Québec, Canada G1S 4L8. Tel.: +1 418 682 7386; fax: +1 418 682 7949.

E-mail addresses: marc.brisson@uresp.ulaval.ca, mbrisson@uresp.ulaval.ca (M. Brisson).

represents 40% of the total cost to fully immunise a girl from infancy to adolescence (Dr. Bruno Turmel, Quebec Ministry of Health and Social Services, Personal communication) [12]. Decision-makers may thus be interested in the possibility of reducing doses of HPV vaccine to invest the funds on improving coverage to underserved populations, male HPV vaccination or other immunisation programmes.

Recent evidence suggests that two doses of HPV vaccine may be as protective as three doses in the short-term. A nested nonrandomised analysis within a phase III randomised clinical trial in Costa Rica suggested that two doses of HPV vaccine has similar high efficacy against vaccine-type persistent infections as three doses, four years after vaccination [13]. More recently, a phase III randomised trial examined the immunogenicity of two doses in girls 9-13 years compared to three doses in girls 9-13 years and three doses among young women 16-26 years. Results from the study showed that antibody responses for the vaccine-types among girls (9–13 years) who received two doses were noninferior to those among young women (16-26 years) who received three doses, over a period of three years after the last vaccine dose [14]. However, antibody responses to HPV-18 at two years and HPV-6 at three years were significantly lower for girls (9-13 years) who received two doses vs. girls (9-13 years) who received three doses. Because noninferiority did not persist over time for all vaccine types when directly comparing the two groups of girls aged 9-13 years, the authors of the clinical trial, and those from the accompanying editorial [15], concluded that more data on duration of protection is required before reduced-dose schedules are recommended or implemented. However, such information will not be available for several years. Furthermore, data on duration of protection is not typically available when new vaccines are introduced (e.g., duration of three-dose HPV vaccine protection is still unknown).

Mathematical models are particularly well-suited and increasingly used to provide timely evidence to inform immunisation policy-decisions when empirical data is scarce or incomplete [16], as they provide a formal framework to synthesise information from various sources (e.g., clinical trials, epidemiological studies) to make predictions about the population-level effectiveness and cost-effectiveness for different what-if scenarios (e.g., vaccinating girls-only or girls and boys, different durations of vaccine protection). To our knowledge, no model has examined the cost-effectiveness of two-dose HPV vaccination or the optimal combination of number of HPV vaccine doses and vaccination strategy (e.g., girls-only vs. girls and boys). The objectives of this study were to: (i) estimate the incremental cost-effectiveness of twoand three-dose schedules of girls-only and girls & boys HPV vaccination programmes, and (ii) identify the duration of two- and three-dose HPV vaccine protection necessary for a third dose to be cost-effective.

2. Methods

2.1. Study design & economic analysis

HPV-ADVISE, an individual-based transmission-dynamic model of multi-type HPV infection and disease, was used for model predictions [8,17,18]. Cost–utility analysis (cost/QALY-gained) was chosen as the analytic technique and the analysis was performed using the healthcare payer perspective. Costs were inflated to 2010 Canadian dollars using the Canadian Consumer Price Index for Health. Costs and outcomes were discounted at 3%/year. A 70-year time-horizon was chosen for our reference-case (average life-expectancy of the first cohort of vaccinated girls). Sensitivity analysis on the discount rate and time-horizon was conducted as per good-modelling practice [19]. As suggested by WHO

guidelines [20,21], the Canadian per capita GDP was used as the cost-effectiveness threshold. Hence, vaccination strategies below \$40,000/OALY-gained were considered cost-effective.

2.2. Strategies investigated

The incremental costs, benefits, and cost-effectiveness ratios of the following HPV vaccination strategies were examined:

- (1) Two-dose girls-only vs. no vaccination
- (2) Three-dose girls-only vs. two-dose girls-only vaccination
- (3) Two-dose girls & boys vs. two-dose girls-only vaccination
- (4) Three-dose girls & boys vs. three-dose girls-only or two-dose girls & boys vaccination

In our base-case scenario, routine vaccination is given at 9 years of age. Of note, all vaccination scenarios include a five-year three-dose catch-up campaign for 14-year-old girls. Vaccination coverage was 80%, similar to coverage in UK (79–91%) [22] and Australia (64–80%) [23]. Vaccination coverage, ages at vaccination, vaccination schedules and the catch-up campaign are based on the current girls-only HPV vaccination programme in Quebec, Canada [24]. However, vaccination coverage and the three-dose schedule were varied in sensitivity analysis. HPV vaccination was introduced five years ago in Canada (in 2008) and in many developed countries. Hence, all changes in vaccination strategies are modelled to occur during the 6th year of the programme. See Supplementary Fig. 1 for a detailed description of the vaccination strategies examined in our base-case scenario.

2.3. Model structure

The model structure of HPV-ADVISE is described in great detail elsewhere [8,17,18]. Briefly, individuals in the model are attributed four different risk factors for HPV infection and/or disease: gender, sexual orientation, sexual activity level and screening level. Eighteen HPV-types are modelled individually (including HPV-16/18/6/11/31/33/45/52/58). The diseases modelled are anogenital warts and cancers of the cervix, vulva, vagina, anus, penis, and oropharynx. Cytology was used for cervical cancer screening, which reflects current practice in Canada. Screening rates are a function of a woman's screening behaviour level, previous screening test results, and age. Finally, direct medical costs and Quality-Adjusted Life-Year (QALY) weights were attributed to outcomes (e.g., diagnosed lesions, cancer) over time.

2.4. Parameter values

Sexual behaviour, natural history and cervical screening parameters were identified by fitting the model to 782 sexual behaviour, HPV epidemiology and screening data target points, taken from the literature, population-based datasets, and original studies [25-37] (see Van de Velde et al. [8] and www.marc-brisson.net/HPVadviseCEA.pdf). Vaccine-type and cross-protective efficacy estimates were based on a recent metaanalysis [38] (see Supplementary Table 1), and assumed to be equal for two- and three-dose schedules based on the shortterm results of the noninferiority trial [13]. Type-specific efficacy and cross-protection were assumed to be equal for cervical and non-cervical sites. The duration of vaccine-type efficacy and crossprotection remains uncertain for two and three doses. Currently, clinical data show no evidence of waning for three-dose vaccinetype efficacy after 9.5 years [39] and potential limited duration of cross-protective efficacy [38]. Given such uncertainty, we varied the average duration of vaccine-type efficacy for three doses between 20 years and lifelong, and for two doses between 10 years and lifelong. It is important to note that duration of protection is calculated from the time of the first dose. Furthermore, in scenarios with limited vaccine duration, each vaccinated individual is given a specific duration of protection sampled from a normal distribution (μ = varied; σ = 5 years) [17], as not all individuals will lose protection at the same time after vaccination. In the base-case scenarios, cross-protection was assumed to last 10 years. A scenario was also examined where two-dose schedules do not provide cross-protection. The HPV vaccine cost per dose including administration was \$85. QALY-weights and unit costs were taken from the literature [25,26,40–48] (see Supplementary Table 2).

2.5. Sensitivity & uncertainty analyses

In univariate sensitivity analysis, vaccine efficacy (for cervical and non-cervical sites), duration of protection, percent of anogenital warts due to HPV-6/11, proportion of the male population that are men-who-have-sex-with-men (MSM), relative risk of disease in MSM vs. heterosexual men, costs and QALY-weights were varied between their minimum and maximum values found in the literature (Supplementary Tables 1 and 2). Finally, favourable scenarios for vaccination of boys were examined in multivariate sensitivity analysis. Variability of model predictions due to natural history parameters is presented as the median, and first and third quartiles of simulation results, referred to as the interquartile ranges (IQR).

3. Results

3.1. Population-level impact and costs

Table 1 shows the potential population-level effectiveness of two- and three-dose schedules assuming different durations of protection (see Supplementary Fig. 2 for post-vaccination dynamics). Under our base-case (coverage = 80%, vaccine-type efficacy = 95%) and assuming two-dose vaccine duration of protection is 10 years, two-dose girls-only vaccination is predicted to prevent a cumulative 13% of HPV-related cancer cases (12% anogenital warts consultations) over 70 years. Over the same time-horizon, giving a third dose in a girls-only vaccination programme prevents between 13 and 15% extra HPV-related cancer cases, if the duration of protection from three doses is between 25 years and lifelong. The equivalent expanded reductions in anogenital warts consultations are between 54 and 60%. Switching to a two-dose girls & boys strategy would prevent an extra 3% HPV-related cancer cases and 9% anogenital warts consultations compared to a two-dose girls-only vaccination policy. However, when assuming the duration of protection of two doses is 20 or 30 years, the incremental benefits of giving a third dose to girls-only or switching to a two-dose girls & boys strategy are predicted to be relatively small (e.g., between 2 and 6% extra HPV-related cancer cases prevented; Table 1). Of note, the additional benefits provided by a third dose to girls-only are mostly among females whilst the majority of benefits of switching to a two-dose girls & boys strategy are among MSM.

Fig. 1 shows the discounted QALYs-gained and cost offsets for girls-only and girls & boys vaccination programmes using two- and three-dose schedules. The incremental QALYs-saved and cost offsets by giving a third dose to girls-only are relatively small when assuming that two-dose protection is 20 years or more, but would increase the overall cost of the programme by almost 30%. Unless two and three doses provide equal duration of protection, switching to a two-dose girls & boys vaccination strategy is predicted to provide similar or lower incremental discounted QALYs-gained and cost-offsets than adding a third dose to girls-only. However, because it requires providing twice the additional number of vaccine doses, giving two doses to boys would be more than twice the

cost of adding a third dose to girls (incremental cost of a *third dose girls* = \$109 million vs. *two-dose boys* = \$256 million over 70 years of vaccination in a population of 10 million, results not shown).

3.2. Cost-effectiveness

Compared to *no vaccination*, all *two-* and *three-dose girls-only* and *girls & boys* HPV vaccination strategies investigated produce cost-effectiveness ratios below the \$40,000/QALY-gained cost-effectiveness threshold (Fig. 2, and see Supplementary Table 3 for detailed results).

In the base-case, *two-dose girls-only* vaccination (vs. *no vaccination*) consistently produces the lowest incremental cost-effectiveness ratio with cost/QALY-gained varying between \$7900 [IQR: 7000;9700] and \$10,400 [IQR: 8800;13,400] (Fig. 2b-f). The only exception is when two-dose duration of protection is assumed to be 10 years (Fig. 2a). In the sensitivity analysis, *two-dose girls-only* vaccination cost-effectiveness ratios remained below \$40,000/QALY-gained (Fig. 3a). The maximum cost per dose for *two-dose girls-only* vaccination to remain cost-effective (vs. *no vaccination*) is predicted to be \$128, \$218 and \$252 assuming two-dose vaccine protection lasts 10, 20 and 30 years, respectively (see Supplementary Fig. 4 and Table 4).

The incremental cost-effectiveness ratio of giving the *third dose* of vaccine to girls (i.e., of *three-dose girls-only* vs. *two-dose girls-only*) is estimated to be below \$40,000/QALY-gained if: (i) three doses provide longer protection than two doses (i.e., more than 5 years), and ii) two-dose protection is less than 30 years (Figs. 2c, d and 3b).

Under most scenarios, *two-dose girls & boys* vaccination (vs. *two-dose girls-only*) provides fewer or similar QALYs-gained and is more expensive than *three-dose girls-only* vaccination (i.e., is dominated; Figs. 2a, c-f and 3b). The only exceptions are: (i) if the third dose provides little or no additional protection to two doses, (ii) when extreme scenarios for burden of HPV-disease among MSM are assumed (e.g., 7% males are MSM, the relative risk of disease among MSM vs. male heterosexuals is 17, and girls-only vaccination is assumed to have no effect on HPV-related disease incidence in MSM) or (iii) when vaccine cost for boys is 10–40% of the cost for girls (Fig. 3b, Supplementary Fig. 3).

Finally, the incremental cost-effectiveness ratio of *three-dose* girls & boys vaccination (vs. three-dose girls-only) is greater than \$100,000/QALY-gained under all base-case scenarios and most scenarios investigated in sensitivity analysis (Figs. 2 and 3c). In the sensitivity analysis, three-dose girls & boys vaccination is estimated to be less than \$40,000/QALY-gained if the cost per dose for girls and boys is substantially reduced (Supplementary Fig. 4c).

4. Discussion

Our modelling analysis suggests that two-dose girls-only vaccination (compared to no vaccination) is likely to be cost-effective if vaccine protection is longer than 10 years. Furthermore, two-dose girls & boys is likely to provide similar or less QALYs-gained and to be more expensive than three-dose girls-only strategy, unless the third dose gives no added value or the price for boys is substantially less than the price for girls. Hence, the key question is: how long does two-dose protection have to be in order for the third dose to be cost-ineffective among girls? Our results suggest this threshold duration of protection for two doses is about 30 years. Hence, if two doses protect for more than 30 years, then the third dose will have to be priced substantially below \$85 to be costeffective. Finally, three-dose girls & boys HPV vaccination is unlikely to be cost-effective compared to three-dose girls-only vaccination, as shown by most modelling studies, unless the cost of the vaccine is substantially reduced [49–54].

Table 1Health outcomes saved over 70 years after the start of HPV vaccination under base-case assumptions^a (undiscounted; population = 10 million).

Strategy Duration (vaccine types)	2-Dose duration = 10 years					2-Dose duration = 20 years					2-Dose duration = 30 years			
	Cumulative reduction (%) 2-dose Girls only 10 years ^d	Additional cumulative reduction ^b (additional % cumulative reduction) ^c				Cumulative reduction (%)	Additional cumulative reduction ^b (additional % cumulative reduction) ^c				Cumulative reduction (%)	Additional cumulative reduction ^b (additional % cumulative reduction) ^c		
		3-dose Girls only 25 years ^d	3-dose Girls only 35 years ^d	3-dose Girls only Life ^e	2-dose Girls & boys 10 years ^d	2-dose Girls only 20 years ^d	3-dose Girls only 25 years ^d	3-dose Girls only 35 years ^d	3-dose Girls only Life ^e	2-dose Girls & boys 20 years ^d	2-dose Girls only 30 years ^d	3-dose Girls only 35 years ^d	3-dose Girls only Life ^e	2-dose Girls & boys 30 years ^d
consultations	(11.6)	(53.9)	(57.0)	(60.0)	(8.6)	(57.5)	(8.7)	(13.7)	(13.9)	(13.0)	(71.4)	(0.1)	(0.1)	(5.1)
Diagnosed	47,140	89,502	121,485	163,260	13,076	111,443	30,360	52,677	85,107	10,751	144,149	17,704	50,134	12,096
CIN2/3	(15.4)	(25.9)	(32.8)	(42.0)	(3.8)	(32.6)	(8.2)	(14.9)	(23.2)	(2.8)	(42.0)	(5.1)	(13.3)	(3.6)
Cancers ^f														
Cervix	4606	4116	4617	5195	832	7266	1155	1696	2251	558	8261	596	1175	421
	(16.4)	(18.2)	(20.1)	(22.5)	(2.9)	(29.3)	(4.8)	(6.1)	(8.6)	(2.0)	(34.5)	(2.2)	(4.5)	(1.6)
Anus	448	787	880	919	370	1444	193	281	328	443	1633	87	137	445
	(10.2)	(9.2)	(10.3)	(10.8)	(4.4)	(17.0)	(2.3)	(3.3)	(3.9)	(5.2)	(19.3)	(1.0)	(1.6)	(5.2)
Oropharynx	847	1504	1657	1711	577	2736	334	485	541	568	3080	150	209	516
	(11.2)	(10.3)	(11.3)	(11.7)	(3.9)	(18.6)	(2.3)	(3.3)	(3.7)	(3.9)	(21.0)	(1.0)	(1.4)	(3.5)
Vulva, vagina	457	655	684	717	121	1392	162	193	229	106	1528	58	95	92
and penile	(9.6)	(7.1)	(7.5)	(7.7)	(1.4)	(15.0)	(1.7)	(2.1)	(2.5)	(1.1)	(16.5)	(0.6)	(1.4)	(1.0)
All cancers ^g	7961	7191	7890	8576	1954	12,807	1879	2747	3387	1667	14,556	899	1597	1509
	(13.1)	(12.9)	(14.4)	(15.3)	(3.3)	(22.3)	(3.2)	(4.3)	(5.6)	(2.8)	(25.4)	(1.5)	(2.7)	(2.6)

AGW: anogenital warts; CIN2/3: cervical intraepithelial neoplasia of grade 2 or 3.

^a Base-case: vaccination coverage = 80%, vaccine-type efficacy = 95%, cross-protective efficacy = see Supplementary Table 1.

^b Cumulative reduction: median reduction in the cumulative incidence vs. 2-dose girls-only strategy over 70 years (each parameter set was run 50 times).

^c Median of percentage differences compared to 2-dose girls-only. *Note*: We estimate the median of the differences for each simulation not the difference of medians.

^d Duration of cross-protection = 10 years.

^e Duration of cross-protection = lifelong.

f HPV positive cancers only.

g All cancers: median of totals. Note: We estimate the median of the sums of additional cancer cases prevented for each simulation not the sum of medians.

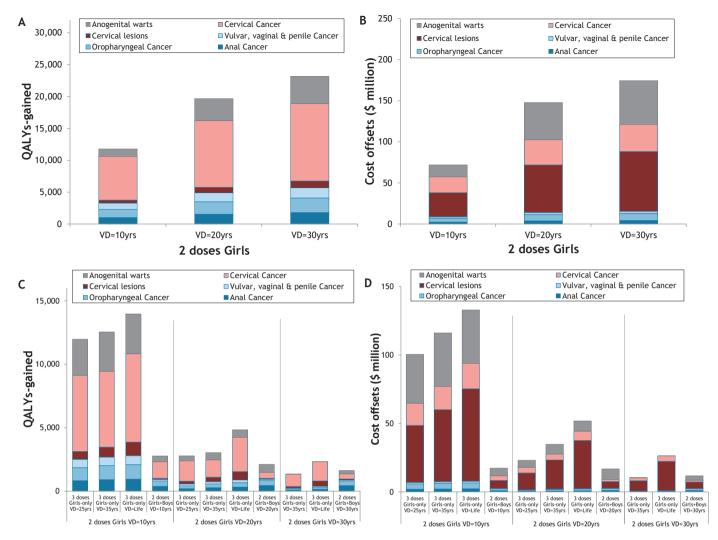


Fig. 1. Discounted QALYs-gained and cost offsets over 70 years after the start of HPV vaccination (population = 10 million). (a) QALYs-gained and (b) cost offsets for 2-dose girls-only vaccination protecting for 10 years, 20 years and 30 years; (c) incremental QALYs-gained and (d) cost offsets of giving the 3rd dose or adding 2-dose boys vaccination to girls programme. Base-case: vaccination coverage = 80%, vaccine-type efficacy = 95%, cross-protective efficacy = see Supplementary Table 1. Duration of cross-protection is assumed to be lifelong when vaccine-type duration of protection is lifelong, otherwise duration of cross-protection is assumed to be 10 years. VD: vaccine duration, QALY: quality-adjusted life-years.

Our results suggest that a two-dose schedule that provides protection for more than 30 years would likely prevent the majority of preventable vaccine-type HPV infections and diseases, which entails that the added value of the third dose would be limited. This is because, at 30 years duration of protection, two-dose vaccination would confer protection during a significant proportion of the peak years of sexual activity and HPV infection (18–35 years). Our results also indicate that $two-dose\ girls\ \mathcal{E}\ boys\ vaccination$ is likely dominated by a $three-dose\ girls-only\ strategy\ because\ adding\ two\ doses\ among\ boys\ costs\ twice\ as\ much\ as\ adding\ a\ third\ dose\ among\ girls\ However\ because\ these\ two\ strategies\ result\ in\ comparable\ QALYs-gained\ the\ price\ for\ boys\ would\ need\ to\ be\ reduced\ by\ more\ than\ half\ (60%-90%\ depending\ on\ duration\ of\ protection\ and\ assuming\ cost\ for\ girls\ <math display="inline">\geq$ \$30) to\ make\ a\ $two-dose\ girls\ \mathcal{E}\ boys\ strategy\ cost-effective\ vs.\ three-dose\ girls-only\ .$

Two key issues must be considered when using these results for decision-making. First, the policy decisions regarding alternative HPV vaccine schedules will depend on the evaluation of risks and uncertainties related to the duration of protection of two and three doses. Policy-makers could decide that evidence is sufficient for the implementation of *two-dose girls-only* vaccination based on the following observations: (i) three doses in young women 16–26 years

of age has shown sustained efficacy for almost 10 years [39], (ii) two doses in girls aged 9-13 years have shown noninferior immunogenicity compared to three doses in young women aged 16-26 years [14] and (iii) our results indicate that two-dose girls-only vaccination is cost-effective if the vaccine protects for longer than 10 years. On the other hand, the duration of vaccine protection with two doses remains uncertain. Should this duration be less than 20 years, a third dose extending the duration of protection (\geq 5 years) would likely produce substantial additional benefits. Second, for equity reasons, policy-makers' or society's willingness to pay for an additional QALY-gained may be higher for two-dose girls & boys vaccination than a third dose among girls-only. The potential additional benefits of the third dose occur among women and heterosexual men, who would also benefit from a two-dose girls-only strategy. However, adding boys to an HPV vaccination programme would extend benefits to MSM, who do not benefit from the herd effects of girls-only vaccination [55] and have a disproportionately high burden of HPV-related disease [56,57]. Hence, policy-makers may deem a two-dose girls & boys strategy worthwhile even though it is likely to be less cost-effective than a three-dose girls-only strategy.

To our knowledge, no study has examined the cost-effectiveness of different HPV vaccination schedules. However, a previous

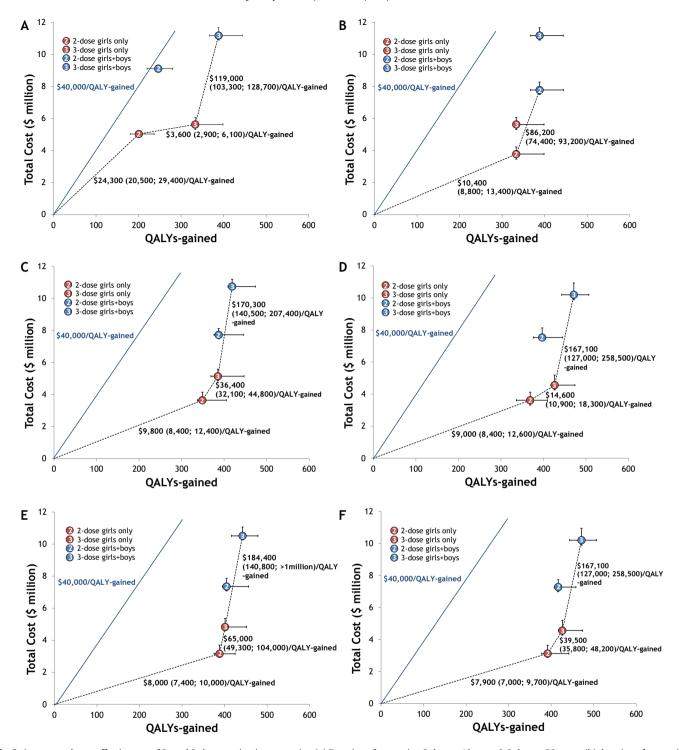


Fig. 2. Incremental cost-effectiveness of 2- and 3-dose vaccination strategies. (a) Duration of protection 2 doses = 10 years & 3 doses = 20 years, (b) duration of protection 2 doses = 20 years & 3 doses = 20 years & 3

comparative modelling analysis, using our model and one from England [58], examined the potential population-level impact of two- and three-dose girls-only HPV vaccination. The conclusions of both models were similar when examining 40–80% vaccination coverage: the predicted added population-level effectiveness of a

third dose at preventing cervical cancer is minimal if the duration of protection of two doses is at least 20–30 years.

The results from the comparative analysis and the robustness of our conclusions to vaccine costs/dose and vaccination coverage (between 50–80%; see Fig. 3 and Supplementary Table 3),

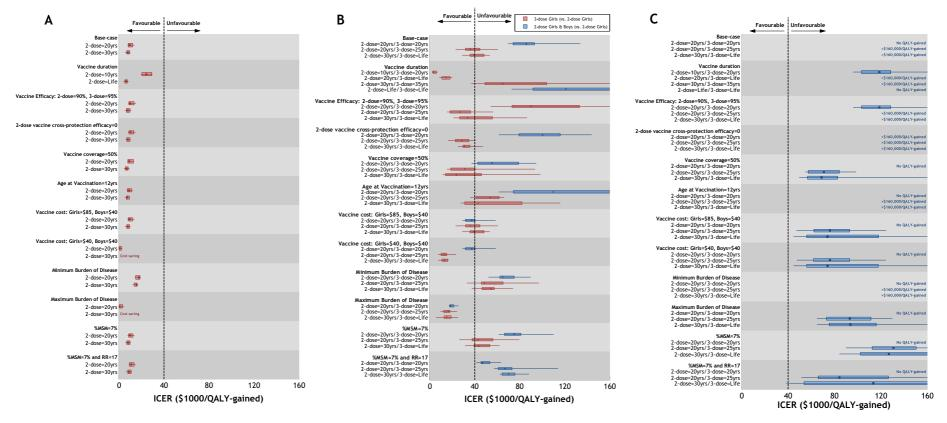


Fig. 3. Sensitivity analysis. Cost-effectiveness of (a) 2-dose girls-only vaccination strategy, (b) 3-dose girls-only and 2-dose girls & boys vaccination strategies vs. 2-dose girls-only (only the most cost-effective strategy is shown), and (c) 3-dose girls & boys vaccination strategy vs. the most cost-effective strategy between 3-dose girls only and 2-dose girls & boys vaccination is the strategy shown in c). Base-case: coverage = 80%, vaccine-type efficacy = 95%, cross-protective efficacy = see Supplementary Table 1. Sensitivity analyses: in the sensitivity analyses, only the parameters indicated in the description were varied, holding other values at the base-case level. Max (Min) burden of disease: all costs and QALYs-lost parameters, and % HPV-6/11 in AGW are given their maximum (minimum) values from the literature (Supplementary Table 2). Definitions. QALY: quality-adjusted life-years; coverage: vaccination coverage; AGW: anogenital warts; MSM: men-who-have-sex-with-men; RR: relative risk of disease in MSM vs. heterosexual males; ICER: incremental cost-effectiveness ratio. Each parameter set was run 50 times. Solid dots represent the median, boxes the 1st and 3rd quartiles of model simulations, and the "error-bars" the 10th and 90th percentiles of model simulations.

suggests that the main cost-effectiveness conclusions of this paper are likely to be generalisable to other high income countries with HPV epidemiology, health care costs and cervical screening similar to England and Canada. However, our results should not be extrapolated to resource-poor settings due to differences in sexual behaviour and HPV epidemiology.

A limitation of our analysis is the validity of data on the proportion of MSM in the population and the burden of disease within this population. However, even when the proportion of MSM was assumed to be high (7% vs. 3% in the base-case), vaccinating boys with two doses remained dominated by *three-dose girls-only* vaccination. A second limitation of the analysis is that our model assumes no herd-protection from girls-only vaccination to MSM. Herd-protection to MSM is only included in scenarios with male vaccination, potentially overestimating the impact of including boys in vaccination programmes. However, no herd-immunity has been observed in MSM following the introduction of girls-only HPV vaccination [59].

As recommended by good modelling practice, we conducted internal, between-model and external/predictive validation [60]. First, HPV-ADVISE was calibrated to highly-stratified Canadian data on sexual behaviour, natural history and cervical cancer screening (internal validation), and model predictions were performed using multiple good fitting parameter sets. Secondly, as discussed above, our two-dose effectiveness predictions are consistent with those from a model used to inform HPV immunisation decisions in England (between-model validation) [58]. Finally, our model qualitatively reproduces short-term post-vaccination data showing important and rapid declines in anogenital warts and herd effects in young heterosexual men from vaccinating girls-only with high coverage, such as those reported for Australia (external/predictive validation) [55,59,61] (see Supplementary Fig. 4).

Our cost-effectiveness analysis provides new evidence to help decision-makers weigh the potential risks and benefits of reducing HPV vaccination schedules from three to two doses for different assumptions about duration of protection. Independently of the schedule implemented, careful long-term surveillance is essential as duration of protection remains the key uncertainty in the effectiveness of HPV vaccination programmes.

Acknowledgements

We are indebted to Compute Canada for providing us with the power necessary to run the simulations. We would also like to acknowledge Dr. Van de Velde (NVDV) who programmed most components of HPV-ADVISE and helped design the model. Finally, we thank Drs. Vladimir Gilca, Marie-Hélène Mayrand and Patricia Goggin for comments on the analysis. Contributors: MB designed the study, co-drafted the article, had full access to all of the data in the study, and takes responsibility for the integrity of the data and the accuracy of the data analysis. JFL, MD, MJ, MCB, TM, PLM, EF and CS commented on the study design and model structure. IFL and MD co-drafted the paper. MB, MCB and NVDV designed HPV-ADVISE. MB and JFL programmed the economic components of the model. EF provided the data necessary for the analysis. JFL and MB performed the analysis. All authors contributed to the interpretation of results, critically revised the manuscript for important intellectual content and approved the final version submitted for publication. Conflict of interest statement: MB and CS have consulted and received reimbursement for travel expenses from Merck Frosst and GlaxoSmithKline. EF has served as occasional consultant or advisory board member for Merck and GlaxoSmithKline JFL, MD, MJ, MCB, TM, and PLM have no conflicts of interest to declare. Funding: This work was supported by the Canada Research Chairs programme (support for MB), a team grant from the Canadian

Institutes of Health Research (grant no. CRN-83320) and the Québec Ministry of Health and Social Services. The funders had no role in design and conduct of the study; collection, management, analysis, and interpretation of the data; and preparation, review, or approval of the manuscript.

Appendix A. Supplementary data

Supplementary data associated with this article can be found, in the online version, at http://dx.doi.org/10.1016/j.vaccine.2014.07.099.

References

- Markowitz LE, Tsu V, Deeks SL, Cubie H, Wang SA, Vicari AS, et al. Human papillomavirus vaccine introduction – the first five years. Vaccine 2012;30(Suppl. 5):F139–48.
- [2] Munoz N, Bosch FX, de Sanjose S, Herrero R, Castellsague X, Shah KV, et al. Epidemiologic classification of human papillomavirus types associated with cervical cancer. N Engl | Med 2003;348(6):518–27.
- [3] De Vuyst H, Clifford GM, Nascimento MC, Madeleine MM, Franceschi S. Prevalence and type distribution of human papillomavirus in carcinoma and intraepithelial neoplasia of the vulva, vagina and anus: a meta-analysis. Int J Cancer 2009;124(7):1626–36.
- [4] Backes DM, Kurman RJ, Pimenta JM, Smith JS. Systematic review of human papillomavirus prevalence in invasive penile cancer. Cancer Causes Control 2009;20(4):449–57.
- [5] Kreimer AR, Clifford GM, Boyle P, Franceschi S. Human papillomavirus types in head and neck squamous cell carcinomas worldwide: a systematic review. Cancer Epidemiol Biomark Prev 2005;14(2):467–75.
- [6] Garland SM, Steben M, Sings HL, James M, Lu S, Railkar R, et al. Natural history of genital warts: analysis of the placebo arm of 2 randomized phase III trials of a quadrivalent human papillomavirus (types 6, 11, 16, and 18) vaccine. J Infect Dis 2009;199(6):805–14.
- [7] Garland SM, Hernandez-Avila M, Wheeler CM, Perez G, Harper DM, Leodolter S, et al. Quadrivalent vaccine against human papillomavirus to prevent anogenital diseases. N Engl J Med 2007;356(19):1928–43.
- [8] Van de Velde N, Boily MC, Drolet M, Franco EL, Mayrand MH, Kliewer EV, et al. Population-level impact of the bivalent, quadrivalent, and nonavalent human papillomavirus vaccines: a model-based analysis. J Natl Cancer Inst 2012;104(22):1712–23.
- [9] Brisson M, Van de Velde N, Boily MC. Economic evaluation of human papillomavirus vaccination in developed countries. Public Health Genomics 2009;12(5-6):343-51.
- [10] Kim JJ, Brisson M, Edmunds WJ, Goldie SJ. Modeling cervical cancer prevention in developed countries. Vaccine 2008;26(Suppl. 10):K76–86.
- 11] Canfell K, Chesson H, Kulasingam SL, Berkhof J, Diaz M, Kim JJ. Modeling preventative strategies against human papillomavirus-related disease in developed countries. Vaccine 2012;30(Suppl. 5):F157–67.
- [12] BC Center for Disease Control. Immunization in British Colombia; 2008. Available from: http://www.bccdc.ca/NR/rdonlyres/4F2E7994-8A4A-4F2E-9E3E-FFFB7BAD0B1E/0/2008AnnualReportFINALcolour28OCT2010.pdf [accessed June 2013].
- [13] Kreimer AR, Rodriguez AC, Hildesheim A, Herrero R, Porras C, Schiffman M, et al. Proof-of-principle evaluation of the efficacy of fewer than three doses of a bivalent HPV16/18 vaccine. J Natl Cancer Inst 2011;103(19):1444–51.
- [14] Dobson SR, McNeil S, Dionne M, Dawar M, Ogilvie G, Krajden M, et al. Immunogenicity of 2 doses of HPV vaccine in younger adolescents vs 3 doses in young women: a randomized clinical trial. JAMA 2013;309(17):1793–802.
- [15] Kahn JA, Bernstein DI. HPV vaccination: too soon for 2 doses? JAMA 2013;309(17):1832-4.
- [16] Jit M, Brisson M. Modelling the epidemiology of infectious diseases for decision analysis: a primer. Pharmacoeconomics 2011;29(5):371–86.
- [17] Van de Velde N, Brisson M, Boily MC. Understanding differences in predictions of HPV vaccine effectiveness: a comparative model-based analysis. Vaccine 2010;28(33):5473–84.
- [18] Brisson M, Van de Velde N, Drolet M, Boily MC, Franco EL, Mayrand MH, et al. HPV-advise: technical appendix. J Natl Cancer Inst 2012, http://www.marc-brisson.net/HPVadvise.pdf
- [19] Pitman R, Fisman D, Zaric GS, Postma M, Kretzschmar M, Edmunds J, et al. Dynamic transmission modeling: a report of the ISPOR-SMDM Modeling Good Research Practices Task Force Working Group-5. Med Decis Mak 2012;32(5):712–21.
- [20] WHO. Investing in health for economic development. Report of the Commission on Macroeconomics and Health, Geneva, Switzerland; 2001.
- [21] WHO. WHO-CHOICE. World Health Organization statistical information system: choosing interventions that are cost effective; 2006.
- [22] Department of Health UK, Public Health England. HPV vaccination programme: HPV annual survey 2011–2012; 2012. Available from:

- https://www.gov.uk/government/uploads/system/uploads/attachment_data/file/244479/HPV_AnnualVaccineUptake2011-2012.pdf [accessed 30.10.13].
- [23] Department of Health Australian Government. Immunise Australia Program: human papillomavirus (HPV); 2013. Available from: http://www.health.gov. au/internet/immunise/publishing.nsf/Content/immunise-hpv [accessed 30 10 13]
- [24] Ministère de la Santé et des Services Sociaux du Québec (MSSS). Vigie Interventions: Couverture vaccinale en milieu scolaire. Flash Vigie: Bull qué vigie d'interv mal infect 2010;5(3):1–2.
- [25] Drolet M, Brisson M, Maunsell E, Franco EL, Coutlée F, Ferenczy A, et al. The psychosocial impact of an abnormal cervical smear result. Psychooncology 2012;21(10):1071–81.
- [26] Drolet M, Brisson M, Maunsell E, Franco EL, Coutlée F, Ferenczy A, et al. The impact of anogenital warts on health-related quality of life: a 6-month prospective study. Sex Transm Dis 2011;38(10):949–56.
- [27] Statistics Canada Canadian Community Health Survey (CCHS Cycle 3.1); 2005. Available from: www.statcan.gc.ca [accessed January 2011].
- [28] Demers A, Kliewer EV, Musto G, Butler J, Elliot L, Shearer B, et al. Epidemiology of cervical abnormalities and utilization of related health care resources. Winnipeg: Cancer Care Manitoba; 2009.
- [29] Ades S, Koushik A, Duarte-Franco E, Mansour N, Arseneau J, Provencher D, et al. Selected class I and class II HLA alleles and haplotypes and risk of high-grade cervical intraepithelial neoplasia. Int J Cancer 2008;122(12):2820-6.
- [30] Richardson H, Kelsall G, Tellier P, Voyer H, Abrahamowicz M, Ferenczy A, et al. The natural history of type-specific human papillomavirus infections in female university students. Cancer Epidemiol Biomark Prev 2003;12(6): 485–90
- [31] Mayrand MH, Duarte-Franco E, Coutlee F, Rodrigues I, Walter SD, Ratnam S, et al. Randomized controlled trial of human papillomavirus testing versus Pap cytology in the primary screening for cervical cancer precursors: design, methods and preliminary accrual results of the Canadian cervical cancer screening trial (CCCaST). Int J Cancer 2006;119(3):615–23.
- [32] Coutlee F, Ratnam S, Ramanakumar AV, Insinga RR, Bentley J, Escott N, et al. Distribution of human papillomavirus genotypes in cervical intraepithelial neoplasia and invasive cervical cancer in Canada. J Med Virol 2011;83(6): 1034-41.
- [33] Li N, Franceschi S, Howell-Jones R, Snijders PJ, Clifford GM. Human papillomavirus type distribution in 30,848 invasive cervical cancers worldwide: variation by geographical region, histological type and year of publication. Int I Cancer 2011;128(4):927-35.
- [34] Liu S, Semenciw R, Probert A, Mao Y. Cervical cancer in Canada: changing patterns in incidence and mortality. Int J Gynecol Cancer 2001;11(1):24–31.
- [35] Public Health Agency of Canada. Cancer surveillance on-line. Available from: http://dsol-smed.phac-aspc.gc.ca/dsol-smed/cancer/index-eng.php [accessed January 2011].
- [36] BC Cancer Agency. Cervical cancer screening program. 2009 annual report, Vancouver, BC; 2009. Available from: http://www.bccancer.bc.ca [accessed January 2011].
- [37] Kliewer EV, Demers AA, Elliott L, Lotocki R, Butler JR, Brisson M. Twentyyear trends in the incidence and prevalence of diagnosed anogenital warts in Canada. Sex Transm Dis 2009:36(6):380–6.
- [38] Malagon T, Drolet M, Boily MC, Franco EL, Jit M, Brisson J, et al. Cross-protective efficacy of two human papillomavirus vaccines: a systematic review and meta-analysis. Lancet Infect Dis 2012;12(10):781–9.
- [39] Naud P. Sustained immunogenicity and efficacy of the HPV-16/18 vaccine in women aged 15–25 years: follow-up to 9.4 years. In: Abstract presented at the 27th International Papillomavirus Conference and Clinical Workshop. 2011. p. 17–21.
- [40] Gold MR, Franks P, McCoy KI, Fryback DG. Toward consistency in cost–utility analyses: using national measures to create condition-specific values. Med Care 1998;36(6):778–92.

- [41] Institute of Medicine of the National Academies. Vaccines for the 21st century: a tool for decision making; 1999. Available from: http://www.iom.edu/Reports/ 1999/Vaccines-for-the-21st-Century-A-Tool-for-Decisionmaking.aspx
- [42] Rogers SN, Miller RD, Ali K, Minhas AB, Williams HF, Lowe D. Patients' perceived health status following primary surgery for oral and oropharyngeal cancer. Int J Oral Maxillofac Surg 2006;35(10):913–9.
- [43] Brisson M, Van de Velde N, De Wals P, Boily MC. The potential costeffectiveness of prophylactic human papillomavirus vaccines in Canada. Vaccine 2007;25(29):5399–408.
- [44] Anonychuk AM, Bauch CT, Merid MF, Van Kriekinge G, Demarteau N. A cost-utility analysis of cervical cancer vaccination in preadolescent Canadian females. BMC Public Health 2009;9:401.
- [45] Vijayaraghavan A, Efrusy MB, Mayrand MH, Santas CC, Goggin P. Costeffectiveness of high-risk human papillomavirus testing for cervical cancer screening in Quebec: Canada. Can J Public Health 2010;101(3):220–5.
- [46] Kulasingam SL, Rajan R, St Pierre Y, Atwood CV, Myers ER, Franco EL. Human papillomavirus testing with Pap triage for cervical cancer prevention in Canada: a cost-effectiveness analysis. BMC Med 2009;7:69.
- [47] Marra F, Ogilvie G, Colley L, Kliewer E, Marra CA. Epidemiology and costs associated with genital warts in Canada. Sex Transm Infect 2009;85(2):111–5.
- [48] Benedet JL, Bertrand MA, Matisic JM, Garner D. Costs of colposcopy services and their impact on the incidence and mortality rate of cervical cancer in Canada. J Low Genit Tract Dis 2005;9(3):160–6.
- [49] Chesson HW, Ekwueme DÚ, Saraiya M, Dunne EF, Markowitz LE. The cost-effectiveness of male HPV vaccination in the United States. Vaccine 2011;29(46):8443–50.
- [50] Elbasha EH, Dasbach EJ. Impact of vaccinating boys and men against HPV in the United States. Vaccine 2010;28(42):6858–67.
- [51] Jit M, Choi YH, Edmunds WJ. Economic evaluation of human papillomavirus vaccination in the United Kingdom. BMJ 2008;337:a769.
- [52] Olsen J, Jepsen MR. Human papillomavirus transmission and cost-effectiveness of introducing quadrivalent HPV vaccination in Denmark. Int J Technol Assess Health Care 2010;26(2):183–91.
- [53] Taira AV, Neukermans CP, Sanders GD. Evaluating human papillomavirus vaccination programs. Emerg Infect Dis 2004;10(11):1915–23.
- [54] Comité sur l'immunisation du Québec (CIQ) et Comité scientifique ad hoc VPH. La Vaccination contre les VPH au Québec: Mise à jour des connaissances et propositions du comité d'experts. Direction des risques biologiques et de la santé au travail. Institut national de santé publique Québec (INSPO); 2012.
- [55] Ali H, Donovan B, Wand H, Read TR, Regan DG, Grulich AE, et al. Genital warts in young Australians five years into national human papillomavirus vaccination programme: national surveillance data. BMJ 2013;346:f2032.
- [56] Palefsky JM. Human papillomavirus-related disease in men: not just a women's issue. J Adolesc Health 2010;46(4 Suppl.):S12-9.
- [57] Parkin DM, Bray F. Chapter 2: The burden of HPV-related cancers. Vaccine 2006;24(Suppl. 3):S3.11–25.
- [58] Jit M, Choi YH, Laprise JF, Drolet M, Boily MC, Brisson M. Two-dose strategies for human papillomavirus vaccination: how well do they need to protect? Vaccine 2014;32(26):3237–42.
- [59] Read TR, Hocking JS, Chen MY, Donovan B, Bradshaw CS, Fairley CK. The near disappearance of genital warts in young women 4 years after commencing a national human papillomavirus (HPV) vaccination programme. Sex Transm Infect 2011;87(7):544-7.
- [60] Weinstein MC, O'Brien B, Hornberger J, Jackson J, Johannesson M, McCabe C, et al. Principles of good practice for decision analytic modeling in health-care evaluation: report of the ISPOR Task Force on Good Research Practices modeling studies. Value Health 2003;6(1):9–17.
- [61] Donovan B, Franklin N, Guy R, Grulich AE, Regan DG, Ali H, et al. Quadrivalent human papillomavirus vaccination and trends in genital warts in Australia: analysis of national sentinel surveillance data. Lancet Infect Dis 2011;11(1):39–44.